
# **OYO STATE OF NIGERIA** OFFICE OF THE PERMANENT SECRETARY/ACCOUNTANT-GENERAL

Your Ref. No..... All communication should be addressed to the Hon. Commissioner quoting

Our Ref:....



## REPORT OF THE ACCOUNTANT- GENERAL ON THE GPFS FOR THE YEAR ENDED **31ST DECEMBER, 2021**

## **INTRODUCTION:**

I am honoured to present the Report on the Accounts of the Oyo State Government, Nigeria, for the Year Ended 31st December, 2021 with the Notes thereon.

In line with the adoption of the International Public Sector Accounting Standards (IPSAS) in Nigeria, a Standardized Chart of Account (COA) alongside a set of General Purpose Financial Statements (GPFS) have been designed and introduced by FAAC for adoption by all tiers of Government in Nigeria. The COA and the GPFS is hereby adopted by Oyo State Government to comply with FAAC directive to harmonize Public Sector Accounts Reporting in Nigeria. In order to ensure an effective and efficient utilization of the COA and GPFS, the Accounting Policies have been developed as a set of guidelines to direct the Processes and Procedures relating to Financial Reporting in Oyo State.

### PRINCIPAL ACTIVITIES

The main activities of the Office of the Accountant General includes the receipts, custody, disbursement of all Government funds, record keeping, preparation and publication of Financial Statements.

#### STATEMENT OF ACCOUNTING POLICIES 2.

The Summary of the Significant Accounting Policies adopted by the Oyo State Government in the Preparation of the Accounts for the Year 2021 is as follows:

### **IPSAS Cash Basis of Accounting**

The Financial Statements have been prepared using IPSAS Cash Basis of Accounting. The IPSAS Cash Basis of Accounting recognizes transactions and events only when Cash (including Cash Equivalents) is received or paid by the MDAs. GPFS prepared under the IPSAS Cash Basis provide readers with information about the sources of Cash raised during the period, the purposes for which Cash was used and the Cash balances at the reporting date. The measurement focus in the GPFS balances are Cash and changes during the period.

Notes to the GPFS provide additional information about liabilities, including payables and borrowings, and non-cash assets that include receivables, investments etc.

This Accounting Policy addresses the following fundamental accounting issues:

- 1. Definition of Accounting Terminologies
- 2. Recognition of Accounting Items
- 3. Measurement of Accounting Items
- 4. Treatment of Accounting items

The Accounting Policy is subject to periodic reviews and updates as shall be deemed necessary by the Accountant-General of Oyo State.

# A Accounting Terminologies / Definitions

I. Accounting Policies: These are the specific principles, bases, conventions, rules and practices adopted by the Oyo State Government in preparing and presenting its Financial Statements. The objective is to provide information about the financial position, performance and Cash flows that is useful to a wide range of users.

II. Cash: Cash comprises cash in hand, demand deposits in financial institutions and cash equivalents.

III. **Cash Equivalents:** These are short-term, highly liquid investments that are readily convertible to known amounts of cash and which are subject to an insignificant risk of changes in value.

IV. **Cash Basis:** This means a basis of accounting that recognizes transactions and other events only when cash is received or paid.

V. **Cash Flows:** These are inflows and outflows of cash. Cash flows exclude movements between items that constitute cash as these components are part of the cash management of the government rather than increases or decreases in the cash position controlled by government.

VI. Cash Receipts: These are cash inflows.

VII. Cash Payments: These are cash outflows.

VIII. **Cash Controlled by Oyo State Government**: Cash is deemed to be controlled by Oyo State Government when the government can freely use the available cash for the achievement of its objectives or enjoy benefit from the cash, and can also exclude or regulate the access of others to that benefit. Cash collected by, or appropriated or granted to the government which the government can freely use to fund its operating objectives, such as acquiring of capital assets or repaying its debt is controlled by the Government.

IX.

Notes to the GPFS: shall include narrative descriptions or more detailed schedules or analyses of amounts shown on the face of the GPFS, as well as additional information

### General Purpose Financial Statements (GPFS) B.

B. General Fulpose a statement of Cash Receipts and Payments and other statements that disclose additional information about the Cash Receipts, Payments and Balances controlled by Oyo State Government and Accounting Policies and Notes to the Financial Statements. In Oyo State, the GPFS Accounting Policy include the following:

- Statement 1- Cash Flow Statements: Statement of Cash Receipts and Payments which: I.
  - recognizes all Cash Receipts, Cash Payments and Cash Balances controlled by the State
  - separately identifies payments made by third parties on behalf of the State government.
- Statement 2- Statement of Assets and Liabilities: Statement of Financial Position (also known as II.
- Statement 3- Statement of Consolidated Revenue Fund: Statement of Recurrent Financial III. Performance (also known as Profit & Loss Account);
- Statement 4- Statement of Capital Development Fund: Statement of Capital Financial IV. Performance (also known as Capital Expenditure); V.

Notes to the Accounts: Additional disclosures to explain the GPFS; and

Accounting Policies and Explanatory Notes.

### Fundamental Accounting Concepts C.

The following fundamental accounting concepts are taken as the basis of preparation of all accounts and reporting in Oyo State:

- Cash Basis of Accounting;
- Understandability;
- Materiality,
- Relevance:
- Going Concern Concept;
- Consistency Concept
- Prudence

Completeness, etc.

#### D. **Accounting Period**

The accounting year (2021) is from 1st January to 31st December. Each accounting year is divided into 12 calendar months (periods) and shall be set up as such in the accounting system.

#### E. **Reporting Currency**

The General Purpose GPFS are prepared in Nigerian Naira.

### MDA for Consolidation F.

The Consolidation of the GPFS are based on the Cash transactions of all Ministries, Department and Agencies (MDAs) of Oyo State Government except Government Business Enterprises (GBEs).

#### **Comparative Information** G.

The General Purpose GPFS shall disclose all numerical information relating to previous period (at least one year).

#### **Budget Figures** H.

These are figures from the approved annual budget and supplementary budget as approved in accordance with the Appropriation Law of Oyo State.

#### I. Receipts

These are Cash inflows within the Financial Year. They comprise of receipts from Statutory Allocations (FAAC monthly disbursement), Taxes, External Assistance (from Bilateral and Multilateral Agencies), Other Aid and Grants, Other Borrowings, Capital Receipts (Sale of Government Assets, etc), Receipts from Trading activities and Other Cash Receipts. These items shall be disclosed at the face of the Statement of Cash Receipts and Payment for the year in accordance with the standardized GPFS. Notes shall be provided as per standardized Notes to GPFS.

#### J. **External Assistance**

Receipts from Loans are funds received from external sources to be paid back at an agreed period of time. They are categorized either as Bilateral or Multilateral.

External Loans receipts shall be disclosed separately under Statement of Cash Receipts and Payment for the year.

#### Other Borrowings / Grants & Aid Received K.

These shall be categorized as either Short or Long Term Loans. Short-Term Loans are those repayable within one calendar year (12 months), while Long-Term Loans and Debts shall fall due beyond one calendar year (above 12 months). Loans shall be disclosed separately and Grants shall also be separately disclosed under Statement of Cash Receipts and Payment for the year.

#### L. **Interest Received**

Interest actually received during the financial year shall be treated as a receipt under item 'Other Receipts'.

#### M. \_\_\_\_ Government Business Activities

Cash Receipts from Trading Activities shall be received net (after deducting direct expenses) Cash Receipts from Tracing Activities shall be received her (after deducting direct expenses) unless otherwise provided for by law or policy in force. Total receipts from all trading activities shall unless the Statement of Cash Receipts and Payments under 'Trading Activities' items shall unless otherwise provided for by faw of policy in force, rotal receipts from all trading activities shall be disclosed in the Statement of Cash Receipts and Payments under 'Trading Activities' item. Where where the statement of Cash Receipts and Payments shall be charged under a corresponding to the statement of the statement o be disclosed in the Statement of Cash recorpts that reprints under Trading Activities' item. Where gross revenue is received, corresponding payments shall be charged under a corresponding payment statement of Receipts and Payments gross revenue is received, corresponding payments of the original of energed under a correspondence item head 'Government Business Activities' in the Statement of Receipts and Payments.

#### N. Payments

These are Recurrent and Capital Cash Outflows made during the financial year and shall be categorized either by Function and/or by Sector in the Statement of Cash Receipts and Payments.

### 0. Loans Granted:

Payments to other Government and Agencies in form of Loans during the year shall be shown separately in the Statement of Receipts and Payments. Amount disclosed shall be actual amount paid

### **P**. Loan Repayments

Cash receipts from loans granted to other agencies and government shall be classified under loan repayments in the Statement of Receipts and Payments. Amount disclosed shall be actual amount

### Q. Interest on Loans:

Actual Interest on loans and other bank commissions charged on Bank Accounts during the year shall be treated as payments and disclosed under interest payment in the Statement of Cash Receipts

### R. Foreign Currency Transactions:

These are stated at the Naira value as at 31st December, 2020. The Financial Statements of Government entities are measured using the currency of primary economic environment and are presented in Nigeria naira (NGN) rate of exchange at the date of the transaction. Foreign currency balances as at the year ended are valued at the exchange rate prevailing at that date.

#### S. Prepayments

Prepaid expenses are amounts paid in advance of receipt of goods or services and are charged directly to the respective expenditure item.

#### T. Investments:

Cash Payments made for investment purposes such as purchase of Government Stock, Treasury Bills and Certificates of Deposit, are Capital Costs and are disclosed as purchase of Financial Instruments or may be given an appropriate name as the case may be. They are seperately disclosed in the GPFS (Statement of Receipts and Payments) under capital payments.

## U. Cash Balances

This includes Cash in Hand, at Bank and Cash Equivalents at the end of the financial year.

## V. Advances

All Cash Advances shall be retired before the end of the financial year. However, should circumstances occur (including an Emergency) where either an advance is given out close to the financial year end or an advance already given could not be accounted for, such an advance (or balance outstanding) shall be treated as cash equivalent since there shall be no proof that such funds have been utilized.

# 3. THE BUDGET – Titled "Budget On Continued Consolidation"

The 2021 Fiscal Year had approved **Revenue Budget** of Two Hundred and Sixty-Eight Billion, Six Hundred and Seventy Million, Nine Hundred and Sixty-Four Thousand, Eight Hundred and Sixty Naira Only (#268,670,964,860.00). However, Oyo State Government reviewed upward the Year 2021 budget to provide high quality infrastructure to Three Hundred and Eighteen Billion, Six Hundred and Seventy Million, Nine Hundred and Sixty-Four Thousand, Eight Hundred and Sixty Naira Only (318,670,964,860.00). Detailed analysis can be found in (i) and (ii) below:

## (i) **BUDGETED RECURRENT RECEIPTS**

One Hundred and Eighty-Three Billion, One Hundred and Thirteen Million, Five Hundred and Eighty-Two Thousand, Two Hundred and Thirteen Naira, Forty-Six Kobo Only (#183,113,582,213.46) was **Recurrent Receipt.** The components of the amount were as follow: -

(i)	Internally Generated Revenue	#103,113,582,213.46
(ii)	Federal Statutory Allocation	#55,000,000,000.00
(iii)	Value Added Tax	<u>#25,000,000,000.00</u>
()	Sub-Total-	#183,113,582,213.46

### (ii) **BUDGETED CAPITAL RECEIPTS**

The total of One Hundred and Thirty-Five Billion, Five Hundred and Fifty-Seven Million, Three Hundred and Eighty-Two Thousand, Six Hundred and Forty-Six Naira, Fifty-four Kobo Only 135,557,382,646.54) was Capital Receipts for the Year 2021. The details were as follow:

(i) Loans

- (ii) External Loans
- (iii) Aid & Grants
  - Sub-Total

TOTAL

**#94,761,372,636.54** #36,296,010,010.00 <u>#4,500,000,000.00</u> **#135,557,382,646.54** 

#318,670,964,860.00

As expected, on the other Side was the Reviewed Expenditure Budget totaling Three Hundred As expected, on the other Side was the Recht Million, Nine Hundred and Sixty-Four Thousand and Eighteen Billion, Six Hundred and Seventy Million, Nine Hundred and Sixty-Four Thousand, and Eighteen Billion, Six Hundred and Seventy Reasonable Finance and Sixty-Four Thousand, Eight Hundred and Sixty Naira Only (#318,670,964,860.00) broken down into (iii) and (iv) below:

### **BUDGETED RECURRENT EXPENDITURE** (iii)

In year 2021, Reviewed Budgeted Recurrent Expenditure was One Hundred and Forty-Three Billion, Two Hundred and Two million, Six Hundred and Eighty-One Thousand, Five Hundred and Sixty-Four Naira, Thirty-Seven Kobo Only (#143,202,681,564.37), below is the breakdown of this

- (i) Personnel Costs
- (ii) Overhead Costs

#65,666,820,844.37

#30,690,860,720.00

#46,845,000,000.00

#143,202,681,564.37

(iii) CRFC

### BUDGETED CAPITAL EXPENDITURE (iv)

Reviewed Budgeted Capital Expenditure was One Hundred and Seventy-Five Billion, Four Hundred and Sixty-Eight Million, Two Hundred and Eighty-Three Thousand, Two Hundred and Ninety-Five Naira, Sixty-Three Kobo Only (#175,468,283,295.63).

## BUDGETED CAPITAL EXPENDITURE

### #175,468,283,295.63

TOTAL

### #318,670,964,860.00

#### 4. YEAR 2021 BUDGET PERFORMANCE REVIEW **RECURRENT RECEIPTS** (i)

One Hundred and Eighty-Three Billion, One Hundred and Thirteen Million, Five Hundred and Eighty-Two Thousand, Two Hundred and Thirteen Naira, Forty-Six Kobo Only (#183,113,582,213.46) was budgeted compared with Actual Receipt of Two hundred and Eleven Billion, One Hundred and Eighty-Two Million, Nine Hundred and Sixteen Thousand, Three Hundred and Fifty-Seven Naira, Seventy-One Kobo Only (#211,182,916,357.71), this translated to budget performance of 115.33%.

#### (ii) **CAPITAL RECEIPTS**

The sum Budgeted as Capital Receipts was One Hundred and Thirty-Five Billion, Five Hundred and Fifty-Seven Million, Three Hundred and Eighty-Two Thousand, Six Hundred and Forty-Six Naira, Fifty-Four Kobo Only (#135,557,382,646.54) while Actual Capital Receipt for Year 2021 was Four Billion, One Hundred and Sixty-Eight Million, One Hundred and Fifty-Six Thousand, Eight

Hundred and Eighty-Five Naira, Forty-Six Kobo Only (#4,168,156,885.46). This represented just

#### (iii) **RECURRENT EXPENDITURE**

The amount Budgeted as Recurrent Expenditure was One Hundred and Forty-Three Billion, Two Hundred and Two Million, Six Hundred and Eighty-One Thousand, Five Hundred and Sixty-Four Naira, Thirty-Seven kobo only #143,202,681,564.37 and when compared with Actual Expenditure of One hundred and Nineteen Billion, One Hundred and Eighty-One Million, Four Hundred and Thirty-One Thousand, One Hundred and Ninety-Nine Naira, Sixty-Eight Kobo Only (#119,181,431,199.68), this indicates that 83.23% Budget performance was achieved.

### CAPITAL EXPENDITURE (iv)

The approved Budgeted Capital Expenditure was One Hundred and Seventy-Five Billion, Four Hundred and Sixty-Eight Million, Two Hundred and Eighty-Three Thousand, Two Hundred and Ninety-Five Naira, Sixty-Three Kobo Only 175,468,283,295.63). Actual Capital expended was Sixty Billion, Three Hundred and Sixty-Seven Million, Four Hundred and Ten Thousand, Two Hundred and Seventy-Six Naira, Seven Kobo Only (#60,367,410,276.07), this represented 34.40% Budget

#### 5. APPRECIATION

I want to thank Almighty God for His mercy towards achieving this, Glory be to His Holy name. My heart is filled with overflowing gratitude to His Excellency, Engr. Seyi Makinde, the Executive Governor, Oyo State for his unwavering support for the Office of the Accountant-General.

I wish to also appreciate the staff of the Final Accounts Department, Office of the Accountant-General, Oyo State, and members of Financial Statements Reviewed Committee for their time, commitment and dedication to duties during the preparation of this Account.

Ministries, Departments and Agencies and other critical stakeholders have supported us immensely, I thank them all, and wish them success in their future endeavors, Amen.

#### 6. CONCLUSION

The financial analysis contained in this report shows clearly Government's continued efforts at capturing the aspirations of the good people of Oyo State as the "Budget is of Continued Consolidation". Therefore, this Financial Statements reflects the TRUE Financial Position of Oyo State Government as at 31st December, 2021.

ftmzell

Bello Kolawole Ghaffar (FCA, FCIT), Accountant-General, Oyo State, Nigeria.

## OYO STATE OF NIGERIA OFFICE OF THE PERMANENT SECRETARY/ACCOUNTANT-GENERAL

Your Ref. No..... All communication should be addressed to the Hon. Commissioner quoting

Our Ref:.....

Date 8 June, 2022

### **RESPONSIBILITY FOR FINANCIAL STATEMENTS**

These Financial Statements and the Notes thereon have been prepared by the Accountant-General, Oyo State in accordance with the provisions of the Finance (Control and Management) Act Cap 144 LFN. The Financial Statements comply with the generally accepted accounting practice.


In order to fulfill Accounting and Reporting responsibilities, the Accountant-General is responsible for establishing and maintaining an adequate system of Internal Controls designed to provide reasonable assurance that the transactions recorded were within statutory authority and properly captured the use of all public financial resources of the Oyo State Government. Responsibility for the integrity and objectives of the Financial Statement reflect the financial position of Government as at 31st December, 2021 and its operations for the year ended on that date.


The Financial Statements are prepared in accordance with International Public Sector Accounting Standard (IPSAS) cash basis.

The Accountant-General accepts the responsibility for the Integrity and Objectivity of General Purpose Financial Statements (GPFS) and their compliance with relevant provisions of applicable law.

Bello Kolawole Ghaffar (FCA, FCIT), Accountant-General, Oyo State, Nigeria.

OFFICE OF THE PERMANENT SECRETARY/ACCOUNTANT-GENERAL OYO STATE SECRETARIAT, AGODI, IBADAN. PRIVATE MAIL BAG NO. 5039, IBADAN







Email: oyoaudit@yahoo.com Website: www.oyostate.gov.ng

Your Ref. No:..... Further communications should be Addressed to the Auditor-General quoting

Our Ref. No.....

16th June, 20.22


### AUDITOR - GENERAL'S CERTIFICATE On the Accounts of Oyo State Government, Nigeria for the year ended 31<sup>st</sup> December, 2021

The Financial Statements of Government of Oyo State of Nigeria for the year ended 31<sup>st</sup> December, 2021 have been examined in accordance with the provisions of Section (125) of Constitution of the Federal Republic of Nigeria 1999 as amended; Section 27 (1) (a) of the Oyo State Audit Commission Law 2021 and other general accepted auditing standards.

The audit includes examination of evidence supporting the accounts and disclosure in the Financial Statement. It also includes assessing the Accounting Policies used and significant estimates made by Government as well as evaluating the overall Financial Statements Presentation.

The Public Administration Law of Oyo State of Nigeria (2000) and Section 125 of the Constitution of the Federal Republic of Nigeria 1999 places a responsibility on the Accountant-General of the State to prepare and ensure that the Financial Statements fairly reflect the Financial performance and the position of the State

In my opinion, the Financial Statements which was prepared using the cash Government. basis of Accounting under the International Public Sector Accounting Standard fairly reflect the Financial Position and State of Affairs of the Oyo State Government of Nigeria as at 31<sup>st</sup> December, 2021.



## List of Abbreviations / Acronyms

Abbreviation/Term	Description
CBN	Central Bank of Nigeria
COA	Chart of Account
FAAC	Federation Accounts Allocation Committee
FGN	Federal Government of Nigeria
FRC	Financial Reporting Council
FRA	Fiscal Responsibility Act

GAAP	Generally Accepted Accounting Principles
GPFS	General Purpose Financial Statement
IPSAS	International Public Sector Accounting Standards
LFN	Law of the Federal Republic of Nigeria
MDAs	Ministries, Departments and Agencies
NCOA	National Chart of Account
GBEs	Government Business Enterprises
FRCON	Financial Reporting Council of Nigeria
OAG	Office of the Accountant General
PPE	Properties, Plants and Equipment
SFTAS Sustainability	State Fiscal Transparency, Accountability and

Program for Results

## STATEMENT NO.1 CASHFLOW STATEMENT FOR THE YEAR ENDED 31ST DECEMBER, 2021 OYO STATE GOVERNMENT, NIGERIA

		1		
ANNUAL BUDGET 2021	DESCRIPTION	NOTES	A -41 2021	A -4 1 2020
#	DESCRIPTION	NOTES	Actual 2021	Actual 2020
	CASHFLOWS FROM OPERATING ACTIVITIES:			
	RECEIPTS:			
55,000,000,000.00	STATUTORY ALLOCATIONS:FAAC	1	39,715,914,338.36	38,017,645,385.67
25,000,000,000.00	VALUE ADDED TAX ALLOCATION	1	39,688,395,260.44	23,241,086,522.59
80,000,000,000.00	SUB-TOTAL - STATUTORY ALLOCATION		79,404,309,598.80	61,258,731,908.26
	INDEPENDENT REVENUE			
55,049,027,964.66	DIRECT TAXES	2	33,488,512,513.74	30,534,173,283.66
4,096,866,227.50	LICENCES	2	2,075,630,761.60	1,508,513,078.95
15,028,494,248.80	FEES	2	12,655,789,287.93	2,521,853,814.44
986,000,000.00	FINES	2	107,899,031.89	159,613,637.64
4,441,563,772.50	SALES	2	1,938,126,870.69	1,325,336,328.84
5,084,620,000.00	EARNINGS	2	1,465,372,518.67	967,677,737.28
36,210,000.00	SALES/RENT OF GOVERNMENT BUILDINGS	2	7,182,500.00	3,549,775.00
2,080,400,000.00	SALE/RENT ON LANDS AND OTHERS	2	343,368,686.96	911,330,704.02
5,000,000.00	REPAYMENTS-GENERAL	2	51,806,211.89	40,556,893.30
32,900,000.00	INVESTMENT INCOME	2	25,176,157.00	69,624,597.70

3,000,000.00	INTEREST EARNED	2	0.00	503,185.64
86,844,082,213.46	SUB-TOTAL - INDEPENDENT REVENUE		52,158,864,540.37	38,042,733,036.47
0.00	OTHER REVENUE SOURCES OF THE OYO STATE GOVERNMENT	3	79,619,742,218.54	11,626,693,160.21
166,844,082,213.46	TOTAL RECEIPTS		211,182,916,357.71	110,928,158,104.94
	PAYMENTS:			
45,109,085,653.89	PERSONNEL COSTS (INCLUDING SALARIES ON CRF CHARGES)	4	40,511,211,280.89	34,889,033,581.96
0.00	FEDERAL/STATES/LGC.GOVT CONTRIBUTION TO PENSION	5	0.00	204,242,683.00
30,690,860,720.00	OVERHEAD CHARGES	6	17,799,078,865.95	14,214,231,532.99
46,845,000,000.00	CONSOLIDATED REVENUE FUND CHARGES ( INCL. SERVICE WIDE VOTES)	7	43,739,406,017.61	35,934,718,981.94
20,557,735,190.48	SUBVENTION TO PARASTATALS	8	17,131,735,035.23	16,595,104,402.87
0.00	OTHER OPERATING ACTIVITIES (JAAC)		0.00	200,000,000.00
143,202,681,564.37	TOTAL PAYMENTS		119,181,431,199.68	102,037,331,182.76
23,641,400,649.09	NET CASH FLOW FROM OPERATING ACTIVITIES		92,001,485,158.03	8,890,826,922.18
	CASHFLOWS FROM INVESTMENT ACTIVITIES:			
(48,286,940,000.00)	CAPITAL EXPENDITURE: ADMINISTRATIVE SECTOR	11	(8,578,556,491.67)	(6,336,418,900.86)
(115,204,013,947.41)	CAPITAL EXPENDITURE: ECONOMIC SECTOR	11	(47,166,403,022.77)	(19,615,706,270.04)
(365,500,000.00)	CAPITAL EXPENDITURE:LAW AND JUSTICE	11	(19,564,786.04)	(30,057,391.21)
(11,611,829,348.22)	CAPITAL EXPENDITURE: SOCIAL SERVICE SECTOR	11	(4,602,885,975.59)	(5,296,719,794.99)
(4,500,000,000.00)	CAPITAL EXPENDITURE: FUNDED FROM AID AND GRANTS	10	(793,977,343.29)	(3,648,946,285.20)
(179,968,283,295.63)	NET CASH FLOW FROM INVESTMENT ACTIVITIES		(61,161,387,619.36)	(34,927,848,642.30)
	CASHFLOWS FROM FINANCING ACTIVITIES:			

4,500,000,000.00	PROCEEDS FROM AID AND GRANTS	10	793,977,343.29	3,648,946,285.20
4,500,000,000.00		10	195,911,545.29	3,0+0,7+0,203.20
36,296,010,010.00	PROCEEDS FROM EXERNAL LOAN	19	3,374,179,542.17	754,749,862.79
0.00	PROCEEDS FROM INTERNAL LOANS: FGN/TREASURY BONDS	20	0.00	0.00
94,761,372,636.54	PROCEEDS OF LOANS FROM OTHER FUNDS	24	0.00	0.00
4,800,000,000.00	REPAYMENT OF EXTERNAL LOANS (INCLUDING SERVICING)	19	(4,694,374,377.06)	(1,863,680,798.98)
9,500,000,000.00	REPAYMENT OF FGN/TREASURY BONDS & OTHERS	20	(11,262,113,881.38)	(8,034,725,527.83)
	REPAYMENT OF LOANS FROM OTHER FUNDS	24	(4,677,486,094.50)	(2,456,722,755.66)
149,857,382,646.54	NET CASH FLOW FROM FINANCING ACTIVITIES		(16,465,817,467.48)	(7,951,432,934.48)
	MOVEMENT IN OTHER CASH EQUIVALENT ACCOUNTS			
0.00	(INCREASE)/ DECREASE IN INVESTMENTS	Spl. V	(165.00)	(79,082,840.75)
0.00	TOTAL CASHFLOW FROM OTHER CASH EQUIVALENT ACCOUNTS		(165.00)	(79,082,840.75)
0.00	NET CASH FOR THE YEAR		14,374,279,906.19	(34,067,537,495.35)
0.00	CASH & ITS EQUIVALENT AS AT 1ST JANUARY, 2021		(60,364,769,229.90)	(26,297,231,734.55)
0.00	CASH & ITS EQUIVALENT AS AT 31ST DECEMBER, 2021		(45,990,489,323.71)	(60,364,769,229.90)

Than formsell

The accompanying notes 1-26 form part of these statements

Bello Kolawole Ghaffar, Accountant-General, Oyo State, Nigeria.

## STATEMENT NO.2 STATEMENT OF ASSETS AND LIABILITIES AS AT 31ST DECEMBER, 2021 OYO STATE GOVERNMENT, NIGERIA

DESCRIPTION	NOTES	CURRENT YEAR 2021	PREVIOUS YEAR 2020
		#	#
ASSETS			
LIQUID ASSETS:			
CASH HELD BY OYO STATE ACCOUNTANT-GENERAL			
CRF BANK BALANCE(CBN/ CRF BANK)	Stat 1	(45,990,489,323.71)	(60,364,769,229.90)
CASH BALANCES OF TRUST & OTHER FUNDS OF THE FGN/ STATES/LGC	12	422,100,813.59	427,711,485.94
TOTAL LIQUID ASSETS		(45,568,388,510.12)	(59,937,057,743.96)
INVESTMENTS AND OTHER CASH ASSETS:			
FEDERAL/ STATE/ LOCAL GOVERNMENT INVESTMENTS	15	3,900.00	4,065.00
IMPRESTS	16	120,543,523.60	215,363,523.66
ADVANCES	17	3,526,709,328.86	2,785,809,540.14
REVOLVING LOANS GRANTED	18	1,368,785,924.08	1,423,936,229.19
INTANGIBLE ASSETS		315,846,154,412.05	194,160,892,045.61
TOTAL INVESTMENTS AND OTHER CASH ASSETS		320,862,197,088.59	198,586,005,403.60
TOTAL ASSETS		275,293,808,578.47	138,648,947,659.64
LIABILITIES:			
PUBLIC FUNDS			

CONSOLIDATED REVENUE FUND		71,367,510,805.09	0.00
CAPITAL DEVELOPMENT FUND	Stat 4	24,104,590,225.40	9,730,310,154.20
TOTAL PUBLIC FUNDS		95,472,101,030.49	9,730,310,154.20
EXTERNAL AND INTERNAL LOANS			
EXTERNAL LOANS:FGN/STATES/ LGC	19	35,214,673,769.29	31,806,088,350.37
FGN/ STATES/LGC BONDS & TREASURY BONDS	20	2,289,210,883.76	2,889,733,043.01
INTERNAL LOANS FROM OTHER FUNDS	24	107,924,798,792.18	59,730,808,082.80
TOTAL EXTERNAL AND INTERNAL LOANS		145,428,683,445.23	94,426,629,476.18
OTHER LIABILITIES			
PENSION AND GRATUITY DUE	26	29,935,642,098.27	29,125,589,895.59
OUTSTANDING CONTRACTOR LIABILITIES (ACCORDING TO MDAs)	26	4,338,068,360.63	5,259,949,489.82
PENDING LITIGATION (ACCORDING TO MDAs)	26	106,468,643.85	106,468,643.85
OTHER DEBTS	26	12,845,000.00	
TOTAL OTHER LIABILITIES		34,393,024,102.75	34,492,008,029.26
TOTAL LIABILITIES		275,293,808,578.47	138,648,947,659.64

Thank sell

The accompanying notes 1-26 form part of these statements

Bello Kolawole Ghaffar, Accountant-General, Oyo State, Nigeria. -

-

	OYO STATE GOVERNMENT, NIGERIA						
ACTUAL YEAR 2020	DESCRIPTION	NOTE S	ACTUAL YEAR 2021	FINAL BUDGET 2021	INITIAL/ ORIGINAL BUDGET 2021	SUPPLEMENTAR Y BUDGET 2021	VARIANCE ON FINAL BUDGET
N			N	N	N	N	%
(26,471,418,958.63)	OPENING BALANCE (i)		0.00				
	ADD: REVENUE						
38,017,645,385.67	STATUTORY ALLOCATIONS:FAAC	1	39,715,914,338.36	55,000,000,000.00	55,000,000,000.00	0.00	(15,284,085,661.64
23,241,086,522.59	VALUE ADDED TAX ALLOCATION	1	39,688,395,260.44	25,000,000,000.00	25,000,000,000.00	0.00	14,688,395,260.44
61,258,731,908.26	SUB-TOTAL - STATUTORY ALLOCATION (II)		79,404,309,598.80	80,000,000,000.00	80,000,000,000.00	0.00	(595,690,401.20)
30,534,173,283.66	DIRECT TAXES	2	33,488,512,513.74	55,049,027,964.66	55,049,027,964.66	0.00	(21,560,515,450.92
1,508,513,078.95	LICENCES	2	2,075,630,761.60	4,096,866,227.50	4,096,866,227.50	0.00	(2,021,235,465.90)
2,521,853,814.44	FEES	2	12,655,789,287.93	15,028,494,248.80	15,028,494,248.80	0.00	(2,372,704,960.87)
159,613,637.64	FINES	2	107,899,031.89	986,000,000.00	986,000,000.00	0.00	(878,100,968.11)
	SALES	2				0.00	

OYO STATE GOVERNMENT. NIGERIA

STATEMENT OF CONSOLIDATED REVENUE FUND FOR THE YEAR ENDED 31ST DECEMBER, 2020

## STATEMENT NO.3

1,325,336,328.84			1,938,126,870.69	4,441,563,772.50	4,441,563,772.50		(2,503,436,901.81)
967,677,737.28	EARNINGS	2	1,465,372,518.67	5,084,620,000.00	5,084,620,000.00	0.00	(3,619,247,481.33)
3,549,775.00	SALES/RENT OF GOVERNMENT BUILDINGS	2	7,182,500.00	36,210,000.00	36,210,000.00	0.00	(29,027,500.00)
911,330,704.02	SALE/RENT ON LANDS AND OTHERS	2	343,368,686.96	2,080,400,000.00	2,080,400,000.00	0.00	(1,737,031,313.04)
40,556,893.30	REPAYMENT:GENERAL	2	51,806,211.89	5,000,000.00	5,000,000.00	0.00	46,806,211.89
69,624,597.70	INVESTMENT INCOME	2	25,176,157.00	32,900,000.00	32900000.00	0.00	(7,723,843.00)
503,185.64	INTEREST EARNED	2	-	3,000,000.00	3,000,000.00	0.00	(3,000,000.00)
38,042,733,036.47	SUB-TOTAL - INDEPENDENT REVENUE (III)		52,158,864,540.37	86,844,082,213.46	86,844,082,213.46	0.00	(34,685,217,673.09
11,626,693,160.21	OTHER REVENUE SOURCES OF THE OYO STATE GOVERNMENT (IV)	3	79,619,742,218.54	0.00	0.00	0.00	79,619,742,218.54
110,928,158,104.94	TOTAL REVENUE (ii+iii+iv)		211,182,916,357.7 1	166,844,082,213.46	166,844,082,213.4 6	0.00	44,338,834,144.25
84,456,739,146.31	TOTAL FUNDS AVAILABLE (i+ii+iii+iv)		211,182,916,357.7 1				
	LESS:EXPENDITURE						
34,889,033,581.96	PERSONNEL COSTS ( INCLUDING SALARIES ON CRF CHARGES)	4	40,511,211,280.89	45,109,085,653.89	45,109,085,653.89	0.00	4,597,874,373.00
204,242,683.00	FEDERAL/ STATES/ LGC GOVT CONTRIBUTION TO PENSION	5	0.00	0.00	0.00	0.00	
14,214,231,532.99	OVERHEAD CHARGES	6	17,799,078,865.95	30,690,860,720.00	30,690,860,720.00	0.00	12,891,781,854.06
35,934,718,981.94	CONSOLIDATED REVENUE FUND CHARGES ( INCL. SERVICE WIDE VOTES)	7	43,739,406,017.61	46,845,000,000.00	46,845,000,000.00	0.00	3,105,593,982.39

16,595,104,402.87	SUBVENTION TO PARASTATALS	8	17,131,735,035.23	20,557,735,190.48	20,557,735,190.48	0.00	3,426,000,155.25
200,000,000.00	OTHER OPERATING ACTIVITIES (JAAC)		-	0.00	0.00	0.00	-
	OTHER RECURRENT PAYMENTS/EXPENDITURE:						
1,863,680,798.98	REPAYMENTS:EXTERNAL LOANS:FGN/STATES/ LGC	19	4,694,374,377.06	4,800,000,000.00	4,800,000,000.00	-	105,625,622.94
8,034,725,527.83	REPAYMENTS:FGN/ STATES/LGC BONDS & TREASURY BONDS	20	11,262,113,881.38	9,500,000,000.00	9,500,000,000.00	-	(1,762,113,881.38)
2,456,722,755.66	REPAYMENTS:INTERNAL LOANS FROM OTHER FUNDS	24	4,677,486,094.50	0.00	0.00	0.00	(4,677,486,094.50)
114,392,460,265.23	TOTAL EXPENDITURE		139,815,405,552.6 2	157,502,681,564.37	157,502,681,564.3 7	0.00	17,687,276,011.76
(29,935,721,118.92)	OPERATING BALANCE		71,367,510,805.09	9,341,400,649.09	9,341,400,649.09	0.00	
	<b>APPROPRIATIONS/TRANSFERS:</b>						
(29,935,721,118.92)	TRANSFER TO CAPITAL DEVELOPMENT FUND	9	71,367,510,805.09				
-	CLOSING BALANCE		71,367,510,805.09				

Than formsell

The accompanying notes 1-26 form part of these statements

Bello Kolawole Ghaffar, Accountant-General, Oyo State, Nigeria.

STATEMENT NO.4
----------------

# STATEMENT OF CAPITAL DEVELOPMENT FUND FOR THE YEAR ENDED 31ST DECEMBER,2021

-	<b>OYO STATE GOVERNMENT, NIGERIA</b>

ACTUAL PREVIOUS YEAR (2020)	DESCRIPTION	NOTES	TOTAL CAPITAL EXPENDITURE 2021	FINAL BUDGET 2021	INITIAL/ ORIGINAL BUDGET 2021	SUPPLEMENTARY BUDGET 2021	PERFORMANCE ON TOTAL BUDGET
<u> </u>			<u>N</u>	 N	<u>N</u>	N	%
70,190,183,767.43	OPENING BALANCE		9,730,310,154.20				
	ADD:REVENUE	-					
(29,935,721,118.92)	TRANSFER FROM CONSOLIDATED REVENUE FUND	9	71,367,510,805.09	-	-	-	
3,648,946,285.20	AID AND GRANTS	10	793,977,343.29	4,500,000,000.00	4,500,000,000.00	-	17.64%
754,749,862.79	EXTERNAL LOANS:FGN/STATES/ LGC	19	3,374,179,542.17	36,296,010,010.00	36,296,010,010.00	-	9.30%
0.00	FGN/ STATES/LGC BONDS & TREASURY BONDS	20	0.00	-	0.00	0.00	
0.00	INTERNAL LOANS FROM OTHER FUNDS	24	0.00	-	-		

\_

-

-

						-	
44,658,158,796.50	TOTAL REVENUE AVAILABLE		85,265,977,844.76	40,796,010,010.00	40,796,010,010.00	-	209.01%
	LESS: CAPITAL EXPENDITURE						
	CAPITAL EXPENDITURE: ADMINISTRATIVE						
6,336,418,900.86	SECTOR	11	8,578,556,491.67	48,286,940,000.00	48,286,940,000.00	-	17.77%
19,615,706,270.04	CAPITAL EXPENDITURE: ECONOMIC SECTOR	11	47,166,403,022.77	115,204,013,947.41	65,204,013,947.41	50,000,000,000.00	40.94%
19,015,700,270.04	CAITTAL EXTENDITORE. ECONOMIC SECTOR	11	47,100,403,022.77	115,204,015,947.41	03,204,013,947.41	30,000,000,000.00	40.9470
30,057,391.21	CAPITAL EXPENDITURE: LAW AND JUSTICE	11	19,564,786.04	365,500,000.00	365,500,000.00	-	5.35%
	CAPITAL EXPENDITURE: SOCIAL SERVICE						
5,296,719,794.99	SECTOR	11	4,602,885,975.59	11,611,829,348.22	11,611,829,348.22	-	39.64%
	CAPITAL EXPENDITURE: FUNDED FROM AID						
3,648,946,285.20	AND GRANTS	10	793,977,343.29	4,500,000,000.00	4,500,000,000.00	-	17.64%
34,927,848,642.30	TOTAL CAPITAL EXPENDITURE		61,161,387,619.36	179,968,283,295.63	129,968,283,295.63	50,000,000,000.00	33.98%
9,730,310,154.20	CLOSING BALANCE		24,104,590,225.40	(139,172,273,285.63)	(89,172,273,285.63)	(50,000,000,000.00)	-17.32%

Than formsell

The accompanying notes 1-26 form part of these statements

Bello Kolawole Ghaffar, Accountant-General, Oyo State, Nigeria.

NOTES 1- 26	NOTES TO THE GENERAL PURPOSE FINANCIAL STATEMENTS FOR THE YEAR ENDED 31ST DECEMBER, 2021 - CONTD					
NOTES	DETAILS	<b>REF. NOTE</b>	AMOUNT	AMOUNT		
			#	#	#	REMARKS
NO. 1	SHARE OF STATUTORY ALLOCATION	Ref. to SPL i(A-B)				
	NET SHARE OF STATUTORY ALLOCATION FROM FAAC	А		23,759,426,079.92		
	ADD: DEDUCTION AT SOURCE FOR LOAN REPAYMENT	B(i)	4,694,374,377.06			
	SHARE OF STATUTORY ALLOCATION - OTHER AGENCIES	B(ii)	11,262,113,881.38			
	SUB TOTAL (BI+BII) : DEDUCTION AT SOURCE FOR LOAN REPAYMENT	В		15,956,488,258.44		
				39,715,914,338.36	ACTUAL GROSS STATUTORY ALLOCATIO N	
	SHARE OF STATUTORY - OTHER AGENCIES	Ref. to SPL i(C)		11,262,113,881.38		
	Total (GROSS) FAAC Allocation to the State Government			39,715,914,338.36		
	VALUE ADDED TAX					
	SHARE OF VALUE ADDED TAX (VAT)	Ref. to SPL i(D)		39,688,395,260.44		

NO. 2	INTERNALLY GENERATED REVENUE	Note	Actual 2021	Budget 2021	Variance
	INDEPENDENT REVENUE				
	DIRECT TAXES				
	OYO STATE BOARD OF INTERNAL REVENUE (BIR)	27	32,755,129,579.50	53,026,027,964.66	(20,270,898,385.16)
	MINISTRY OF AGRICULTURE, NATURAL RESOURCES AND RURAL DEVELOPMENT	27	101,168,750.00	251,500,000.00	352,668,750.00
	MINISTRY OF LANDS, HOUSING & URBAN DEVELOPMENT	27	321,008,680.01	1,500,000,000.00	(1,178,991,319.99)
	OYO STATE GAMING BOARD		311,205,504.23	271,500,000.00	39,705,504.23
	TOTAL		33,488,512,513.74	55,049,027,964.66	(21,057,515,450.92)
	NON-TAX REVENUE				
	LICENCES - GENERAL	Note	Actual 2021	Budget 2021	Variance
	OYO STATE BOARD OF INTERNAL REVENUE (BIR)	28	714,517,886.63	2,360,000,000.00	(1,645,482,113.37)
	OYO STATE GAMING BOARD		48,050,246.89	78,500,000.00	(30,449,753.11)
	MINISTRY OF TRADE, INVESTMENT & COOPERATIVES	28	136,573,692.87	131,500,000.00	5,073,692.87
	MINISTRY OF AGRICULTURE, NATURAL RESOURCES AND RURAL DEVELOPMENT	28	7,697,500.00	44,816,227.50	52,513,727.50
	MINISTRY OF EDUCATION, SCIENCE AND TECHNOLOGY	29	226,885,450.00	200,000,000.00	26,885,450.00
	MINISTRY OF HEALTH	29	17,944,671.52	10,000,000.00	7,944,671.52
	AGENCY FOR YOUTH DEVELOPMENT	29	343,500.00	250,000.00	

				93,500.00
OYO STATE TOURISM BOARD	30	15,627,250.00	25,000,000.00	(9,372,750.00)
OYO STATE SIGNAGE AND ADVERTISEMENT AGENCY (OYSAA)	30	458,802,898.13	1,000,000,000.00	(541,197,101.87)
MINISTRY OF PUBLIC WORKS AND TRANSPORT		9,373,520.00	16,800,000.00	(7,426,480.00)
OYO STATE DRIVERS INSTITUTE		0.00	20,000,000.00	(20,000,000.00)
OFFICE OF THE EXECUTIVE GOVERNOR	30	336,957,343.00		336,957,343.00
BROADCASTING CORPORATION OF OYO STATE		102,856,802.56	210,000,000.00	(107,143,197.44)
Total Licences		2,075,630,761.60	4,096,866,227.50	(1,931,603,010.90)
FEES - GENERAL	Note	Actual 2021	Budget 2021	Variance
OYO STATE BOARD OF INTERNAL REVENUE (BIR)	31	380,190,081.91	1,051,000,000.00	(670,809,918.09)
MINISTRY OF TRADE, INVESTMENT AND COOPERATIVES	31	40,397,347.65	23,700,000.00	16,697,347.65
MINISTRY OF AGRICULTURE, NATURAL RESOURCES AND RURAL DEVELOPMENT	32	22,544,903.00	191,000,000.00	(168,455,097.00)
MINISTRY OF WORKS AND TRANSPORT	32	111,718,186.00	633,200,000.00	(521,481,814.00)
OYO STATE HOSPITALS' MANAGEMENT BOARD	32	114,946,400.00	35000000.00	(235,053,600.00)
MINISTRY OF LANDS, HOUSING & URBAN DEVELOPMENT	33	1,225,619,449.65	947,700,000.00	277,919,449.65

MINISTRY OF EDUCATION, SCIENCE AND TECHNOLOGY	22	64 228 000 00	75 000 000 00	(10.762.000.00)
MINISTRY OF EDUCATION, SCIENCE AND TECHNOLOGY	33	64,238,000.00	75,000,000.00	(10,762,000.00)
THE JUDICIARY, HIGH COURT OF JUSTICE	33	242,112,222.83	368,375,000.00	(126,262,777.17)
MULTI-DOOR COURT HOUSE.		5,211,532.00	15,000,000.00	(9,788,468.00)
JUDICIAL SERVICE COMMISSION	33	6,853,658.60	5,000,000.00	1,853,658.60
OFFICE OF THE AUDITOR GENERAL (STATE)	33	940,600.00	1,000,000.00	(59,400.00)
OFFICE OF THE AUDITOR GENERAL (L/GOVT.)	33	284363691.79	500,000,000.00	(215,636,308.21)
OFFICE OF THE HEAD OF SERVICE	33	-	500,000.00	(500,000.00)
SIMEON ADEBO STAFF DEVELOPMENT CENTRE	34	3,428,840.00	11,700,000.00	(8,271,160.00)
MINISTRY OF JUSTICE	34	159,014,252.13	603,000,000.00	(443,985,747.87)
OYO STATE CUSTOMARY COURT OF APPEAL	34	54,620,738.16	50,000,000.00	4,620,738.16
OYO STATE LIBRARY BOARD	34	564,400.00	2,000,000.00	(1,435,600.00)
MINISTRY OF HEALTH	34	32,633,315.54	40,000,000.00	(7,366,684.46)
MINISTRY OF LOCAL GOVERNMENT AND CHIEFTAINCY MATTERS	35	11,427,500.00	59,332,500.00	(47,905,000.00)
MINISTRY OF WOMEN AFFAIRS, COMMUNITY DEV., SOCIAL WELFARE & POVERTY ALLEVIATION	35	535,000.00	5,102,750.00	(4,567,750.00)
MINISTRY OF ENVIRONMENT AND WATER RESOURCES	35	266,321,479.32	197,000,000.00	69,321,479.32

	LID WASTE MANAGEMENT AUTHORITY	35	84,355.00	700,000,000.00	(699,915,645.00)
			84,535.00	700,000,000.00	(099,913,043.00)
MINISTRY OF YOU	TH & SPORTS	36	944,100.00	2,500,000.00	(1,555,900.00)
MINERAL DEVE	LOPMENT AGENCY	36	39,419,460.00	250,000,000.00	(210,580,540.00)
OFFICE OF THE	SURVEYOR - GENERAL	36	101,528,686.32	297,000,000.00	(195,471,313.68)
BOARD FOR TE (BOTAVED)	CHNICAL AND VOCATIONAL EDUCATION	36	152,500.00	3,250,000.00	(3,097,500.00)
SHOOTING STA	RS SPORTS CLUB	36	0.00	5,000,000.00	(5,000,000.00)
CROWN FOOTB	ALL CLUB, OGBOMOSO	36	-	1,300,000.00	(1,300,000.00)
HOUSE OF ASSEM	BLY SERVICE COMMISSION	36	162,000.00	500,000.00	(338,000.00)
MINISTRY OF E	CONOMIC PLANNING AND BUDGET	36	49,505.00	-	49,505.00
	DULT AND NON-FORMAL EDUCATION	36	67,400.00	500,000.00	(432,600.00)
OYO STATE HE.	ALTH INSURANCE	36	3,843.50	700,000,000.00	(699,996,156.50)
MINISTRY OF E	STABLISHMENT AND TRAINING	36	9,338,550.00	15,000,000.00	(5,661,450.00)
OFFICE OF THE	HEAD OF SERVICE	36	0.00	500,000.00	(500,000.00)
FIRE SERVICES	AGENCY	36	45,242,870.00	48,000,000.00	(2,757,130.00)
	ERSITY,OGBOMOSO	36	5,500,433,264.55	3,900,962,000.00	1,599,471,264.55
LAUTECH TEAC	HING HOSPITAL	36		322,478,920.80	

		-		(322,478,920.80)
THE POLYTECHNIC, IBADAN.	36	1,432,311,966.00	1,836,459,595.00	(404,147,629.00)
EMMANUEL ALAYANDE COLLEGE OF EDUCATION,OYO	36	951,002,028.26	400,000,000.00	551,002,028.26
THE COLLEGE OF EDUCATION, LANLATE.	36	42,192,773.00	132,869,685.00	(90,676,912.00)
OKE-OGUN POLYTECHNIC,SAKI.	36	674,859,544.23	370,000,000.00	304,859,544.23
OYO STATE COLLEGE OF AGRIC & TECH, IGBOORA.	36	235028903.87	250,000,000.00	(14,971,096.13)
ADESEUN OGUNDOYIN POLYTECHNIC, ERUWA.	36	360635826.72	249,328,298.00	111,307,528.72
OYO STATE COLLEGE OF NURSING & MIDWIFERY	36	193,176,112.90	339,935,500.00	(146,759,387.10)
OYO STATE COLLEGE OF HEALTH SCIENCE & TECHNOLOGY	36	41,474,000.00	73,300,000.00	(31,826,000.00)
Total Fees		12,655,789,287.93	15,028,494,248.80	-2372704960.87
FINES - GENERAL	Note		Budget 2021	Variance
OYO STATE BOARD OF INTERNAL REVENUE (BIR)	37	5,976.89	0.00	5,976.89
THE JUDICIARY, HIGH COURT OF JUSTICE	37			
MINISTRY OF JUSTICE	37	7,446,110.00	20,000,000.00	(12,553,890.00)
OYO STATE CUSTOMARY COURT OF APPEAL	37	1,547,500.00	5,000,000.00	(3,452,500.00)
MINISTRY OF ENVIRONMENT AND WATER RESOURCES	37	6,569,000.00	6,000,000.00	569,000.00

MINISTRY OF LANDS, HOUSING & URBAN DEVELOPMENT	37	0.00	50,000,000.00	(50,000,000.00)
OYO STATE SOLID WASTE MANAGEMENT AUTHORITY	37	39,900.00	550,000,000.00	(549,960,100.00)
010 STATE SOLID WASTE MANAGEMENT AUTHORITI	57		550,000,000.00	(349,900,100.00)
OYO STATE ROAD TRAFFIC MANAGEMENT AUTHORITY	37	80,800,795.00	350,000,000.00	(269,199,205.00)
MINISTRY OF EDUCATION, SCIENCE AND TECHNOLOGY	37	11,489,750.00	5,000,000.00	6,489,750.00
Total Fines		107,899,031.89	986,000,000.00	(878,100,968.11)
SALES - GENERAL	Note	Actual 2021	Budget 2021	Variance
MINISTRY OF AGRICULTURE, NATURAL RESOURCES AND RURAL DEVELOPMENT	38	15,332,115.12	207,433,772.50	(192,101,657.38)
TREE CROPS		_	10,000,000.00	(10,000,000.00)
OYO STATE BOARD OF INTERNAL REVENUE (BIR)	38	220,154,122.64	600,000,000.00	(379,845,877.36)
MINISTRY OF WORKS AND TRANSPORT	38	110,000.00	0.00	110,000.00
	••	10 000 500 00	50,000,000.00	
MINISTRY OF EDUCATION, SCIENCE AND TECHNOLOGY	38	19,300,500.00		(30,699,500.00)
MINISTRY OF TRADE, INVESTMENT AND COOPERATIVES	38	130,700.00	1,100,000.00	(969,300.00)
OYO STATE INVESTMENT AND PUBLIC PRIVATE PARTNERSHIPS AGENCY (OYSIPA)	38	6,521,165.00	10,000,000.00	(3,478,835.00)
OFFICE OF THE EXECUTIVE GOVERNOR	39	1,701,500.00	8,050,000.00	(6,348,500.00)
OYO STATE GOVERNMENT PRINTING PRESS	39		1,230,000.00	

		10,000.00		(1,220,000.00)
OFFICE OF THE ACCOUNTANT-GENERAL	39	672,298,841.88	500,000.00	671,810,841.88
POST PRIMARY SCHOOLS TEACHING SERVICE COMMISSION	39	5894350.74	1300000	4,594,350.70
STATE UNIVERSAL BASIC EDUCATION BOARD (SUBEB)	39	527,500.00	32,500,000.00	-31,972,500.00
CIVIL SERVICE COMMISSION	40	6,190,000.00	7,000,000.00	(810,000.00)
MINISTRY OF WOMEN AFFAIRS, COMMUNITY DEV., SOCIAL WELFARE & POVERTY ALLEVIATION	40	3,007,250.00	5,500,000.00	(2,492,750.00)
MINISTRY OF LOCAL GOVERNMENT AND CHIEFTAINCY MATTERS	40	515,200.00	25,000.00	490,200.00
AGRICULTURAL CREDIT CORPORATION OF OYO STATE (ACCOSS)	40	512,500.00	3,600,000.00	(3,087,500.00)
THE LEGISLATURE(house of assembly)	40	253,000.00	500,000.00	(247,000.00)
OYO STATE INDEPENDENT ELECTORAL COMMISSION(OYSIEC)	40	0.00	500,000,000.00	(500,000,000.00)
OFFICE OF THE SURVEYOR - GENERAL	40	312,000.00	500,000.00	(188,000.00)
OYO STATE HOUSING CORPORATION	40	984,569,125.31	3,000,000,000.00	(2,015,430,874.69)
MINISTRY OF FINANCE	40	132,000.00	325,000.00	(313,000.00)
OYO STATE PRIMARY HEALTH CARE BOARD	40	515,000.00	0.00	515,000.00
FIRE SERVICES AGENCY	40	140,000.00	2,000,000.00	(1,860,000.00)

Total Sales		1,938,126,870.69	4,441,563,772.50	(2,503,436,901.81)
EARNINGS -GENERAL	Note	Actual 2021	Budget 2021	Variance
MINISTRY OF AGRICULTURE, NATURAL RESOURCES AND RURAL DEVELOPMENT	41	21,732,827.00	21,250,000.00	482,827.00
OYO STATE AGRICULTURAL DEVELOPMENT PROGRAMME (OYSADEP)	41		1,001,500,000.00	(1,001,500,000.00)
MINISTRY OF LANDS, HOUSING & URBAN DEVELOPMENT	41	1,063,836,024.78	1,500,000,000.00	(436,163,975.22)
MINISTRY OF WORKS AND TRANSPORT	41	2,315,250.00		2,315,250.00
MINISTRY OF EDUCATION, SCIENCE AND TECHNOLOGY	41	3,314,265.40	25,000,000.00	(21,685,734.60)
MINISTRY OF TRADE, INVESTMENT AND COOPERATIVES	41	158,872,235.00	177,700,000.00	(18,827,765.00)
BUREAU OF INVESTMENT PROMOTION AND PUBLIC PRIVATE PARTNERSHIP(BIP/PPP)	41	31,866,548.69	1,050,000,000.00	(1,018,133,451.31)
OFFICE OF THE EXECUTIVE GOVERNOR	42	75,281,500.00	920,950,000.00	(845,668,500.00)
OYO STATE PRINTING PRESS		40,000.00	115,700,000.00	-115,660,000.00
OYO STATE RURAL ELECTRIFICATION BOARD (OYSREB)	42	1,165,160.00	80,000,000.00	(78,834,840.00)
MINISTRY OF ENERGY & MINERAL RESOURCES	42	13,559,600.00	100,000,000.00	(86,440,400.00)
STATE UNIVERSAL BASIC EDUCATION BOARD (SUBEB)	42	815,000.00		815,000.00
COUNCIL FOR ARTS AND CULTURE	42	7,527,200.00	6,000,000.00	1,527,200.00

		8,005.00		
MINISTRY OF LOCAL GOVERNMENT AND CHIEFTAINCY MATTERS	42		20,000.00	(11,995.00)
OYO STATE SPORTS COUNCIL	42	3,928,000.00	30,000,000.00	(26,072,000.00)
OFFICE OF THE SURVEYOR- GENERAL	43	2,002,000.00	1,500,000.00	502,000.00
MINISTRY OF INFORMATION	43	142,500.00	1200000.00	(1,057,500.00)
MINISTRY OF WOMEN AFFAIRS AND SOCIAL INCLUSION	43		300,000.00	(300,000.00)
MINISTRY OF ENVIRONMENT AND WATER RESOURCES	43	76,488,902.80	47,000,000.00	29,488,902.80
THE LEGISLATURE(House of assembly)	43	2,477,500.00	6,500,000.00	(4,022,500.00)
Total Earnings		1,465,372,518.67	5,084,620,000.00	(3,619,247,481.33)
Total Earnings         SALES / RENT OF GOVERNMENT BUILDINGS	Note	1,465,372,518.67 Actual 2021	5,084,620,000.00 Budget 2021	(3,619,247,481.33) Variance
	Note 44			
SALES / RENT OF GOVERNMENT BUILDINGS		Actual 2021	Budget 2021	Variance
SALES / RENT OF GOVERNMENT BUILDINGS MINISTRY OF LANDS, HOUSING & URBAN DEVELOPMENT	44	Actual 2021 1,099,500.00	Budget 2021 2,000,000.00	<b>Variance</b> (900,500.00)
SALES / RENT OF GOVERNMENT BUILDINGS         MINISTRY OF LANDS, HOUSING & URBAN DEVELOPMENT         OFFICE OF THE EXECUTIVE GOVERNOR         MINISTRY OF INFORMATION, CULTURE AND TOURISM	44 44	Actual 2021 1,099,500.00 1,174,000.00	Budget 2021 2,000,000.00 21,000,000.00	Variance (900,500.00) (19,826,000.00)
SALES / RENT OF GOVERNMENT BUILDINGS         MINISTRY OF LANDS, HOUSING & URBAN DEVELOPMENT         OFFICE OF THE EXECUTIVE GOVERNOR	44 44	Actual 2021 1,099,500.00 1,174,000.00	Budget 2021 2,000,000.00 21,000,000.00 800,000.00	Variance (900,500.00) (19,826,000.00)

MINISTRY OF TRADE, INVESTMENT AND COOPERATIVES	44	745,000.00	900,000.00	(155,000.00)
COUNCIL FOR ARTS AND CULTURE	44	160,000.00	500,000.00	(340,000.00)
GOVERNMENT PRINTING PRESS	44	_	70,000.00	(70,000.00)
SPECIAL DUTIES OFFICE	44	20,000.00	1,650,000.00	(1,630,000.00)
THE JUDICIARY	44	2,756,000.00	3,000,000.00	-244,000.00
Total Sales / Rent of Government Buildings		7,182,500.00	36,210,000.00	(29,027,500.00)
SALES / RENT ON LANDS AND OTHERS:	Note	Actual 2021	Budget 2021	Variance
MINISTRY OF AGRICULTURE, NATURAL RESOURCES AND RURAL DEVELOPMENT	45	14,758,871.75	9,000,000.00	5,758,871.75
MINISTRY OF LANDS, HOUSING & URBAN DEVELOPMENT	45	302,124,755.21	2,000,300,000.00	(1,698,175,244.79)
OYO STATE RURAL WATER SUPPLY AND SANITATION AGENCY (RUWASSA)	45	3,299,060.00	50,000,000.00	(46,700,940.00)
MINISTRY OF TRADE, INVESTMENT AND COOPERATIVES	45	10,111,500.00	15,100,000.00	(4,988,500.00)
OFFICE OF THE SURVEYOR - GENERAL	45	3,000.00	1,000,000.00	(997,000.00)
MINISTRY OF EDUCATION, SCIENCE AND TECHNOLOGY	45	13,071,500.00	5,000,000.00	8,071,500.00
Total Sale / Rent on Lands and Others		343,368,686.96	2,080,400,000.00	(1,737,031,313.04)

REPAYMENTS - GENERAL	Note	Actual 2021	Budget 2021	Variance
OFFICE OF THE ACCOUNTANT-GENERAL	46	51,806,211.89	5,000,000.00	46,806,211.89
Total Repayments		51,806,211.89	5,000,000.00	46,806,211.89
INVESTMENT INCOME	Note	Actual 2021	Budget 2021	Variance
OYO STATE INVESTMENT AND PUBLIC PRIVATE PARTNERSHIPS AGENCY (OYSIPA)	47	0.00	10,000,000.00	(10,000,000.00)
AGRICULTURAL CREDIT CORPORATION OF OYO STATE (ACCOSS)	47	2,477,099.35	7,900,000.00	(5,422,900.65)
OFFICE OF THE ACCOUNTANT-GENERAL	47	22,699,057.65	15,000,000.00	7,699,057.65
Total Investment Income		25,176,157.00	32,900,000.00	(7,723,843.00)
INTEREST EARNED	Note	Actual 2021	Budget 2021	Variance
OFFICE OF THE ACCOUNTANT-GENERAL	48	0.00	3,000,000.00	(3,000,000.00)
Total Interest Earned		0.00	3,000,000.00	(3,000,000.00)
TOTAL GLOBAL IGR		52,158,864,540.37	86,844,082,213.46	(34,092,585,218.09)

	OTHER REVENUE SOURCES OF THE OYO STATE				
NO.3a	GOVERNMENT:	<b>REF. NOTE</b>	Actual 2021	Budget 2021	Variance
		Ref. to SPL i(E-			
	SHARE OF FAAC - OTHERS	<b>P</b> )			

	FOREX EXCHANGE	Е	351,643,519.98	0.00	351,643,519.98
	FOREIGN & FOREX EQUALIZATION	F	315,690,151.42	0.00	315,690,151.42
	OVERDRAFT & OAGF	Н	34,653,771,734.74	0.00	34,653,771,734.74
	EXCESS BANK CHARGES	I	307,607,617.24	0.00	307,607,617.24
	EXCESS NON OIL & DCRR	J	14,992,072,631.96	0.00	14,992,072,631.96
	OTHER STATUTORY	К	10,435,840.75	0.00	10,435,840.75
	REFUND OF WITH TAX, SOLID MINERALS REV., NON MINERAL REV. & OTHER MINERAL REV.	L	1,617,399,651.83	0.00	1,617,399,651.83
	LOAN FROM FBN & FGN BRIDGING FACILITY	М	22,296,626,940.24	0.00	22,296,626,940.24
	ECOLOGICAL FUND, REFUND OF TAXES & HEALTH INTERV.	Ν	3,763,957,092.01	0.00	3,763,957,092.01
	EXCHANGE RATE DIFFERENCES & GAIN	0	362,471,788.37	0.00	362,471,788.37
	SFTAS	Р	948,065,250.00	0.00	948,065,250.00
	Total Other Revenue Sources		79,619,742,218.54	0.00	79,619,742,218.54
NO.3b	OTHER REVENUE SOURCES OF THE OYO STATE GOVERNMENT:		Actual 2021	Budget 2021	Variance
	PROCEED FROM SALES OF PUBLICLY HELD SECURITIES		0.00	0.00	0.00

NO.4 (SPL Note ii)	A-TOTAL PERSONNEL (Including Salaries directly charged to CFR in Note4B below):	Note	Actual 2021	Budget 2021	Variance
	ADMINISTRATION SECTOR				
	OFFICE OF THE EXECUTIVE GOVERNOR	50	436,067,310.33	458,934,981.46	22,867,671.13
	PUBLIC CORPORATION COMMISSION	50	20,549,955.68	24,390,061.72	3,840,106.04
	OYO STATE SIGNAGE AND ADVERTISEMENT AGENCY	50	38,202,763.20	45,202,623.53	6,999,860.33
	OYO STATE MINERAL DEVELOPMENT AGENCY	50	31,236,154.24	32,636,772.83	1,400,618.59
	MINISTRY OF SPECIAL DUTIES	50	33,165,070.78	28,558,231.54	(4,606,839.24)
	OYO STATE SECURITY NETWORK AGENCY AND AMOTEKUN CORPS	50	854,324,205.71	867,600,099.14	13,275,893.43
	OFFICE OF THE HEAD OF SERVICE	51	50,755,025.04	54,894,171.01	4,139,145.97
	MINISTRY OF ESTABLISHMENTS AND TRAINING	<b>51</b> C	106,528,349.31	101,634,552.53	(4,893,796.78)
	OYO STATE HOUSE OF ASSEMBLY	52	178,041,827.20	245,980,279.12	67,938,451.92
	HOUSE OF ASSEMBLY SERVICE COMMISSION	53	25,204,261.02	71,639,406.62	46,435,145.60
	OYO STATE PENSIONS' BOARD	54	23,837,424.91	24,861,804.01	1,024,379.10
	MINISTRY OF INFORMATION, CULTURE AND TOURISM	55	93,904,187.23	105,200,606.50	11,296,419.27
	OYO STATE GOVERNMENT PRINTING PRESS	56	13,707,709.22	16,153,886.10	2,446,176.88

		152,736,469.34		
OFFICE OF THE AUDITOR-GENERAL (STATE)	57		158,895,191.98	6,158,722.64
OFFICE OF THE AUDITOR-GENERAL (LOCAL GOVERNMENTS)	58	99,024,806.30	102,845,949.86	3,821,143.56
CIVIL SERVICE COMMISSION	59	43,744,927.95	35,860,000.04	(7,884,927.91)
MINISTRY OF LOCAL GOVERNMENT AND CHIEFTAINCY MATTERS	60	170,039,659.48	172,158,031.30	2,118,371.82
OYO STATE INDEPENDENT ELECTORAL COMMISSION	62	19,188,973.85	18,558,420.15	(630,553.70)
OYO STATE INVESTMENT PROMOTION AND PUBLIC PRIVATE	02	17,100,775.05	10,550,420.15	(030,333.70)
PARTNERSHIPS AGENCY	63	15,519,822.32	16,000,000.00	480,177.68
SUB-TOTAL		2,405,778,903.11	2,582,005,069.44	176,226,166.33
ECONOMIC SECTOR	Note	Actual 2021	Budget 2021	Variance
OYO STATE RURAL ELECTRIFICATION BOARD	64	17,169,362.03	20,335,646.16	3,166,284.13
MINISTRY OF ENERGY & MINERAL RESOURCES	64C	43,253,866.87	191,386,081.52	148,132,214.65
OYO STATE TRAFFIC MANAGEMENT AUTHORITY	65	158,589,018.30	344,985,939.38	186,396,921.08
MINISTRY OF AGRICULTURE NATURAL RESOURCES & RURAL DEVELOPMENT	66	675,530,035.75	827,637,002.30	152,106,966.55
AGRICULTURAL CREDIT CORPORATION OF OYO STATE	67	40,083,314.21	41,182,920.84	1,099,606.63
		69 202 702 52	. ,	
OYO STATE AGRICBUSINESS DEVELOPMENT AGENCY	68	68,302,793.53	75,000,000.00	6,697,206.47
MINISTRY OF BUDGET & ECONOMIC PLANNING	69	75,430,984.87	90,469,131.00	15,038,146.13

1			125,522,057.00		
	OFFICE OF THE ACCOUNTANT-GENERAL	70		121,501,553.73	(4,020,503.27)
	OYO STATE INTERNAL REVENUE	71	121,912,376.02	124,163,281.00	2,250,904.98
	MINISTRY OF TRADE, INVESTMENT AND COOPERATIVES	72	119,283,525.53	127,520,587.89	8,237,062.36
	OYO STATE COUNCIL FOR ARTS AND CULTURE	73	45,917,885.42	58,406,180.42	12,488,295.00
	MINISTRY OF PUBLIC WORKS, INFRASTRUCTURE AND TRANSPORT	74	517,875,868.70	414,351,221.24	(103,524,647.46)
	MINISTRY OF LANDS, HOUSING & URBAN DEVELOPMENT	75	476,757,310.12	504,351,221.24	27,593,911.12
	OFFICE OF THE SURVEYOR-GENERAL	76	42,687,099.40	41,647,777.59	(1,039,321.81)
	BUREAU OF STATISTICS	77	58,270,289.93	58,295,683.59	25,393.66
	MINISTRY OF FINANCE	79	1,554,390,410.38	1,666,577,220.24	112,186,809.86
	SUB-TOTAL		4,140,976,198.06	4,707,811,448.14	566,835,250.08
	LAW AND JUSTICE SECTOR	Note	Actual 2021	Budget 2021	Variance
	MINISTRY OF JUSTICE	80	232,563,409.26	205,168,797.27	(27,394,611.99)
	THE JUDICIARY, HIGH COURT OF JUSTICE	81	1,708,423,170.34	2,336,250,000.00	627,826,829.66
	JUDICIAL SERVICE COMMISSION	82	45,079,880.03	100,886,759.57	55,806,879.54
	OYO STATE CUSTOMARY COURT OF APPEAL	82Ci	425,522,633.33	393,750,000.00	(31,772,633.33)
	SUB-TOTAL			3,036,055,556.84	

		2,411,589,092.96		624,466,463.88
SOCIAL SECTOR	Note	Actual 2021	Budget 2021	Variance
MINISTRY OF EDUCATION, SCIENCE AND TECHNOLOGY	83	1,024,425,886.05	906,448,818.50	(117,977,067.55)
AGENCY FOR ADULT AND NON-FORMAL EDUCATION	83Ci	23,679,361.19	21,877,239.96	(1,802,121.23)
POST PRIMARY SCHOOLS TEACHING SERVICE COMMISSION	84	22,035,059,876.23	24,550,000,000.00	2,514,940,123.77
OYO STATE LIBRARY BOARD	85	63,855,139.50	65,438,535.58	1,583,396.08
STATE UNIVERSAL BASIC EDUCATION BOARD	86	116,731,521.79	119,630,787.17	2,899,265.38
BOARD FOR TECHNICAL & VOCATIONAL EDUCATION	87	169,960,192.99	166,160,090.12	(3,800,102.87)
MINISTRY OF HEALTH	88	326,350,922.36	330,921,444.17	4,570,521.81
OYO STATE HOSPITALS' MANAGEMENT BOARD	89	6,017,931,086.69	7,000,000,000.00	982,068,913.31
OYO STATE PRIMARY HEALTH CARE BOARD	90	71,620,143.18	75,075,582.63	3,455,439.45
OYO STATE COLLEGE OF NURSING AND MIDWIFERY	91	181,408,197.87	215,710,978.49	34,302,780.62
OYO STATE COLLEGE OF HEALTH SCIENCE AND TECHNOLOGY	92	107,002,962.47	137,130,847.25	30,127,884.78
OYO STATE HEALTH INSURANCE AGENCY	93	28,526,423.31	23,165,988.85	(5,360,434.46)

MINISTRY OF WOMEN AFFAIRS, COMMUNITY DEV, SOCIAL				
WELFARE & POVERTY ALLEVIATION	94	142,775,432.01	157,452,842.03	14,677,410.02
MINISTRY OF ENVIRONMENT AND NATURAL RESOURCES	95	314,094,531.35	224,294,326.77	(89,800,204.58)
		507,686,260.55		
MINISTRY OF YOUTH AND SPORTS	97		324,146,241.08	(183,540,019.47)
AGENCY FOR YOUTH DEVELOPMENT	98	42,328,634.76	41,283,917.10	(1,044,717.66)
OYO STATE SPORTS COUNCIL	99	291,423,090.31	334,475,939.77	43,052,849.46
SUB-TOTAL		31,464,859,662.61	34,693,213,579.47	3,228,353,916.86
TOTAL PERSONNEL COST		40,423,203,856.74	45,019,085,653.89	4,595,881,797.15
B- Salaries directly charged to CRF( included in Note 4A above)	Note	Actual 2021	Budget 2021	Variance
	INOLE	Actual 2021	Duuget 2021	v al lance
List of Parastatals and Agencies:				
CONSOLIDATED REVENUE FUND CHARGES-SALARIES		88,007,424.15	90,000,000.00	1,992,575.85
TOTAL		88,007,424.15	90,000,000.00	1,992,575.85
TOTAL A+B		40,511,211,280.89	45,109,085,653.89	4,597,874,373.00

NO.6					
(SPL Note					
ii)	OVERHEAD COSTS	Note	Actual 2021	Budget 2021	Variance

ADMINISTRATION SECTOR				
OFFICE OF THE EXECUTIVE GOVERNOR	50	4,773,339,760.66	4,911,334,562.00	137,994,801.34
STATE EMERGENCY MANAGEMENT AUTHORITY	50	5,438,711.80	15,075,000.00	9,636,288.20
BUREAU OF PUBLIC PROCUREMENT	50	59,734,752.50	150,000,000.00	90,265,247.50
YESSO WORLD-BANK ASSISTED PROGRAMME	50		5,000,000.00	5,000,000.00
PUBLIC CORPORATION COMMISSION	50	3,019,435.69	10,000,000.00	6,980,564.31
OYO STATE SIGNAGE AND ADVERTISEMENT AGENCY	50	12,862,165.79	30,000,000.00	17,137,834.21
OYO STATE MINERAL DEVELOPMENT AGENCY	50	10,004,039.81	20,000,000.00	9,995,960.19
OYO STATE AGENCY FOR THE CONTROL OF AIDS	50	19,046,184.00	50,000,000.00	30,953,816.00
MINISTRY OF SPECIAL DUTIES	50	266,523,758.74	300,000,000.00	33,476,241.26
OYO STATE GAMING BOARD	50	9,492,698.36	61,615,000.00	52,122,301.64
OYO STATE FIRE SERVICES AGENCY	50	16,746,684.00	65,000,000.00	48,253,316.00
OYO STATE SECURITY NETWORK AGENCY AND AMOTEKUN CORPS	50	42,854,720.00	113,000,000.00	70,145,280.00
OFFICE OF THE HEAD OF SERVICE	51	120,986,475.27	150,000,000.00	29,013,524.73
MINISTRY OF ESTABLISHMENTS AND TRAINING	51C	45,058,654.91	100,000,000.00	54,941,345.09
OYO STATE HOUSE OF ASSEMBLY	52	1,409,548,171.09	1,802,350,000.00	392,801,828.91

HOUSE OF ASSEMBLY SERVICE COMMISSION	53	36,688,152.16	70,000,000.00	33,311,847.84
		, ,	, ,	, ,
OYO STATE PENSIONS' BOARD	54	6,109,120.45	10,000,000.00	3,890,879.55
MINISTRY OF INFORMATION, CULTURE AND TOURISM	55	32,561,636.66	55,000,000.00	22,438,363.34
OYO STATE GOVERNMENT PRINTING PRESS	56	3,348,168.55	6,000,000.00	2,651,831.45
OFFICE OF THE AUDITOR-GENERAL (STATE)	57	16,454,311.29	35,000,000.00	18,545,688.71
OFFICE OF THE AUDITOR-GENERAL (LOCAL GOVERNMENTS)	58	8,675,793.50	15,000,000.00	6,324,206.50
CIVIL SERVICE COMMISSION	59	17,111,955.99	54,000,000.00	36,888,044.01
MINISTRY OF LOCAL GOVERNMENT AND CHIEFTAINCY MATTERS	60	9,797,905.41	28,050,000.00	18,252,094.59
SIMEON ADEBO STAFF DEVELOPMENT CENTRE	61	5,796,108.50	10,000,000.00	4,203,891.50
OYO STATE INDEPENDENT ELECTORAL COMMISSION	62	716,688,806.52	1,025,000,000.00	308,311,193.48
OYO STATE INVESTMENT PROMOTION AND PUBLIC PRIVATE PARTNERSHIPS AGENCY	63	16,050,150.72	150,000,000.00	133,949,849.28
SUB-TOTAL		7,663,938,322.37	9,241,424,562.00	1,577,486,239.63
	<b>NT</b>			<b>.</b>
ECONOMIC SECTOR	Note	Actual 2021	Budget 2021	Variance
OYO STATE RURAL ELECTRIFICATION BOARD	64	4,838,260.46	10,000,000.00	5,161,739.54
OYO STATE TRAFFIC MANAGEMENT AUTHORITY	65	32,436,461.78	100,000,000.00	67,563,538.22

	STRY OF AGRICULTURE NATURAL RESOURCES & RURAL ELOPMENT	66	32,583,932.56	70,000,000.00	37,416,067.44
		00	32,303,732.30	70,000,000.00	57,410,007.44
OYO	STATE TREE CROPS DEVELOPMENT UNIT	66Ci	1,596,762.50	3,000,000.00	1,403,237.50
AGR	ICULTURAL CREDIT CORPORATION OF OYO STATE	67	6,047,840.09	47,000,000.00	40,952,159.91
OYO	STATE AGRICBUSINESS DEVELOPMENT AGENCY	68	14,289,897.86	120,000,000.00	105,710,102.14
MINI	STRY OF BUDGET & ECONOMIC PLANNING	69	61,805,611.70	190,000,000.00	128,194,388.30
OFFI	CE OF THE ACCOUNTANT-GENERAL	70	49,423,683.73	60,000,000.00	10,576,316.27
ОУО	STATE INTERNAL REVENUE	71	94,692,894.40	150,000,000.00	55,307,105.60
MINI	STRY OF TRADE, INVESTMENT AND COOPERATIVES	72	11,976,535.68	30,000,000.00	18,023,464.32
ΟΥΟ	STATE COUNCIL FOR ARTS AND CULTURE	73	6,416,002.84	13,000,000.00	6,583,997.16
	STRY OF PUBLIC WORKS, INFRASTRUCTURE AND		- , - ,		
	NSPORT	74	49,013,016.07	140,000,000.00	90,986,983.93
OYO	STATE ROAD MAINTENANCE AGENCY	74Ci	4,186,146.80	60,000,000.00	55,813,853.20
MINI	STRY OF LANDS, HOUSING & URBAN DEVELOPMENT	75	30,192,642.50	40,000,000.00	9,807,357.50
OFFI	CE OF THE SURVEYOR-GENERAL	76	9,117,028.10	13,000,000.00	3,882,971.90
				20.000.000.00	
BUR	EAU OF STATISTIC	77	6,535,376.31	30,000,000.00	23,464,623.69
ОУО	STATE TOURISM BOARD	78	3,033,908.00	7,500,000.00	4,466,092.00

MINISTRY OF FINANCE	79	6,518,452,497.95	12,396,436,158.00	5,877,983,660.05
MINISTRY OF ENERGY & MINERAL RESOURCES	64Ci	251,910,936.47	390,000,000.00	138,089,063.53
SOLID WASTE MANAGEMENT AUTHORITY	95CI	555,851,766.00	1,190,000,000.00	634,148,234.00
 SUB-TOTAL		7,744,401,201.80	15,059,936,158.00	7,315,534,956.20
 LAW AND JUSTICE SECTOR	Note	Actual 2021	Budget 2021	Variance
MINISTRY OF JUSTICE	80	223,346,015.42	350,000,000.00	126,653,984.58
OYO STATE CUSTOMARY COURT OF APPEAL	81Ci	0.00	120,000,000.00	120,000,000.00
MULTI-DOOR COURT HOUSE.			60,000,000.00	60,000,000.00
JUDICIAL SERVICE COMMISSION	82	4,633,716.98	7,000,000.00	2,366,283.02
SUB - TOTAL		227,979,732.40	537,000,000.00	309,020,267.60
SOCIAL SECTOR	Note	Actual 2021	Budget 2021	Variance
MINISTRY OF EDUCATION, SCIENCE AND TECHNOLOGY	83	238,525,103.91	340,000,000.00	101,474,896.09
AGENCY FOR ADULT AND NON-FORMAL EDUCATION	83Ci	9,929,817.16	15,000,000.00	5,070,182.84
OYO STATE SCHOLARSHIP BOARD	83Di	712,000.00	844,500,000.00	843,788,000.00
POST PRIMARY SCHOOLS TEACHING SERVICE COMMISSION	84	1,305,127,251.93	3,060,000,000.00	1,754,872,748.07

OYO STATE LIBRARY BOARD	85	9,327,868.58	15,000,000.00	5,672,131.43
		,,,,,,,,,,,,,,,,,,,,,,,,,,,,,,,,,,,,,,,	15,000,000.00	5,072,101.15
STATE UNIVERSAL BASIC EDUCATION BOARD (SUBEB)	86	185,704,213.31	384,000,000.00	198,295,786.69
BOARD FOR TECHNICAL & VOCATIONAL EDUCATION	87	12,167,160.38	15,000,000.00	2,832,839.62
MINISTRY OF HEALTH	88	36,382,151.27	50,000,000.00	13,617,848.73
OYO STATE HOSPITALS' MANAGEMENT BOARD	89	53,412,434.37	150,000,000.00	96,587,565.63
OYO STATE PRIMARY HEALTH CARE BOARD	90	3,439,275.23	100,000,000.00	96,560,724.77
OYO STATE COLLEGE OF NURSING AND MIDWIFERY	91	4,272,191.35	70,000,000.00	65,727,808.65
OYO STATE COLLEGE OF HEALTH SCIENCE AND TECHNOLOGY	92	390,000.00	35,000,000.00	34,610,000.00
OYO STATE HEALTH INSURANCE AGENCY	93	704,441.50	20,000,000.00	19,295,558.50
			, ,	, , ,
MINISTRY OF WOMEN AFFAIRS, COMMUNITY DEV, SOCIAL				
WELFARE & POVERTY ALLEVIATION	94	90,849,957.50	250,000,000.00	159,150,042.50
MINISTRY OF ENVIRONMENT AND NATURAL RESOURCES	95	147,698,742.14	150,000,000.00	2,301,257.86
OYO STATE RURAL WATER SUPPLY AND SANITATION AGENCY	96	2,468,942.00	10,000,000.00	7,531,058.00
MINISTRY OF YOUTH AND SPORTS	97	20,057,781.08	278,000,000.00	257,942,218.92
			, ,	
AGENCY FOR YOUTH DEVELOPMENT	98	14,955,975.62	24,000,000.00	9,044,024.38
OYO STATE SPORTS COUNCIL	99		42,000,000.00	

	26,634,302.05		15,365,697.95
SUB-TOTAL	2,162,759,609.38	5,852,500,000.00	3,689,740,390.63
Total Overhead Costs	17,799,078,865.95	30,690,860,720.00	12,891,781,854.06

NO.7(SPL Note iii)	CONSOLIDATED REVENUE FUND CHARGES (Incl. Service Wide Votes)	Note	Actual 2021	Budget 2021	Variance
	PENSION AND GRATUITY-CIVILIAN				-
	PENSION AND GRATUITY-JUDICIARY	82	178,911,090.73	240,000,000.00	61,088,909.27
	PENSION AND GRATUITY-PARASTATALS	51,51ci,54,79 (i,ii,iii,iv,viii)	14,921,536,668.44	17,605,000,000.00	2,683,463,331.56
	SERVICE WIDE VOTE	50 &79 (v,vi & vii)	28,638,958,258.44	29,000,000,000.00	361,041,741.56
	Total Consolidated Revenue Fund Charges		43,739,406,017.61	46,845,000,000.00	3,105,593,982.39

NO.8 (SPL vii)	SUBVENTION TO PARASTATALS (According to Sector-List ) ADMINISTRATION SECTOR	Note	Actual 2021	Budget 2021	Variance
	ADMINISTRATION SECTOR				
	BROADCASTING CORPORATION OF OYO STATE		356,691,409.18	381,736,374.46	25,044,965.28
	ECONOMIC SECTOR				
	HOUSING CORPORATION OF OYO STATE		110,002,668.86	250,000,000.02	139,997,331.16
	WATER CORPORATION OF OYO STATE		332,654,211.52	345,000,000.00	

			12,345,788.48
SOCIAL SECTOR			
SUCIAL SECTOR			
THE POLYTECHNIC, IBADAN	3,097,015,673.52	3,550,765,110.00	453,749,436.48
OKE-OGUN POLYTECHNIC SAKI	958,387,596.47	1,113,451,955.00	155,064,358.53
ADESEUN OGUNDOYIN POLYTECHNIC ERUWA	800,640,227.22	923,989,660.00	123,349,432.78
		, ,	, ,
EMMANUEL ALAYANDE COLLEGE OF EDUCATION, OYO	2,918,574,786.81	3,439,636,322.00	521,061,535.19
OYO STATE COLLEGE OF AGRICULTURE, IGBOORA	1,193,644,350.96	1,412,416,489.00	218,772,138.04
LADOKE AKINTOLA UNIVERSITY OF TECHNOLOGY, OGBOMOSHO	4,067,842,000.28	5,125,605,000.00	1,057,762,999.72
LADOKE AKINTOLA UNIVERSITY TEACHING HOSPITAL, OGBOMOSHO	2,239,953,206.10	2,900,000,000.00	660,046,793.90
	2,237,733,200.10	2,700,000,000.00	000,010,793.90
OYO STATE COLLEGE OF EDUCATION, LANLATE	1,056,328,904.31	1,115,134,280.00	58,805,375.69
Total Subvention to Parastatals	17,131,735,035.23	20,557,735,190.48	3,426,000,155.25

	TRANSFER TO CAPITAL DEVELOPMENT FUND (According to				
NO.9	Sectors)	Note	Actual 2021	Budget 2021	Variance
	LIST OF MDA: ADMINISTRATIVE SECTOR	Stat.No3	17,841,877,701.27		
	LIST OF MDA: ECONOMIC SECTOR		17,841,877,701.27		
	LIST OF MDA: LAW AND JUSTICE SECTOR		17,841,877,701.27		
	LIST OF MDA: SECTOR SECTOR		17,841,877,701.27		
	Total Transfer to Capital Development Fund				

			71,367,510,805.09		
NO.10	DETAILS OF AID & GRANTS RECEIVED	Note	Actual 2021	Budget 2021	Variance
	BILATERAL				
	MULTI LATERAL	Ref. to SPL iv	793,977,343.29	4,500,000,000.00	(3,706,022,656.71)
	Total Details of Aid & Grants Received		793,977,343.29	4,500,000,000.00	(3,706,022,656.71)
NO.11 (SPL Note					
ii)	Sectors)	Note	Actual 2021	Budget 2021	Variance
	ADMINISTRATION SECTOR				
	OFFICE OF THE EXECUTIVE GOVERNOR	50B	6,469,562,545.46	17,865,000,000.00	11,395,437,454.54
	PUBLIC CORPORATION COMMISSION	50B	374,637.50	14,600,000.00	14,225,362.50
	STATE OPERATION COORDINATING UNIT (SOCU) YESS-O WORLD BANK ASSISTED PROGRAMME	50B	0.00	45,000,000.00	45,000,000.00
	STATE EMERGENCY MANAGEMENT AGENCY (SEMA)	50B	0.00	190,000,000.00	190,000,000.00
	BUREAU OF PUBLIC PROCUREMENT	50B	0.00	40,000,000.00	40,000,000.00
	OYO STATE MINERAL DEVELOPMENT AGENCY	50B	49,011,774.82	114,000,000.00	64,988,225.18
	IBADAN URBAN FLOOD MANAGEMENT PROJECT (IUFMP)	50B	0.00	20,250,000,000.00	0.00
	MINISTRY OF SPECIAL DUTIES	50B	269,825.00	40,000,000.00	39,730,175.00
	OYO STATE AGENCY FOR THE CONTROL OF AIDS	50B	3,400,000.00	160,000,000.00	156,600,000.00

OYO STATE SIGNAGE AND ADVERTISING AGENCY (OYSAA)	50B	13,684,733.05	70,000,000.00	56,315,266.95
OYO STATE GAMING BOARD	50B	41,555,161.19	98,340,000.00	56,784,838.81
OYO STATE FIRE SERVICES AGENCY	50B	132,820,988.25	900,000,000.00	767,179,011.75
OYO STATE SECURITY NETWORK AGENCY AND AMOTEKUN CORPS	50B	0.00	350,000,000.00	350,000,000.00
OFFICE OF THE HEAD OF SERVICE	51B	707,572.00	80,000,000.00	79,292,428.00
MINISTRY OF ESTABLISHMENTS AND TRAINING	51Cii	2,844,988.18	40,000,000.00	37,155,011.82
OYO STATE HOUSE OF ASSEMBLY	52B	342,627,380.00	2,505,000,000.00	2,162,372,620.00
HOUSE OF ASSEMBLY SERVICE COMMISSION	53B	19,464,791.80	65,000,000.00	45,535,208.20
OYO STATE PENSIONS' BOARD	54B	0.00	10,000,000.00	10,000,000.00
MINISTRY OF INFORMATION, CULTURE AND TOURISM	55B	22,815,193.50	75,000,000.00	52,184,806.50
OYO STATE GOVERNMENT PRINTING PRESS	56B	0.00	80,000,000.00	80,000,000.00
OFFICE OF THE AUDITOR GENERAL (STATE)	57B	1,247,265.00	30,000,000.00	28,752,735.00
OFFICE OF THE AUDITOR GENERAL (L/GOVT.)	58B	1,501,872.00	50,000,000.00	48,498,128.00
CIVIL SERVICE COMMISSION	59B	5,995,497.25	30,000,000.00	24,004,502.75
MINISTRY OF LOCAL GOVERNMENT AND CHIEFTAINCY MATTERS	60B	2,166,380.50	30,000,000.00	27,833,619.50
SIMEON ADEBO STAFF DEVELOPMENT CENTRE	61B		20,000,000.00	

		1,805,457.50		18,194,542.50
OYO STATE INDEPENDENT ELECTORAL COMMISSION	62B	301,000,000.00	350,000,000.00	49,000,000.00
OYO STATE INVESTMENT PROMOTION AND PUBLIC PRIVATE PARTNERSHIPS AGENCY	63B	1,165,700,428.67	4,785,000,000.00	3,619,299,571.33
SUB - TOTAL		8,578,556,491.67	48,286,940,000.00	39,708,383,508.33
ECONOMIC SECTOR	Note	Actual 2021	Budget 2021	Variance
OYO STATE RURAL ELECTRIFICATION BOARD	64B	43,890,458.53	453,000,000.00	409,109,541.47
MINISTRY OF ENERGY & MINERAL RESOURCES	64Cii	1,497,724,624.09	4,000,000,000.00	2,502,275,375.91
OYO STATE ROAD TRAFFIC MANAGEMENT AUTHORITY	65B	390,332.50	380,000,000.00	379,609,667.50
MINISTRY OF AGRICULTURE, NATURAL RESOURCES & RURAL DEVELOPMENT	66B	40,681,999.52	800,000,000.00	759,318,000.48
OYO STATE TREE CROPS DEVELOPMENT UNIT	66Cii	209,625.00	30,230,000.00	30,020,375.00
AGRICULTURAL CREDIT CORPORATION OF OYO STATE	67B	187,050	2,061,000,000.00	2,060,812,950.00
OYO STATE AGRICBUSINESS DEVELOPMENT AGENCY	68B	315,867,971.75	5,500,000,000.00	5,184,132,028.25
MINISTRY OF BUDGET & ECONOMIC PLANNING	69B	42,328,929.78	1,324,400,000.00	1,282,071,070.22
OFFICE OF THE ACCOUNTANT-GENERAL	70B	_	50,000,000.00	50,000,000.00
OYO STATE INTERNAL REVENUE	71B	31,045,999.99	125,000,000.00	93,954,000.01

MINISTRY OF TRADE, INVESTMENT AND COOPERATIVES	72B	47,642,459.81	150,000,000.00	102,357,540.19
OYO STATE COUNCIL FOR ARTS AND CULTURE	73B	1,975,854.15	40,000,000.00	38,024,145.85
MINISTRY OF PUBLIC WORKS, INFRASTRUCTURE AND TRANSPORT	74B	43,140,728,887.96	86,000,000,000.00	42,859,271,112.04
OYO STATE PUBLIC WORKS	74Cii	137,500,000.00	3,450,000,000.00	3,312,500,000.00
MINISTRY OF LANDS, HOUSING & URBAN DEVELOPMENT	75B	26,216,728.00	540,000,000.00	513,783,272.00
OFFICE OF THE SURVEYOR- GENERAL	76B	11,095,469.75	40,000,000.00	28,904,530.25
OYO STATE BUREAU OF STATISTICS	77B	_	80,000,000.00	80,000,000.00
OYO STATE TOURISM BOARD	78B	189,963.00	30,000,000.00	29,810,037.00
MINISTRY OF FINANCE	79B	1,827,456,623.34	9,900,383,947.41	8,072,927,324.07
SOLID WASTE MANAGEMENT AUTHORITY	95CI	1,270,045.60	250,000,000.00	248,729,954.40
SUB - TOTAL		47,166,403,022.77	115,204,013,947.41	68,037,610,924.64
LAW AND JUSTICE SECTOR	Note	Actual 2021	Budget 2021	Variance
MINISTRY OF JUSTICE	80B	18,162,754.04	135,500,000.00	117,337,245.96
JUDICIAL SERVICE COMMISSION	82B	1,402,032.00	140,000,000.00	138,597,968.00
OYO STATE CUSTOMARY COURT OF APPEAL	82Cii	0.00	50,000,000.00	50,000,000.00
MULTI-DOOR COURT HOUSE.			40,000,000.00	40,000,000.00
SUB - TOTAL			365,500,000.00	345,935,213.96

		19,564,786.04		
SOCIAL SECTOR	Note	Actual 2021	Budget 2021	Variance
MINISTRY OF EDUCATION, SCIENCE AND TECHNOLOGY	83B	955,489,566.24	2,400,000,000.00	1,444,510,433.76
AGENCY FOR ADULT AND NON-FORMAL EDUCATION	<b>83</b> Cii	1,099,745.00	20,000,000.00	18,900,255.00
OYO STATE SCHOLARSHIP BOARD	83Dii	0.00	5,000,000.00	5,000,000.00
POST PRIMARY SCHOOLS TEACHING SERVICE COMMISSION	84B	376,787.50	110,000,000.00	109,623,212.50
OYO STATE LIBRARY BOARD	85B	2,336,397.50	150,000,000.00	147,663,602.50
STATE UNIVERSAL BASIC EDUCATION BOARD	86B	4,447,661.32	3,141,329,348.22	3,136,881,686.90
BOARD FOR TECHNICAL AND VOCATIONAL EDUCATION	87B	5,762,707.50	650,000,000.00	644,237,292.50
MINISTRY OF HEALTH	88B	1,514,503,135.03	1,200,000,000.00	(314,503,135.03)
OYO STATE HOSPITALS' MANAGEMENT BOARD	89B	_	110,000,000.00	110,000,000.00
OYO STATE PRIMARY HEALTH CARE BOARD	90B	29,145,490.00	412,000,000.00	382,854,510.00
OYO STATE COLLEGE OF NURSING AND MIDWIFERY	91B	0.00	84,000,000.00	84,000,000.00
OYO STATE COLLEGE OF HEALTH SCIENCE AND TECHNOLOGY	92B	0.00	70,500,000.00	70,500,000.00
OYO STATE HEALTH INSURANCE AGENCY	93B	0.00	40,000,000.00	40,000,000.00

MINISTRY OF WOMEN AFFAIRS, COMMUNITY DEVELOPMENT, SOCIAL WELFARE & POVERTY ALLEVIATION	94B	182,750.00	72,000,000.00	71,817,250.00
MINISTRY OF ENVIRONMENT AND NATURAL RESOURCES	95B	1,397,465.60	100,000,000.00	98,602,534.40
OYO STATE RURAL WATER SUPPLY AND SANITATION AGENCY	96B	48,768,555.50	663,000,000.00	614,231,444.50
MINISTRY OF YOUTH & SPORTS	97B	2,019,358,784.88	2,240,000,000.00	220,641,215.12
AGENCY FOR YOUTH DEVELOPMENT	98B	19,816,204.52	114,000,000.00	94,183,795.48
OYO STATE SPORTS COUNCIL	99B	200,725.00	30,000,000.00	29,799,275.00
SUB - TOTAL		4,602,885,975.59	11,611,829,348.22	7,008,943,372.63
Total Details of Capital Expenditures		60,367,410,276.07	175,468,283,295.63	115,100,873,019.56
B - DETAILS OF CAPITAL EXPENDITURES OF PARASTATALS (Included in 11A`above)	Note	Actual 2021	Budget 2021	Variance
ADMINISTRATIVE SECTOR				
BROADCASTING CORPORATION OF OYO STATE	79B	28,400,322.45	150,000,000.00	121,599,677.55
ECONOMIC SECTOR				
HOUSING CORPORATION OF OYO STATE	79B		1,900,000,000.00	1,900,000,000.00
WATER CORPORATION OF OYO STATE	79B	468,713,179.50	2,000,000,000.00	1,531,286,820.50

 LAW AND JUSTICE SECTOR				
SOCIAL SECTOR				
THE POLYTECHNIC, IBADAN	79B		120,000,000.00	120,000,000.00
OKE-OGUN POLYTECHNIC, SAKI	79B		36,000,000.00	36,000,000.00
ADESEUN OGUNDOYIN POLYTECHNIC, ERUWA	79B		36,000,000.00	36,000,000.00
EMMANUEL ALAYANDE COLLEGE OF EDUCATION, OYO	79B		60,000,000.00	60,000,000.00
OYO STATE COLLEGE OF AGRICULTURE, IGBOORA	79B		36,000,000.00	36,000,000.00
LADOKE AKINTOLA UNIVERSITY OF TECH. OGBOMOSO	79B		54,000,000.00	54,000,000.00
TECHNICAL UNIVERSITY, IBADAN	79B		250,000,000.00	250,000,000.00
LAUTECH TEACHING HOSPITAL, OGBOMOSO	79B		93,000,000.00	93,000,000.00
OYO STATE COLLEGE OF EDUCATION, LANLATE	79B	20,000,000.00	36,000,000.00	20,000,000.00
Total Details of Capital Expenditures of Parastatals		517,113,501.95	4,771,000,000.00	4,253,886,498.05

NO.12	CLOSING BOOK BALANCES OF OTHER FUNDS OF THE GOVERNMENT	Note	Amount 2021	Amount 2020
	FIXED DEPOSIT/CURRENT ACCOUNT BALANCES	Ref. to Spl Note XI	422,100,813.59	427,711,485.94
			422,100,813.59	427,711,485.94
NO.15	INVESTMENTS	Note	Amount 2021	Amount 2020
	INVESTMENTS IN QUOTED COMPANIES	Ref. to SPL V	3,900.00	4,065.00
	INVESTMENTS IN UNQUOTED COMPANIES		0.00	0.00
	LOANS TO GOVERNMENT COMPANIES		0.00	0.00
	LOANS TO OTHER GOVERNMENT		0.00	0.00
	Total Investments		3,900.00	4,065.00
NO.16	LIST OF OUTSTANDING IMPRESTS	Note	Amount 2021	Amount 2020
NO.16	LIST OF OUTSTANDING IMPRESTS LIST OF MDA: ECONOMIC SECTOR	Note	Amount 2021	Amount 2020
NO.16		Note Ref. to SPL XI	Amount 2021 120,543,523.60	Amount 2020 215,363,523.66
NO.16	LIST OF MDA: ECONOMIC SECTOR			
	LIST OF MDA: ECONOMIC SECTOR OFFICE OF THE ACCOUNTANT-GENERAL Total Outstanding Imprests	Ref. to SPL XI	120,543,523.60 120,543,523.60	215,363,523.66 215,363,523.66
NO.16	LIST OF MDA: ECONOMIC SECTOR OFFICE OF THE ACCOUNTANT-GENERAL		120,543,523.60	215,363,523.66

Total Outstanding Advances	3,526,709,328.86	2,785,809,540.14

NO.18	REVOLVING LOAN ACCOUNT	Note				
	LIST THE LOANS	(Ref. to SPL Note vi)	Balance as at 31/12/2021	Additional Loan	Loan Paid Back	Balance as at 31/12/2020
	LOAN 1 (CAR LOAN STAFF)		161,830,694.67	220,000,000.00	499,087,908.76	59,396,155.47
	LOAN 2 (CAR LOAN TEACHERS)		71,531,059.17	165,000,000.00	299,450,200.16	139,728,474.77
	LOAN 3 (HOUSING LOAN STAFF)		127,225,895.77		84,934,694.76	187,549,107.68
	LOAN 4 (HOUSING LOAN TEACHERS)		26,463,946.92	0.00	22,614,632.98	58,837,446.92
	LOAN 5 (OTHERS)		978,451,340.70	0.00	0.00	969,693,726.59
	LOAN 6 (ACCOSS)		3,282,986.85	0.00	23,350,745.03	8,731,317.76
	Total		1,368,785,924.08	385,000,000.00	929,438,181.69	1,423,936,229.19

NO.19	EXTERNAL LOANS:STATES / LGC					
	LIST THE LOANS	Note	Balance as at 31/12/2021	Additional Loan	Loan Paid Back	Balance as at 31/12/2020
	EXTERNAL LOANS	Ref. to SPL X	35,214,673,769.29	3,374,179,542.17	4,694,374,377.06	31,806,088,350.37
	Total		35,214,673,769.29	3,374,179,542.17	4,694,374,377.06	31,806,088,350.37

NO.20	FGN / STATES / LGC BONDS & TREASURY BONDS & OTHERS					
	LIST THE LOANS	Note	Balance as at 31/12/2021	Additional Loan	Loan Paid Back	Balance as at 31/12/2020
	DRAW DOWN ACCOUNTS	Ref. to SPL X	2,289,210,883.76	0.00	399,999,999.96	2,490,081,303.01
	FOREIGN LOANS		0.00	0.00	4,694,374,377.06	399,651,740.00
	OTHERS		0.00	0.00	6,167,739,504.36	0.00
	Total		2,289,210,883.76	0.00	11,262,113,881.38	2,889,733,043.01

NO.24	INTERNAL LOANS FROM OTHER FUNDS						
			Balance as at	Additional		Interest	Balance as at
	LIST THE LOANS	Note	31/12/2021	Loan	Loan Paid Back	Repayment	31/12/2020
		(Ref. to SPL NOTES					
		<b>X</b> )					
	STATE BOND		0.00	0.00	385374938.24	14,276,801.79	0.00
	SALARY BAIL						
	OUT		15,391,358,884.90	0.00	235,377,756.65	698,828,287.18	15,664,950,519.95
	COOMERCIAL						
	BANK LOAN						
	RESTRUCTURED						
	INTO FGN		8,280,122,306.64	0.00	204,512,374.63	1,244,740,245.97	8,484,634,681.26
	EXCESS CRUDE						
	OIL BACKED						
	LOAN A/C		8,985,324,653.87	0.00	132,009,147.76	407,826,425.75	9,138,765,654.81

(HERITAGE BANK)					
ACCESS BANK- UBEC-SUBEB					
COUNTERPART					
FUND (2014-2017)	1,759,595,814.68	0.00	1,189,717,615.39	362,804,606.40	2,949,313,430.07
FCMB -UBEC-					
SUBEB					
COUNTERPART					
FUND (2020)	1,129,603,348.49	0.00	381,061,325.77	54,758,061.83	-
ACCESS BANK-					
BUDGET					
SUPPORT					
FACILITY (BSF)	15,498,906,447.29	0.00	929,448,706.50	0.00	17,520,117,752.72
COMMERCIAL					
AGRIC CREDIT	4 010 071 770 00	0.00	1 152 154 272 00		5 0 7 2 0 2 4 0 4 2 0 0
 SCHEME (FBN)	4,819,871,770.00	0.00	1,153,154,273.99	490,774,715.76	5,973,026,043.99
COVID-19					
HEALTH	2 0 0 0 15 5 6 6 21	0.00	66 920 055 57	74 295 702 60	
INTERVENTION DIFFERENCIATED	2,060,015,566.31	0.00	66,829,955.57	74,385,703.62	-
CASH RESERVES					
REQUIREMENT					
(DCRR)	50,000,000,000.00	0.00	- -	750,000,000.00	_
		0.00		750,000,000.00	
TOTAL	107,924,798,792.18	0.00	4,677,486,094.50	4,098,394,848.30	59,730,808,082.80

NO.26	CONTINGENT LIABILITES AS AT YEAR END	Note	Amount 2021	Amount 2020	
	E.G.				List All the Contigent Liabilities
	PENSION AND GRATUITY DUE	(Ref. to SPL NOTE X)	29,935,642,098.27	29,125,589,895.59	
	OUTSTANDING CONTRACTORS LIABILITIES (ACCORDING TO MDA)		4,338,068,360.63	5,259,949,489.82	
	PENDING LITIGATIONS ( ACCORDING TO MDA)		106,468,643.85	106,468,643.85	
	OTHER DEBTS		12,845,000.00	-	
	Total Contigent Liabilities		34,393,024,102.75	34,492,008,029.26	

# NOTES

#### i-xi SUPPLEMENTARY NOTES (i-xi) TO THE GENERAL PURPOSE FINANCIAL STATEMENTS FOR THE YEAR ENDED 31ST DECEMBER, 2021 - CONTD 2021 GOVERNMENT SHARE OF STATUTORY REVENUE (FAAC)

NOTES			STATUTORT REVENCE (TARC)			
i	MONTHS	Α	Bi	Bii	B=(Bi+Bii)	
			Deduction at Source (Foreign Loans Deductions	Deduction at		GROSS STATUTORY ALLOCATION
		Net Receipt	from FAAC)	Source (others)	Sub Total	Total (A+B)
		#	#	#	#	#
	JANUARY	1,942,304,275.17	378,715,895.86	521,165,053.94	899,880,949.80	2,842,185,224.97
	FEBRUARY	2,195,053,587.81	359,936,332.60	521,165,053.94	881,101,386.54	3,076,154,974.35
	MARCH	1,731,598,910.66	359,936,332.60	593,516,754.48	953,453,087.08	2,685,051,997.74
	APRIL	1,779,760,859.47	359,936,332.60	641,183,683.88	1,001,120,016.48	2,780,880,875.95
	MAY	2,202,451,213.17	359,936,332.60	550,209,200.47	910,145,533.07	3,112,596,746.24
	JUNE	1,736,263,812.58	359,936,332.60	537,299,395.53	897,235,728.13	2,633,499,540.71
	JULY	2,884,255,806.01	359,936,332.60	980,764,695.96	1,340,701,028.56	4,224,956,834.57
	AUGUST	3,109,733,914.89	359,936,332.60	1,016,033,954.46	1,375,970,287.06	4,485,704,201.95
	SEPTEMBER	1,998,331,611.31	449,026,038.25	1,099,695,817.49	1,548,721,855.74	3,547,053,467.05
	OCTOBER	2,565,568,113.43	449,026,038.25	1,126,128,738.49	1,575,154,776.74	4,140,722,890.17
	NOVEMBER	432,524,228.78	449,026,038.25			2,708,654,495.47

					1,827,104,228.44	2,276,130,266.69	
	DECEMBER	1,181,579,746.64		449,026,038.25	1,847,847,304.30	2,296,873,342.55	3,478,453,089.19
	TOTAL	23,759,426,079.92	4,694,374,377.06		11,262,113,881.38	15,956,488,258.44	39,715,914,338.36

## \*# 39,715,914,338.36 WAS ACTUAL GROSS STATUTORY ALLOCATION,

Deduction at source (others) figure #11,262,113,911.40 is inclusive of Ministry of Finance Counterpart Funding figure #399,999,999.96

2020					
MONTHS	A	Bi	Bii	B (Bi+Bii)	
		Deduction at Source (Foreign Loans Deductions	Deduction at		GROSS STATUTORY ALLOCATION
	Net Receipt	from FAAC)	Source (others)	Sub Total	Total (A+B)
	#	#	#	#	#
JANUARY	2,831,320,197.97	321,052,947.91	918,629,036.66	1,239,681,984.57	4,071,002,182.54
FEBRUARY	2,411,202,074.88	321,052,947.91	918,629,036.66	1,239,681,984.57	3,650,884,059.45
MARCH	2,000,159,472.32	305,393,725.79	918,629,036.66	1,224,022,762.45	3,224,182,234.77
APRIL	2,441,269,321.10	305,393,725.79	520,388,254.35	825,781,980.14	3,267,051,301.24
MAY	1,722,045,669.34	305,393,725.79	520,388,254.35	825,781,980.14	2,547,827,649.48
JUNE	2,048,333,577.17	305,393,725.79	520,388,254.35	825,781,980.14	2,874,115,557.31
JULY	2,193,319,623.66	305,393,725.79	520,388,254.35	825,781,980.14	3,019,101,603.80
AUGUST	2,995,097,959.28	305,393,725.79	520,388,254.35	825,781,980.14	3,820,879,939.42
SEPTEMBER	2,880,658,268.08	378,715,895.86	520,388,254.35	899,104,150.21	3,779,762,418.29

OCTOBER	1,518,200,553.77	378,715,895.86	520,388,254.35	899,104,150.21	2,417,304,703.98
NOVEMBER	1,594,183,873.81		520 200 254 25		2,493,288,024.02
DECEMBER	1,953,141,561.16	378,715,895.86	520,388,254.35	899,104,150.21	2,852,245,711.37
TOTAL	26,588,932,152.54	3,989,331,834.00	7,439,381,399.13	11,428,713,233.13	38,017,645,385.67

### #38,017,645,385.67 \* WAS GROSS STATUTORY ALLOCATION

Deduction at source (others) figure #7,439,381,399.13 is inclusive of Ministry of Finance Counterpart Funding figure #399,999,999.96

### 2021 OTHER SHARE OF STATUTORY ALLOCATION

MONTHS	С	D	E	F	G	Н	Ι
	STATUTORY ALLOCATION - OTHER AGENCIES (DEDUCTIONS)	VALUE ADDED TAX ALLOCATION	FOREX EXCHANGE	FOREIGN & FOREX EQUALIZATION	EXCESS CRUDE REV	OVERDRAFT & OAGF	EXCESS BANK CHARGES
	#	#			#	#	
January	521,165,053.94	3,465,435,303.70	47,423,668.89	-		3,495,423,798.59	-
February	521,165,053.94	3,140,163,713.34	0.00	-		2,396,683,157.90	-
March	593,516,754.48	3,115,281,658.78	256,247,534.50	59,442,616.92		1,146,536,106.08	-
April	641,183,683.88	3,626,315,553.67	20,902,577.36	256,247,534.50		648,166,062.75	-
May	550,209,200.47	3,417,274,506.24	15,344,774.30	0.00		3,081,427,839.49	153,803,808.62
June	537,299,395.53	3,657,092,408.80	11,724,964.93	-		2,727,232,611.44	153,803,808.62

July	980,764,695.96	3,090,710,770.98	0.00	-		945,144,573.36	-
August	1,016,033,954.46	2,785,638,412.03	-	-		1,796,086,766.81	-
September	1,099,695,817.49	3,116,745,516.35	-	-		5,147,185,178.49	-
October	1,126,128,738.49	3,270,814,883.67	0.00	0.00	-	13,198,902,397.97	-
November	1,827,104,228.44	3,279,983,293.51	-	0.00	0.00	42,581,780.18	-
December	1,847,847,304.30	3,722,939,239.37	-	-		28,401,461.68	-
TOTAL	11,262,113,881.38	39,688,395,260.44	351,643,519.98	315,690,151.42	-	34,653,771,734.74	307,607,617.24

MONTHS	J	K	L	М	Ν	0	Ρ	<b>Total 2021</b>	<b>Total 2020</b>
	EXCESS NON OIL & DCRR	OTHER STATUTORY	REFUND OF WITH TAX, SOLID MINERALS REV., NON MINERAL REV. & OTHER MINERAL REV.	LOAN FROM FBN & FGN BRIDGING FACILITY	ECOLOGICAL FUND, REFUND OF TAXES & HEALTH INTERV.	RATE DIFFERENCES	SFTAS	(D+E+F+G+H+I+J+K+L +M+N+O+P)	•
								#	#
January	0.00	0.00	0.00	0.00	0.00	26,705,656.26	0.00	7,034,988,427.44	2,217,664,613.69
February	0.00	0.00	0.00	0.00	117,873,865.87	0.00	0.00	5,654,720,737.11	1,808,706,250.42
March	0.00	0.00	3,979,011.86	0.00	3,067,161,888.56	0.00	0.00	7,648,648,816.70	1,690,924,271.88

4 mmil	0.00								
April	0.00	0.00	230,705,712.93	0.00	0.00	0.00	0.00	4,782,337,441.21	4,028,099,396.02
May	0.00	0.00	260,574,942.44	0.00	0.00	0.00	0.00	6,928,425,871.09	2,170,774,856.12
June	0.00	0.00	734,534,372.91	0.00	0.00	0.00	0.00	7,284,388,166.70	2,212,561,561.26
July	0.00	0.00	0.00	863,092,457.91	258,034,680.51	256,247,534.50	0.00	5,413,230,017.26	2,150,944,038.06
August	0.00	0.00	0.00	206,157,825.30	0.00	16,624,605.64	0.00	4,804,507,609.78	2,024,447,050.44
Septembe r	0.00	0.00	387,605,611.69	4,953,631,967.26	10,647,955.98	19,476,159.34	0.00	13,635,292,389.11	3,272,479,452.13
October	0.00	10,435,840.75	0.00	2,689,451,559.96	111,576,365.30	20,991,588.39	0.00	19,302,172,636.04	3,506,950,649.71
Novembe r	1,901,063,868.78	0.00	0.00	2,448,779,381.89	104,931,563.93	22,426,244.24	0.00	7,799,766,132.53	4,792,034,403.18
Decembe r	13,091,008,763.18	0.00	0.00	11,135,513,747.92	93,730,771.86	0.00	948,065,250.00	29,019,659,234.01	6,041,539,341.59
TOTAL	14,992,072,631.96	10,435,840.75	1,617,399,651.83	22,296,626,940.24	3,763,957,092.01	362,471,788.37	948,065,250.00	119,308,137,478.98	35,917,125,884.50

s/no	DISTRIBUTION OF EXCHANGE GAIN RATE	EXCHANGE GAIN DIFFERENT	TOTAL
January	26,705,656.26		26,705,656.26
February			0.00
March			0.00
April			0.00
Мау			0.00
June			0.00
July		256,247,534.50	256,247,534.50

		OFFICE OF ACCT GENERAL OF	
S/NO	OVERDRAFT	FED.OAGF	TOTAL
January	3,495,423,798.59		3,495,423,798.59
February	2,396,683,157.90		2,396,683,157.90
March	1,146,536,106.08		1,146,536,106.08
April	648,166,062.75		648,166,062.75
Мау	3,081,427,839.49		3,081,427,839.49
June	2,727,232,611.44		2,727,232,611.44
July	919,143,542.82	26,001,030.54	945,144,573.36

August		16,624,605.64	16,624,605.64
September		19,476,159.34	19,476,159.34
October		20,991,588.39	20,991,588.39
November	604,299.99	21,821,944.25	22,426,244.24
December			0.00
TOTAL	27,309,956.25	335,161,832.12	362,471,788.37

August	1,796,086,766.81		1,796,086,766.81
September	4,958,619,154.08	188,566,024.41	5,147,185,178.49
October	13,198,902,397.97		13,198,902,397.97
November	42,581,780.18		42,581,780.18
December		28,401,461.68	28,401,461.68
TOTAL	34,410,803,218.11	242,968,516.63	34,653,771,734.74

	<b>REFUND OF WTH</b>		NON MINERAL	OTHERS NON	
S/NO	ТАХ	SOLID MINERAL	REVENUE	MINERAL REVENUE	TOTAL
January					0.00
February					0.00
March			3,979,011.86		3,979,011.86
April			230,705,712.93		230,705,712.93
May	256,247,534.50		4,327,407.94		260,574,942.44
June	256,247,534.50	93,777,316.85	384,509,521.56		734,534,372.91
July					0.00
August					0.00
September			3,096,090.13	384,509,521.56	387,605,611.69
October					0.00
November					0.00
December					0.00
TOTAL	512,495,069.00	93,777,316.85	626,617,744.42	384,509,521.56	1,617,399,651.83

s/200	
S/NO	SFTAS
January	0.00
February	0.00
March	0.00
April	0.00
Мау	0.00
June	0.00
July	0.00
August	0.00
September	0.00
October	0.00
November	0.00
December	948,065,250.00
TOTAL	948,065,250.00

s/NO	EXCESS NON OIL	DCRR	TOTAL
January			0.00

S/NO	LOAN FROM FBN	FGN BRIDGING FACILITY	TOTAL
January			0.00

February			0.00
March			0.00
April			0.00
May			0.00
June			0.00
July			0.00
August			0.00
September			0.00
October			0.00
November	1,153,528,564.67	747,535,304.11	1,901,063,868.78
December	3,367,620.28	13,087,641,142.90	13,091,008,763.18
TOTAL	1,156,896,184.95	13,835,176,447.01	14,992,072,631.96

February			0.00
March			0.00
April			0.00
Мау			0.00
June			0.00
July	863,092,457.91		863,092,457.91
August	206,157,825.30		206,157,825.30
September	4,953,631,967.26		4,953,631,967.26
October	2,689,451,559.96		2,689,451,559.96
November	2,448,779,381.89		2,448,779,381.89
December		11,135,513,747.92	11,135,513,747.92
TOTAL	11,161,113,192.32	11,135,513,747.92	22,296,626,940.24

s (NO	
S/NO	OTHER STATUTOTY
January	
February	
March	
April	
Мау	
June	
July	
August	
September	
October	10,435,840.75
November	
December	

	ECOLOGICAL FUND	REFUND OF TAXES	HEALTH INTERVENTION(ACCESS)	TOTAL
January				0.00
February		117,873,865.87		117,873,865.87
March	1,067,161,888.56		2,000,000,000.00	3,067,161,888.56
April				0.00
May				0.00
June				0.00
July			258,034,680.51	258,034,680.51
August				0.00
September	10,647,955.98			10,647,955.98
October	111,576,365.30			111,576,365.30
November	104,931,563.93			104,931,563.93
December	93,730,771.86			93,730,771.86

TOTAL	10,435,840.75	TOTAL	1,388,048,545.63	117,873,865.87	2,258,034,680.51	3,763,957,092.01

## DEDUCTIONS AT SOURCE FROM FAAC FROM JANUARY TO DECEMBER, 2021

	JANUARY	
DETAILS	(N)	
FOREIGN LOAN	-378,715,895.86	
RESTRUCTURED COMMERCIAL LOANS	-120,771,051.72	
IBADAN URBAN FLOOD CONTROL (COUNTERPART CONTRIBUTION)	-33,333,333.33	
BOND ISSUANCE PROGRAMME	-99,912,935.00	
COMMERCIAL AGRICULTURAL CREDIT SCHEME	-136,994,082.48	
UBEC COUNTERPART FUNDING	-129,376,851.82	
PURCHASE OF FEDERAL ACCOUNT DIST. SOFTWARE DATA BOOKS (1/12)	-776,799.59	

-899,880,949.80

DETAILS	FEBRUARY	
DETAILS	(N)	
FOREIGN LOAN	-359,936,332.60	
RESTRUCTURED COMMERCIAL LOANS	-120,771,051.72	
IBADAN URBAN FLOOD CONTROL (COUNTERPART CONTRIBUTION)	-33,333,333.33	
BOND ISSUANCE PROGRAMME	-99,912,935.00	
COMMERCIAL AGRICULTURAL CREDIT SCHEME	-136,994,082.48	
UBEC COUNTERPART FUNDING	-129,376,851.82	
PURCHASE OF FEDERAL ACCOUNT DIST. SOFTWARE DATA BOOKS (1/12)	-776,799.59	

DETAILS	MARCH	
DETAILS	(N)	
FOREIGN LOAN	-359,936,332.60	
RESTRUCTURED COMMERCIAL LOANS	-120,771,051.72	
IBADAN URBAN FLOOD CONTROL (COUNTERPART CONTRIBUTION)	-33,333,333.33	

-881,101,386.54

BOND ISSUANCE PROGRAMME	-99,912,935.00	
ECOLOGICAL FUND	-72,351,700.54	
COMMERCIAL AGRICULTURAL CREDIT SCHEME	-136,994,082.48	
UBEC COUNTERPART FUNDING	-129,376,851.82	
PURCHASE OF FEDERAL ACCOUNT DIST. SOFTWARE DATA BOOKS (1/12)	-776,799.59	-9

DETAILS	APRIL
DETAILS	(N)
FOREIGN LOAN	-359,936,332.60
RESTRUCTURED COMMERCIAL LOANS	-120,771,051.72
IBADAN URBAN FLOOD CONTROL (COUNTERPART CONTRIBUTION)	-33, 333, 333.33
BOND ISSUANCE PROGRAMME	-99,912,935.00
ECOLOGICAL FUND	-74,933,915.82
COMMERCIAL AGRICULTURAL CREDIT SCHEME	-136,994,082.48

UBEC COUNTERPART FUNDING	-129,376,851.82	
HEALTH CARE	-45,084,714.12	
PURCHASE OF FEDERAL ACCOUNT DIST. SOFTWARE DATA BOOKS (1/12)	-776,799.59	-1,001,120,016.48

DETAILS	MAY
DETAILS	(N)
FOREIGN LOAN	-359,936,332.60
RESTRUCTURED COMMERCIAL LOANS	-120,771,051.72
IBADAN URBAN FLOOD CONTROL (COUNTERPART CONTRIBUTION)	-33, 333, 333.33
ECOLOGICAL FUND	-83,872,367.41
COMMERCIAL AGRICULTURAL CREDIT SCHEME	-136,994,082.48
UBEC COUNTERPART FUNDING	-129,376,851.82
HEALTH CARE	-45,084,714.12
PURCHASE OF FEDERAL ACCOUNT DIST. SOFTWARE DATA BOOKS (1/12)	-776,799.59

-910,145,533.07

69

DETAILS	JUNE
DETAILS	(N)
FOREIGN LOAN	-359,936,332.60
RESTRUCTURED COMMERCIAL LOANS	-120,771,051.72
IBADAN URBAN FLOOD CONTROL (COUNTERPART CONTRIBUTION)	-33,333,333.33
COMMERCIAL AGRICULTURAL CREDIT SCHEME	-136,994,082.48
UBEC COUNTERPART FUNDING	-129,376,851.82
ECOLOGICAL FUND	-70,962,562.47
HEALTH CARE	-45,084,714.12
PURCHASE OF FEDERAL ACCOUNT DIST. SOFTWARE DATA BOOKS (1/12)	-776,799.59

JULY(N)FOREIGN LOAN-359,936,332.60RESTRUCTURED<br/>COMMERCIAL<br/>LOANS-120,771,051.72SALARY BAILOUT-155,701,007.31

-897,235,728.13

IBADAN URBAN FLOOD CONTROL (COUNTERPART CONTRIBUTION)	-33, 333, 333. 33	
EXCESS CRUDE BACKED LOAN	-89,972,595.59	
CBN BUDGET SUPPORT FACILITY	-154,908,117.75	
COMMERCIAL AGRICULTURAL CREDIT SCHEME	-136,994,082.48	
UBEC COUNTERPART FUNDING	-129,376,851.82	
ECOLOGICAL FUND	-113,846,142.25	
HEALTH CARE	-45,084,714.12	
PURCHASE OF FEDERAL ACCOUNT DIST. SOFTWARE DATA BOOKS (1/12)	-776,799.59	-1,3

-1,340,701,028.56

DETAILS	AUGUST
	(N)
FOREIGN LOAN	-359,936,332.60
RESTRUCTURED COMMERCIAL LOANS	-120,771,051.72
SALARY BAILOUT	-155,701,007.31

IBADAN URBAN FLOOD CONTROL (COUNTERPART CONTRIBUTION)	-33,333,333.33	
EXCESS CRUDE BACKED LOAN	-89,972,595.59	
CBN BUDGET SUPPORT FACILITY	-154,908,117.75	
COMMERCIAL AGRICULTURAL CREDIT SCHEME	-136,994,082.48	
UBEC COUNTERPART FUNDING	-129,376,851.82	
ECOLOGICAL FUND	-120,872,268.91	
HEALTH CARE	-73,327,845.96	
PURCHASE OF FEDERAL ACCOUNT DIST. SOFTWARE DATA BOOKS (1/12)	-776,799.59	-1,37

-1,375,970,287.06

DETAILS	SEPTEMBER
	(N)
FOREIGN LOAN	-449,026,038.25
RESTRUCTURED COMMERCIAL LOANS	-120,771,051.72
SALARY BAILOUT	-155,701,007.31

IBADAN URBAN FLOOD CONTROL (COUNTERPART CONTRIBUTION)	-33,333,333.33	
EXCESS CRUDE BACKED LOAN	-89,972,595.59	
CBN BUDGET SUPPORT FACILITY	-154,908,117.75	
COMMERCIAL AGRICULTURAL CREDIT SCHEME	-136,994,082.48	
UBEC COUNTERPART FUNDING (ACCESS BANK)	-129,376,851.82	
ECOLOGICAL FUND	-95,579,285.04	
HEALTH CARE	-73,327,845.96	
COUNTERPART FUNDING UBEC (FCMB)	-108,954,846.90	
PURCHASE OF FEDERAL ACCOUNT DIST. SOFTWARE DATA BOOKS (9/12)	-776,799.59	-1,548

-1,548,721,855.74

DETAILS	OCTOBER
DETAILS	(N)
FOREIGN LOAN	-449,026,038.25
RESTRUCTURED COMMERCIAL LOANS	-120,771,051.72

SALARY BAILOUT	-155,701,007.31	
IBADAN URBAN FLOOD CONTROL (COUNTERPART CONTRIBUTION)	-33, 333, 333.33	
EXCESS CRUDE BACKED LOAN	-89,972,595.59	
CBN BUDGET SUPPORT FACILITY	-154,908,117.75	
COMMERCIAL AGRICULTURAL CREDIT SCHEME	-136,994,082.48	
UBEC COUNTERPART FUNDING (ACCESS BANK)	-129,376,851.82	
ECOLOGICAL FUND	-111,576,365.30	
HEALTH CARE	-73,327,845.96	
COUNTERPART FUNDING UBEC (FCMB)	-108,954,846.90	
LIQUIDATION OF JUDGEMENT DEBTS ON BEHALF OF 36 STATE GOVT (1/120)	-10,435,840.75	
PURCHASE OF FEDERAL ACCOUNT DIST. SOFTWARE DATA BOOKS (10/12)	-776,799.58	-1,575,154,776.74

DETAILS	NOVEMBER
---------	----------

	(N)
DCRR	-750,000,000.00
FOREIGN LOAN	-449,026,038.25
RESTRUCTURED COMMERCIAL LOANS	-120,771,051.72
SALARY BAILOUT	-155,701,007.31
IBADAN URBAN FLOOD CONTROL (COUNTERPART CONTRIBUTION)	-33,333,333.33
EXCESS CRUDE BACKED LOAN	-89,972,595.59
CBN BUDGET SUPPORT FACILITY	-154,908,117.75
COMMERCIAL AGRICULTURAL CREDIT SCHEME	-136,994,082.48
UBEC COUNTERPART FUNDING (ACCESS BANK)	-129,376,851.82
ECOLOGICAL FUND	-72,987,696.00
HEALTH CARE	-73,327,845.96
COUNTERPART FUNDING UBEC (FCMB)	-108,954,846.90
PURCHASE OF FEDERAL ACCOUNT DIST. SOFTWARE DATA BOOKS (10/12)	-776,799.58

-2,276,130,266.69

DETAILS	DECEMBER
DETAILS	(N)
DCRR	-750,000,000.00
FOREIGN LOAN	-449,026,038.25
RESTRUCTURED COMMERCIAL LOANS	-120,771,051.72
SALARY BAILOUT	-155,701,007.31
IBADAN URBAN FLOOD CONTROL (COUNTERPART CONTRIBUTION)	-33,333,333.33
EXCESS CRUDE BACKED LOAN	-89,972,595.59
CBN BUDGET SUPPORT FACILITY	-154,908,117.74
COMMERCIAL AGRICULTURAL CREDIT SCHEME	-136,994,082.48
UBEC COUNTERPART FUNDING (ACCESS BANK)	-129,376,851.82
HEALTH CARE	-73,327,845.96
COUNTERPART FUNDING UBEC (FCMB)	-108,954,846.90
ECOLOGICAL FUND	-93,730,771.86

PURCHASE OF FEDERAL ACCOUNT DIST. SOFTWARE DATA BOOKS (11/12)	-776,799.59	-2,296,873,342.55
---	-------------	-------------------

NOTE II (Notes 4,6 & 11)	2021 APPROPRIATION ACCOUNTS SUMMARY	Personn	el Costs	Overhe	ad Cost	CR	FC	Са	pital
s/N	MINISTRIES / DEPARTMENTS / AGENCIES	Actual 2021	Budget 2021	Actual 2021	Budget 2021	Actual 2021	Budget 2021	Actual 2021	Budget 2021
	Office of the								
1	Executive Governor	436,067,310.33	458,934,981.46	4,773,339,760.66	4,000,000,000.00	12,682,470,000.00	13,500,000,000.00	6,469,562,545.46	16,200,000,000.00
	Cabinet & Security								
2	Services	0.00	0.00	0.00	900,000,000.00			0.00	800,000,000.00
3	Rural							43,890,458.53	

	Electrification Board	17,169,362.03	20,335,646.16	4,838,260.46	10,000,000.00		453,000,000.00
4	Fire Service Agency	0.00	0.00	16,746,684.00	65,000,000.00	132,820,988.25	900,000,000.00
5	CSDA	0.00	0.00	0.00	11,334,562.00	0.00	865,000,000.00
6	Amotekun Corps	854,324,205.71	867,600,099.14	42,854,720.00	113,000,000.00	0.00	350,000,000.00
7	Ministry of Special Duties	33,165,070.78	28,558,231.54	266,523,758.74	300,000,000.00	269,825.00	40,000,000.00
8	Oyo State Agency for the Control of AIDS	0.00	0.00	19,046,184.00	50,000,000.00	3,400,000.00	160,000,000.00
9	State Emergency Management Authority	0.00	0.00	5,438,711.80	15,075,000.00	0.00	190,000,000.00
10	Bureau of Public Procurement	0.00	0.00	59,734,752.50	150,000,000.00	0.00	40,000,000.00
11	Oyo State Investment, PPP Agency	15,519,822.32	16,000,000.00	16,050,150.72	150,000,000.00	1,165,700,428.67	4,785,000,000.00
12	Oyo State Signage and Advertisement Agency	38,202,763.20	45,202,623.53	12,862,165.79	30,000,000.00	13,684,733.05	70,000,000.00
13	Oyo State Independent Electoral commission	19,188,973.85	18,558,420.15	716,688,806.52	1,025,000,000.00	301,000,000.00	350,000,000.00
14	YESSO World-Bank Assisted Programme	0.00	0.00	0.00		0.00	45,000,000.00
15	Solid minerals Delepment Agency	31,236,154.24	32,636,772.83	10,004,039.81	20,000,000.00	49,011,774.82	114,000,000.00
16	Ibadan Urban Flood Management	0.00	0.00	0.00	0.00	0.00	20,250,000,000.00

	Project								
	Office of the Head								
17	of Service	50,755,025.04	54,894,171.01	120,986,475.27	150,000,000.00	0.00	240,000,000.00	707,572.00	80,000,000.00
18	Ministry of Establishments and Training	106,528,349.31	101,634,552.53	45,058,654.91	100,000,000.00	2,460,043,028.78	2,460,000,000.00	2,844,988.18	40,000,000.00
19	Simeon Adebo Staff Development Centre	0.00	0.00	5,796,108.50	10,000,000.00			1,805,457.50	20,000,000.00
20	The Legislature - Oyo State House of Assembly	178,041,827.20	245,980,279.12	1,409,548,171.09	1,802,350,000.00			342,627,380.00	2,505,000,000.00
21	House of Assembly Service Commission	25,204,261.02	71,639,406.62	36,688,152.16	70,000,000.00			19,464,791.80	65,000,000.00
22	Ministry of Agriculture & Natural Resources	675,530,035.75	827,637,002.30	32,583,932.56	70,000,000.00			40,681,999.52	800,000,000.00
23	Agric Credit Corporation of Oyo State	40,083,314.21	41,182,920.84	6,047,840.09	47,000,000.00			187,050.00	2,061,000,000.00
24	Oyo State Agribuiness Development Agency	68,302,793.53	75,000,000.00	14,289,897.86	120,000,000.00			315,867,971.75	5,500,000,000.00
25	Tree Crops Development Unit	0.00	0.00	1,596,762.50	3,000,000.00			209,625.00	30,230,000.00
26	Ministry of Finance	1,554,390,410.38	1,666,577,220.24	6,518,452,497.95	12,076,436,158.00	16,571,375,483.44	17,905,000,000.00	1,310,343,121.39	5,129,383,947.41
27	Ministry of Budget & Economic Planning	75,430,984.87	90,469,131.00	61,805,611.70	190,000,000.00			42,328,929.78	1,324,400,000.00
28	Office of Accountant - General	125,522,057.00	121,501,553.73	49,423,683.73	60,000,000.00			0.00	50,000,000.00
29	Oyo State	,0,00,100	,,					0.00	

	Pension's Board	23,837,424.91	24,861,804.01	6,109,120.45	10,000,000.00	11,846,606,414.66	12,500,000,000.00		10,000,000.00
30	Special Grade	88,007,424.15	90,000,000.00	0.00	0.00			0.00	0.00
	Oyo State Internal								
31	Revenue	121,912,376.02	124,163,281.00	94,692,894.40	150,000,000.00			31,045,999.99	125,000,000.00
32	Gaming Board	0.00	0.00	9,492,698.36	61,615,000.00			41,555,161.19	98,340,000.00
33	Bureau of Statistics	58,270,289.93	58,295,683.59	6,535,376.31	30,000,000.00			0.00	80,000,000.00
34	Ministry of Education, Science and Technology	1,024,425,886.05	906,448,818.50	238,525,103.91	340,000,000.00			955,489,566.24	2,400,000,000.00
35	Teaching Service Commission	37,387,026.07	50,000,000.00	447,822,094.82	1,370,000,000.00			376,787.50	110,000,000.00
36	Teacher's salary	21,997,672,850.16	24,500,000,000.00	857,305,157.11	1,690,000,000.00			0.00	0.00
37	Oyo State Library Board	63,855,139.50	65,438,535.58	9,327,868.58	15,000,000.00			2,336,397.50	150,000,000.00
38	The Polytechnic, Ibadan	3,097,015,673.52	3,550,765,110.00	0.00	0.00			0.00	120,000,000.00
39	Emmanuel Alayande College of Education,Oyo	2,918,574,786.81	3,439,636,322.00	0.00	0.00			0.00	60,000,000.00
40	Ladoke Akintola University of Technology,Ogbo moso	4,067,842,000.28	5,125,605,000.00	0.00	0.00			0.00	54,000,000.00
41	Technical University	0.00	0.00	0.00	40,000,000.00			0.00	250,000,000.00
42	Oke-Ogun Polytechnic, Saki	958,387,596.47	1,113,451,955.00	0.00	0.00			0.00	36,000,000.00
43	Adeseun Ogundoyin Polytechnic, Eruwa	800,640,227.22	923,989,660.00	0.00	0.00			0.00	36,000,000.00
44	Oyo State College of Education,	1,056,328,904.31	1,115,134,280.00	0.00	0.00			20,000,000.00	36,000,000.00

	Lanlate							
45	Oyo State College of Agriculture and Technology, Igboora	1,193,644,350.96	1,412,416,489.00	0.00	0.00		0.00	36,000,000.00
46	Lautech Teaching Hospital, Ogbomoso	2,239,953,206.10	2,900,000,000.00	0.00	0.00		0.00	93,000,000.00
47	Oyo State Housing Corporation	110,002,668.86	250,000,000.02	0.00	140,000,000.00		0.00	1,900,000,000.00
48	Water Corporation of Oyo State	332,654,211.52	345,000,000.00	0.00	140,000,000.00		468,713,179.50	2,000,000,000.00
49	Broadcasting Corporation of Oyo State	356,691,409.18	381,736,374.46	0.00	0.00		28,400,322.45	150,000,000.00
50	State Universal Basic Education Board	116,731,521.79	119,630,787.17	185,704,213.31	384,000,000.00		4,447,661.32	3,141,329,348.22
51	Board for Technical and Vocational Education	169,960,192.99	166,160,090.12	12,167,160.38	15,000,000.00		5,762,707.50	650,000,000.00
52	Public Corporations' Commission	20,549,955.68	24,390,061.72	3,019,435.69	10,000,000.00		374,637.50	14,600,000.00
53	Agency for Adult and Non-formal Education	23,679,361.19	21,877,239.96	9,929,817.16	15,000,000.00		1,099,745.00	20,000,000.00
54	Oyo State Scholarship Board	0.00	0.00	712,000.00	844,500,000.00		0.00	5,000,000.00
55	Ministry of Trade, Industry, Investment and Coop.	119,283,525.53	127,520,587.89	11,976,535.68	30,000,000.00		47,642,459.81	150,000,000.00
56	Ministry of Health	326,350,922.36	330,921,444.17	36,382,151.27	50,000,000.00		1,514,503,135.03	1,200,000,000.00
57	Hospitals						0.00	

	Management Board	6,017,931,086.69	7,000,000,000.00	53,412,434.37	150,000,000.00		110,000,000.00
58	Oyo State Primary Health Care Development Agency	71,620,143.18	75,075,582.63	3,439,275.23	100,000,000.00	29,145,490.00	412,000,000.00
59	Oyo State Health Insurance Agency	28,526,423.31	23,165,988.85	704,441.50	20,000,000.00	0.00	40,000,000.00
60	Oyo State College of Nursing and Midwivery	181,408,197.87	215,710,978.49	4,272,191.35	70,000,000.00	0.00	84,000,000.00
61	College of Health Science and Technology, Eleyele, Ibadan	107,002,962.47	137,130,847.25	390,000.00	35,000,000.00	0.00	70,500,000.00
62	Ministry of Information, Culture and Mass Mobilization	93,904,187.23	105,200,606.50	32,561,636.66	55,000,000.00	22,815,193.50	75,000,000.00
63	Council for Arts and Culture	45,917,885.42	58,406,180.42	6,416,002.84	13,000,000.00	1,975,854.15	40,000,000.00
64	Oyo State Tourism Board	0.00	0.00	3,033,908.00	7,500,000.00	189,963.00	30,000,000.00
65	Government Printing Press	13,707,709.22	16,153,886.10	3,348,168.55	6,000,000.00	0.00	80,000,000.00
66	Ministry of Justice	232,563,409.26	205,168,797.27	223,346,015.42	350,000,000.00	18,162,754.04	135,500,000.00
67	Ministry of Women Affairs and Social Inclusion	142,775,432.01	157,452,842.03	90,849,957.50	250,000,000.00	182,750.00	72,000,000.00
	Ministry oF Public Works, Infrastructure and						
68	Transport Ministry of Energy	517,875,868.70	414,351,221.24	49,013,016.07	140,000,000.00	43,140,728,887.96	86,000,000,000.00
69	& Mineral	43,253,866.87	191,386,081.52	251,910,936.47	390,000,000.00	1,497,724,624.09	4,000,000,000.00

	Resources								
	Oyo State Road								
	Maintenance								3,450,000,000.00
70	Agency	0.00	0.00	4,186,146.80	60,000,000.00			137,500,000.00	5,450,000,000.00
	Oyo State Traffic								
	Management								380,000,000.00
71	Authority	158,589,018.30	344,985,939.38	32,436,461.78	100,000,000.00			390,332.50	380,000,000.00
	Ministry of Lands								
	,Housing & Urban								
72	Development	476,757,310.12	504,351,221.24	30,192,642.50	40,000,000.00			26,216,728.00	540,000,000.00
	Office of the								
73	Surveyor- General	42,687,099.40	41,647,777.59	9,117,028.10	13,000,000.00			11,095,469.75	40,000,000.00
	Office of the								
	Auditor - General								30,000,000.00
74	for State	152,736,469.34	158,895,191.98	16,454,311.29	35,000,000.00			1,247,265.00	
	Office of the								
	Auditor - General								50,000,000.00
75	for Local Govt	99,024,806.30	102,845,949.86	8,675,793.50	15,000,000.00			1,501,872.00	
	Civil Service								
76	Commission	43,744,927.95	35,860,000.04	17,111,955.99	54,000,000.00			5,995,497.25	30,000,000.00
	The Judiciary - High								
77	Court of Justice	1,708,423,170.34	2,336,250,000.00	0.00	0.00			0.00	0.00
	Judicial Service								
78	Commission	45,079,880.03	100,886,759.57	4,633,716.98	7,000,000.00	178,911,090.73	240,000,000.00	1,402,032.00	140,000,000.00
70	Ministry of Local	470 000 050 40	172 150 001 00	0 707 005 44	20.050.000.00			2 4 6 6 2 9 9 5 9	20,000,000,00
79	Government & CM	170,039,659.48	172,158,031.30	9,797,905.41	28,050,000.00			2,166,380.50	30,000,000.00
	Ministry of								
80	Environment and	214 004 521 25	224 204 226 77	147 000 742 14	150 000 000 00			1 207 405 00	100,000,000.00
80	Natural Resources	314,094,531.35	224,294,326.77	147,698,742.14	150,000,000.00			1,397,465.60	
	Solid Waste								
81	Management	0.00	0.00		1 100 000 000 00			1 270 045 60	250,000,000,00
10	Authority Rural Water	0.00	0.00	555,851,766.00	1,190,000,000.00			1,270,045.60	250,000,000.00
82		0.00	0.00	2,468,942.00	10,000,000.00			48,768,555.50	663,000,000.00
82	Sanitation Agency Ministry of Youth	0.00	0.00	2,400,942.00	10,000,000.00			40,700,333.30	005,000,000.00
83	& Sports	43,436,260.55	44,146,241.08	20,057,781.08	78,000,000.00			2,019,358,784.88	2,150,000,000.00

	Agency for Youth								
84	Development	42,328,634.76	41,283,917.10	14,955,975.62	24,000,000.00			19,816,204.52	114,000,000.00
	Shooting Stars								
85	Sports Club	338,750,000.00	180,000,000.00	0.00	120,000,000.00			0.00	70,000,000.00
	Oyo State Sports								
86	Council	291,423,090.31	334,475,939.77	26,634,302.05	42,000,000.00			200,725.00	30,000,000.00
	Crown Football								
87	Club, Ogbomoso	125,500,000.00	100,000,000.00	0.00	80,000,000.00			0.00	20,000,000.00
	Customary Court								
88	of Appeal	425,522,633.33	393,750,000.00	0.00	120,000,000.00			0.00	50,000,000.00
	Multi Door Court								
89	House	0.00	0.00	0.00	60,000,000.00			0.00	40,000,000.00
	TOTAL	57,642,946,316.12	65,666,820,844.37	17,799,078,865.95	30,690,860,720.00	43,739,406,017.61	46,845,000,000.00	60,367,410,276.07	175,468,283,295.63

NOTE				
III (Notes				
7)	CONSOLIDATED REVENUE FUND CHARGES	DESCRIPTION	Actual 2021	Budget 2021

i	MINISTRY OF FINANCE	GRATUITY	266,887,225.00	360,000,000.00
1	MINISTRI OFFINANCE	OKATOTT	200,007,225.00	500,000,000.00
ii	MINISTRY OF FINANCE	PENSION(LG)	180,000,000.00	180,000,000.00
(iii)	MINISTRY OF FINANCE	PENSION (SUBEB)	168,000,000.00	170,000,000.00
(iv)	STATE SHARE OF CONTRIBUTORY PENSION	PENSION	0.00	1,225,000,000.00
(v)	MOF & B - PUBLIC DEBT CHARGES	LOAN SERVICING (FOREIGN LOAN)	4,694,374,377.06	4,800,000,000.00
(vi)	MINISTRY OF FINANCE	LOAN SERVICING (INTERNAL LOAN)	11,262,113,881.38	9,500,000,000.00
(vii)	MINISTRY OF FINANCE	OTHER TRANSFERS	0.00	1,200,000,000.00
(viii)	MINISTRY OF FINANCE	GROUP LIFE INSURANCE	0.00	470,000,000.00
(*****)	SUB-TOTAL		16,571,375,483.44	17,905,000,000.00
	OTHER MDAs			
			2,460,043,028.78	
	MINISTRY OF ESTABLISHMENTS AND TRAINING	GRATUITY		2,460,000,000.00
	PENSIONS' BOARD	PENSION	11,846,606,414.66	12,500,000,000.00
	JUDICIAL SERVICE COMMISSION	PENSION	178,911,090.73	240,000,000.00

OFFICE OF THE HEAD OF SERVICE	GRATUITY	0.00	240,000,000.00
OFFICE OF THE EXCECUTIVE GOVERNOR	SV	12,682,470,000.00	13,500,000,000.00
SUB-TOTAL		27,168,030,534.17	28,940,000,000.00
TOTAL		43,739,406,017.61	46,845,000,000.00

CONSOLIDATED REVENUE FUND CHARGES		ACTUAL (IPSAS CLASSIFICATION)	BUDGET (IPSAS CLASSIFICATION)
PENSION AND GRATUITY-JUDICIARY	82	178,911,090.73	240,000,000.00
 PENSION AND GRATUITY-PARASTATAL	51,51ci,54,79(i,ii,iii,iv,& viii)	14,921,536,668.44	17,605,000,000.00
SERVICE WIDE VOTE - Actual 12,682,470,000.00 +4,694,374,377.06+11,211,026,397.30+200,000,000=28,587,8 70,774.36 Budget 7,500,000,000+4,800,000,000+9,500,000,000+1,200,000,000= 23,000,000,000.00	50, 79 (v,vi,vii)	28,587,870,774.36	29,000,000,000.00
TOTAL		43,688,318,533.53	46,845,000,000.00

FOREIGN INTEREST/DISCOUNT SHORT TERM E	<b>CORROWING (JAN-DEC,2021)</b>
MONTH	AMOUNT

1	
JANUARY	378,715,895.86
FEBRUARY	359,936,332.60
MARCH	359,936,332.60
APRIL	359,936,332.60
MAY	359,936,332.60
JUNE	359,936,332.60
JULY	359,936,332.60
AUGUST	359,936,332.60
SEPTEMBER	449,026,038.25
OCTOBER	449,026,038.25
NOVEMBER	449,026,038.25
DECEMBER	449,026,038.25
DECEMIDER	119,020,050.25
TOTAL	4,694,374,377.06
TOTAL	4,694,374,377.06
TOTAL REPAYMENT OF LOAN	4,694,374,377.06 S JANUARY - DECEMBER, 2021
TOTAL REPAYMENT OF LOAN MONTH	4,694,374,377.06 S JANUARY - DECEMBER, 2021 AMOUNT
TOTAL REPAYMENT OF LOAN MONTH JANUARY	4,694,374,377.06 S JANUARY - DECEMBER, 2021 AMOUNT 521,165,053.94
TOTAL REPAYMENT OF LOAN MONTH JANUARY FEBRUARY	4,694,374,377.06 S JANUARY - DECEMBER, 2021 AMOUNT 521,165,053.94 521,165,053.94
TOTAL REPAYMENT OF LOAN MONTH JANUARY FEBRUARY MARCH	4,694,374,377.06           S JANUARY - DECEMBER, 2021           AMOUNT           521,165,053.94           521,165,053.94           593,516,754.48
TOTAL REPAYMENT OF LOAN MONTH JANUARY FEBRUARY MARCH APRIL	4,694,374,377.06           S JANUARY - DECEMBER, 2021           AMOUNT           521,165,053.94           521,165,053.94           593,516,754.48           641,183,683.88
TOTAL REPAYMENT OF LOAN MONTH JANUARY FEBRUARY MARCH APRIL MAY	4,694,374,377.06           S JANUARY - DECEMBER, 2021           AMOUNT           521,165,053.94           521,165,053.94           593,516,754.48           641,183,683.88           550,209,200.47
TOTAL REPAYMENT OF LOAN MONTH JANUARY FEBRUARY MARCH APRIL MAY JUNE	4,694,374,377.06           S JANUARY - DECEMBER, 2021           AMOUNT           521,165,053.94           521,165,053.94           593,516,754.48           641,183,683.88           550,209,200.47           537,299,395.53
TOTAL REPAYMENT OF LOAN MONTH JANUARY FEBRUARY MARCH APRIL MAY	4,694,374,377.06           S JANUARY - DECEMBER, 2021           AMOUNT           521,165,053.94           521,165,053.94           593,516,754.48           641,183,683.88           550,209,200.47

TOTAL	11,262,113,881.38
DECEMBER	1,847,847,304.30
NOVEMBER	1,827,104,228.44
OCTOBER	1,126,128,738.49
SEPTEMBER	1,099,695,817.49

NOTE IV (Note 10)	Aid/Grants received by some MDAs from UN Agencies for the year ended 31st December, 2021		
Agency	PROGRAMME	UN Agency	Amount (N)
OYO STATE PRIMARY HEALTH CARE BOARD			
	Accelerated Action for Impact (AAI) Community Engagement in 3 LGAs	UNICEF	1,473,000.00
	Modified Integrated Medical Outreach Programme (MI-MOP)	UNICEF	2,000,000.00
	Monthly Cold Chain Officers (CCO) Meetings	UNICEF	621,000.00
	Modified Integrated Medical Outreach Programme (MI-MOP)	UNICEF	2,000,000.00
	3rd Round Modified Integrated Medical Outreach Programme (MI-MOP)	UNICEF	2,870,000.00
	Stakeholders Dialougue on COVID 19 Vaccination and Vaccine Hesistancy in 15 selected LGAs	UNICEF	3,585,220.00
	Progressing Action on Resilient System for Nutrition through Innovation and Partnership (PARSNIP)	Foreign Commonwealth Development Office (FCDO)	483,000.00
	Social Mobilisation towards Demand Generation for 2nd Dose of COVID 19 Vaccination	UNICEF	2,000,000.00
	State Technical Committee on Female Genital Mutilation (FGM)	UNICEF	414,000.00
	A day LGA Technical Committee meeting on FGM in seven selected LGAs in the State	UNICEF	2,952,024.00
	Social Mobilisation Activities on Inactivated PolioVaccine 2 (IPV2) introduction in the State	UNICEF	4,534,000.00
	Social Mobilisation towards Demand Generation for 2nd Dose of COVID 19 Vaccination	UNICEF	2,772,000.00
	Logistic for Outbreak Response (OBR) Caopiagn Implemengtation (2nd round)	UNICEF	3,228,450.00
	Stakeholders Engagement on Water, Sanitation and Hygiene in 5 LGAs	UNICEF	4,952,800.00

 Training of Relevant Health Workers (HWs) on Routine Immunisation	UNICEF	9,138,450.00
 Meeting of Local Cold Chain Officers and their assistants	UNICEF	1,684,500.00
 Supplementary Training on Relevants HWs on RI and ACSM in 12 LGAs	UNICEF	524,000.00
 Epidemiology Evaluation on Onchoserciasis in 22 Endemic LGAs	UNICEF	7,908,600.00
 Routine Immunisation (RI) and ACSM Activities	UNICEF	34,679,700.00
Supportive Supervision of the six PARSNIP LGAs and Debriefing	UNICEF	1,919,000.00
Social Mobilisation on Neglected Tropical Diseases (NTDs) and WASH	UNICEF	4,894,840.00
Mass COVID 19 Vaccination Campaign	UNICEF	117,571,000.00
National Immunisation Plus Days Implementation Campaign	UNICEF	3,228,450.00
Water Hygiene and Sanitation (WASH)	UNICEF	6,913,000.00
Mass Administration of Drugs MAM	UNICEF	3,632,305.00
COVID 19 Vaccination (Mass Vaccination)	UNICEF	10,949,110.00
COVID 19 Vaccination (Mass Vaccination), Perssonel	UNICEF	2,758,000.00
		2,288,500.00
		7,305,550.00
		6,030,000.00
		3,366,024.00

Logistic support for COVID-19 second dose		15,422,000.00
		12,103,360.00
Logistic support for July, 2021 NIPDs		950,000.00
		9,491,500.00
Hiegine promotion in 5 LGAs of Oyo State		4,878,800.00
		16,771,400.00
		5,184,080.00
		9,620,350.00
		13,313,100.00
		2,953,250.00
Social Mobilization activities towards inplementation of COVID-19 mass vaccination in Oyo State		3,986,600.00
ONCHO Hiegine promotion of forward & reverse logistics		8,125,000.00
		2,520,000.00
	SUB-Total	363,995,963.00
Less: Refunded Grants		
Refunded Grants		1,023,420.00

			1
	Refunded Grants		130,000.00
	Refunded Grants		2,050,000.00
	Refunded Grants		30,000.00
	Refunded Grants		18,000.00
	Refunded Grants		1,917,500.00
	Refunded Grants		36,650.00
	Refunded Grants		10.00
	Refunded Grants		78,000.00
	Refunded Grants		8,010,200.00
	Refunded Grants		91,000.00
	Amount refunded		13,384,780.00
		Total	350,611,183.00
MINISTRY OF HEALTH			
			Amount (N)
	Strengthening of Health Management Information System	UNICEF	8,339,200.00
	Data Validation RMNCAH Score Card	UNICEF	1,878,000.00
	Oxygen Security Stakeholders Meeting	UNICEF	1,687,260.00

	Development of 2022 Health Annual Operational Plan (AOP) for Oyo State	UNICEF	11,904,100.00
	Oyo State Medical Oxygen Supply and Equipment Assessement	UNICEF	3,731,000.00
	TOTAL		27,539,560.00
Water Cooperation of Oyo State			
	Urban Water Supply and Sanitation Improvement Project in Oyo State	ADB	33,804,655.00
			33,804,655.00
0yo State Operation Cordinating Unit (OYOSOCU)			
	National Social Safety Nets Programme (NASSP) which is an offshot of YESSO	NASSCO/WB	46,313,400.00
	National Social Safety Nets Programme (NASSP) which is an offshot of YESSO	NASSCO/WB	14,683,580.00
			60,996,980.00
Ministry of Education			
	Impact of Oyo State Govt Free Education Policy	UNICEF	538,960.00
	TOTAL		538,960.00
Office of Accountant General			-
	State Cash Transfer Unit (STU)	International Dev. Assoc.	7,483,799.44
	International Development Associatuion	International Dev. Assoc.	7,483,799.44
			14,967,598.88
CSDA			

	Oyo State Community and Social Dev. Project	World Bank	19,364,125.81
	Procurement of Goods in preparation for NG CARES	World Bank	24,591,275.60
			43,955,401.41
Min. of Information	Production of Jingles for Hygiene Promotion against Cholera Outbreak in Oyo State	UNICEF	312,000.00
	Advocacy meeting on COVID 19	UNICEF	1,977,560.00
	TOTAL		2,289,560.00
MINISTRY OF BUDGET & ECONOMIC PLANNING			
	3-day Capacity Building for Members of the TWG on SPP in Oyo State	UNICEF	4,938,760.00
	A 2-day meeting to review the draft SDP document in the State	UNICEF	3,086,240.00
	3-day working sessions with members of the TWG on SPP	UNICEF	4,962,636.00
	4-day Workshop on production of Costed Policy Implementation Plan	UNICEF	6,560,916.00
	Quarterly meeting of State Committee on Food and Nutrition	UNICEF	416,840.00
	5-day w/shop to review and finalise SDP in the State	UNICEF	11,237,836.00
	2021 End Year Review Meeting	UNICEF	123,500.00
	TOTAL		31,326,728.00

THE POLYTECHNIC, IBADAN
-------------------------

AIDS AND GRANTS FOR YEARS 2018 FROM TETFUND	
PURPOSE	AMOUNT (N)
TETFUND ZONAL INTERVENTION PROJECT AND ICT SUPPORT RECEIVED FOR THE YEAR 2021	152,859,355.00
TOTAL	152,859,355.00

	State Universal Basic Education Board	
Programme(s)/Project(s) implemented	NAME OF DONOR	Amount (N)
1st phase of a 5-day Quality Assurance Teachers Professional W/S.	UBEC	9,000,000.00
Intensive Literacy Prog. For 2,250 for Yoruba and English Teachers	UBEC	49,999,983.00
Daily School Monitoring	UBEC	2,400,000.00
Continous Quality Assurance (CQA) by UBEC & LGEAs)	UBEC	4,149,079.00
Supervision by SUBEB Management	UBEC	1,000,000.00

Follow-up of CQA exercise in selected 72 schools per term	UBEC	400,000.00
Production of instrument, report writing and harmonisation of reports	UBEC	400,000.00
TOTAL		67,349,062.00

GLOBAL AID AND GRANTS SUMMARY	
Oyo State Primary Health Care Board	350,611,183.00
Ministry of Health	27,539,560.00
OYO RUWASSA	7,738,300.00
Ministry of Education	538,960.00
Office of Accountant General	14,967,598.88
Ministry of Information	2,289,560.00
Ministry of Budget & Economy Planning	31,326,728.00
The Polytechnic, Ibadan	152,859,355.00
State Universal Basic Education Board	67,349,062.00
Oyo State Operation Cordinating Unit (OYOSOCU)	60,996,980.00
CSDA	43,955,401.41

Water Corporation of Oyo State	33,804,655.00
TOTAL	793,977,343.29

## OYO STATE GOVERNMENT INVESTMENT PORTFOLIO REDUCED DRASTICALLY BECAUSE MOST OF THE STOCKS WERE TOTALLY SOLD OFF.

PROFILE OF OYO STATE GOVERNMENT'S PORTFOLIO EQUITY HOLDINGS IN

NOTE V (Note 15)	PUBLIC QUOTED COMPANIES AS AT 31ST DECEMBER , 2021.			
		DESCRIPTION	YEAR 2021 ACTUAL	YEAR 2020 ACTUAL
	1	FORTE OIL PLC (ARDOVA)	3,900.00	4065.00
		TOTAL	3,900.00	4,065.00
		(INCREASE)/ DECREASE IN INVESTMENTS	(165.00)	

NOTE VI (Note 18)	REVOLVING LOAN ACCOUNT	MDAS
		Office of the Accountant-
	LOAN 1 (CAR LOAN STAFF)	General
	LOAN 2 (CAR LOAN TEACHERS)	Teaching Service Commission
	LOAN 3 (HOUSING LOAN STAFF)	Ministry of Lands
	LOAN 4 (HOUSING LOAN TEACHERS)	Teaching Service Commission
	LOAN 5 (OTHERS)	Ministry of Finance
		Agric Credit Corporation of Oyo
	LOAN 6 (Agric Loan)	State

ļ	LOAN 5 (OTHERS)	
	OPENING BALANCE	
	PERMANENT SECRETARIES & OTHERS	10,140,387.10
	LOAN TO GOVERNMENT AGENCIES & OTHERS	959,553,339.49
	TOTAL	060 602 726 50
		969,693,726.59
	CLOSING BALANCE	909,095,720.59
		18,898,001.21
	CLOSING BALANCE	

NOTE VII (Note 8)		PERSONNEL COST OVERHEAD CAPITAL		TOTAL					
	Details of Expenditure	Actual 2021	Budget 2021	Actual 2021	Budget 2021	Actual 2021	Budget 2021	EXPENDITURE	BUDGET
1	THE POLYTHECHNIC,IBADAN	3,097,015,673.52	3,550,765,110.00	0.00	0.00	0.00	120,000,000.00	3,097,015,673.52	3,670,765,110.00
2	EMMANUEL ALAYANDE COLLEGE OF EDUCATION,OYO.	2,918,574,786.81	3,439,636,322.00	0.00	0.00	0.00	60,000,000.00	2,918,574,786.81	3,499,636,322.00
3	LADOKE AKINTOLA UNIVERSITY OF TECHNOLOGY,OGBOMOSHO.	4,067,842,000.28	5,125,605,000.00	0.00	0.00	0.00	54,000,000.00	4,067,842,000.28	5,179,605,000.00
4	LADOKE AKINTOLA TEACHING HOSPITAL,OGBOMOSHO.	2,239,953,206.10	2,900,000,000.00	0.00	0.00	0.00	93,000,000.00	2,239,953,206.10	2,993,000,000.00

	OYO STATE COLLEGE OF								
5	AGRICULTURE,IGBOORA.	1,193,644,350.96	1,412,416,489.00	0.00	0.00	0.00	36,000,000.00	1,193,644,350.96	1,448,416,489.00
	OKE OGUN POLYTHECHNIC								
6	SAKI	958,387,596.47	1,113,451,955.00	0.00	0.00	0.00	36,000,000.00	958,387,596.47	1,149,451,955.00
7	ADESEUN OGUNDOYIN POLYTECHNIC,ERUWA	800,640,227.22	923,989,660.00	0.00	0.00	0.00	36,000,000.00	800,640,227.22	959,989,660.00
	BROADCASTING								
0	CORPORATION OF OYO	256 601 400 10		0.00		28 400 222 45	150,000,000.00	205 001 721 62	521 726 274 46
8	STATE	356,691,409.18	381,736,374.46	0.00	-	28,400,322.45		385,091,731.63	531,736,374.46
	HOUSING CORPORATION OF								
9	OYO STATE	110,002,668.86	250,000,000.02	0.00	140,000,000.00	0.00	1,900,000,000.00	110,002,668.86	2,290,000,000.02
10	WATER CORPORATION OF	222 654 211 52	345 000 000 00	0.00	4.40,000,000,00	468,713,179.50	2,000,000,000.00	801 267 201 02	2 485 000 000 00
10	OYO STATE	332,654,211.52	345,000,000.00	0.00	140,000,000.00	400,715,179.50		801,367,391.02	2,485,000,000.00
11	OYO STATE COLLEGE OF EDUCATION,LANLATE	1,056,328,904.31	1,115,134,280.00	0.00	0.00	20,000,000.00	36,000,000.00	1,076,328,904.31	1,151,134,280.00
12	TECHNICAL UNIVERSITY	0.00	0.00	0.00	40,000,000.00	0.00	250,000,000.00		290,000,000.00
	TOTAL	17,131,735,035.23	20,557,735,190.48	0.00	320,000,000.00	517,113,501.95	4,771,000,000.00	17,648,848,537.18	25,648,735,190.48

OUTSTANDING ADVANCES	YEAR 2021	Actual 2020	MDAS			
CAR LOAN STAFF	1,260,024,131.90	1,202,566,982.96	Office of the Accountant-General			
TEACHERS CAR LOAN	1,089,175,284.36	331,920,580.37	Teaching Service Commission			
STAFF HOUSING LOAN	21,240,157.39	31,287,536.13	Ministry of Lands			
TEACHERS HOUSING LOAN	79,337,184.21	47,075,891.93	Teaching Service Commission			
OTHERS	959,553,339.43	959,553,339.43	Ministry of Finance			
AGRIC CREDIT CORPORATION	117,379,231.57	213,405,209.32	Agric Credit Corporation of Oyo State			

NOTE VIII (Note 17)

TOTAL	3,526,709,328.86	2,785,809,540.14	

NOTE IX (Note 5)

## GOVERNMENT CONTRIBUTION TO PENSION SCHEME(CPS) JAN-DEC,2021

MONTH	AMOUNT
JANUARY	0.00
FEBRUARY	0.00
MARCH	0.00
APRIL	0.00

MAY	0.00
JUNE	0.00
JULY	0.00
AUGUST	0.00
SEPTEMBER	0.00
OCTOBER	0.00
NOVEMBER	0.00
DECEMBER	0.00
TOTAL	0.00

NOTE X (NOTE 19)

EXTERNAL LOAN DATA : A

S/No	Creditor	project	Original Currency	Loan Amount	Loan Outstandiong(Dollar Equivalent) as at 31st Dec, 2021	Naira exchange Rate as at 31st Dec, 2021	Naira Equivalent as at 31st Dec, 2021	Naira Equivalent as at 31st Dec, 2020
		Oyo State Ibadan Water Suply II						
1	AFDF	ADF(100%) CHF	CHF	174,585.90	114,724.70	412.99	47,380,153.85	45,333,463.59
2	AFDF	Oyo State Ibadan Water Suply ADF(100%) DEM	EUR	200,370.40	136,140.98	412.99	56,224,863.33	56,234,937.07
3	AFDF	Oyo State Ibadan Water Suply Project ADF(100%) U	USD	4,580,694.10	3,076,316.85	412.99	1,270,488,095.88	1,227,450,437.40
4	AFDF	Oyo State Ibadan Water Suply Project ADF(100%) E	EUR	148,118.50	100,638.65	412.99	41,562,756.06	41,570,158.53
5	AFDF	Oyo Health System Dev IV - ADF	EUR	1,606,762.80	1,655,158.63	412.99	683,563,961.48	625,477,198.54
6	BADE	Oyo Health System Dev IV - ADF	USD	2,297,146.00	2,113,374.37	412.99	872,802,481.07	811,811,438.20
7	IDA	Oyo State Small Earth Dam Construction/Rehab	USD	1,500,000.00	197,379.40	412.99	81,515,718.41	84,249,963.40
8	IDA	Oyo State 3rd Multi State Agric Dev Project - IDA	XDR	12,227,452.90	2,139,187.75	412.99	883,463,148.87	1,153,334,607.29
9	IDA	Oyo State 2nd Multi State Round - IDA	XDR	27,873,085.60	11,703,322.26	412.99	4,833,355,060.16	4,906,035,270.86
10	IDA	Oyo State Health System Development - IDA	XDR	1,085,000.00	1,157,906.57	412.99	478,203,834.34	462,275,312.13
11	IDA	Oyo State Universal Basic Education - IDA	USD	5,000,000.00	1,515,517.09	412.99	625,893,403.00	623,396,494.20
12	IDA	Oyo State HIV/AIDS Programme	XDR	2,704,163.10	2,715,016.36	412.99	1,121,274,606.52	1,128,487,532.35

		TOTAL (A)			85,267,618.51		35,214,673,769.29	31,806,088,350.97
20		Agricultural Marketing Project	EUR	3,500,000.00	3,962,000.17	412.99	1,636,266,452.04	
		Oyo State Rural Access						
19	IDA	Oyo State Community & Social Dev Proj (Adtd Fin)- I	USD	4,000,000.00	3,670,000.00	412.99	1,515,673,300.00	_
18	IDA	Oyo State - Ibadan Urban Flood Management Project - IDA	XDR	129,100,000.00	33,792,478.08	412.99	13,955,955,522.40	15,309,896,851.03
17	IDA	Oyo State Youth Empowerment & Social Support Opor	USD	18,000,000.00	0.00	412.99	0.00	-
16	IDA	Oyo State 2nd (HIV/AIDS) Programme	XDR	3,343,202.00	3,779,287.72	412.99	1,560,808,035.48	1,479,787,462.00
15		Oyo State Third National Fadama II - IDA	XDR	2,551,758.00	3,321,439.64	412.99	1,371,721,356.92	
14	IDA	Oyo State National Fadama II - IDA	XDR	4,872,000.00	4,869,986.14	412.99	2,011,255,575.96	1,925,911,398.46
13	IDA	Oyo State Local Empowerment & Environment - IDA	USD	6,559,679.00	5,247,743.15	412.99	2,167,265,443.52	1,924,835,825.92
		- IDA						

## OYO STATE DOMESTIC DATA AS AT 31ST DECEMBER, 2021

DOMESTIC DEBT: B NOTES 24 & 26

				LOAN OUTSTANDING	LOAN OUTSTANDING
				AS AT 31ST DEC,	AS AT 31ST DEC,
S/NO	CREDITORS	PROJECTS	LOAN AMOUNT	2021	2020
	Polaris & Access				
1	Bank	OYO STATE DEVELOPMENT BOND	4,800,000,000.00	0.00	0.00
	Heritage &				
2	Polaris Bank	SALARY BAIL OUT	17,305,381,298.87	15,391,358,884.90	15,664,950,519.95

		TOTAL A+B		177,532,496,664.22	126,028,904,463.03
		TOTAL B		142,317,822,894.93	94,222,816,112.06
		SUB-TOTAL		34,393,024,102.75	34,492,008,029.26
		OTHER DEBTS		12,845,000.00	
13		PENDING LITIGATIONS ( ACCORDING TO MDA)		106,468,643.85	106,468,643.85
12		OUTSTANDING CONTRACTORS LIABILITIES (ACCORDING TO MDA)		4,338,068,360.63	5,259,949,489.82
11		PENSION AND GRATUITY DUE		29,935,642,098.27	29,125,589,895.59
		SUB-TOTAL	124,597,407,246.15	107,924,798,792.18	59,730,808,082.80
10	CBN-First Bank	DIFFERENCIATED CASH RESERVES REQUIREMENT (DCRR)	50,000,000,000.00	50,000,000,000.00	0.00
9	Access Bank	COVID-19 HEALTH INTERVENTION	2,000,000,000.00	2,060,015,566.31	0.00
8	First Bank	COMMERCIAL AGRIC CREDIT SCHEME (FBN)	7,600,000,000.00	4,819,871,770.00	5,973,026,043.99
7	Access Bank	ACCESS BANK-BUDGET SUPPORT FACILITY (BSF)	17,569,000,000.00	15,498,906,447.29	17,520,117,752.72
6	FCMB	FCMB -UBEC-SUBEB COUNTERPART FUND (2020)	1,510,664,674.26	1,129,603,348.49	0.00
5	Access Bank	ACCESS BANK-UBEC-SUBEB COUNTERPART FUND (2014-2017)	4,648,701,881.08	1,759,595,814.68	2,949,313,430.07
4	Heritage Bank	EXCESS CRUDE OIL BACKED LOAN A/C (HERITAGE BANK)	10,000,000,000.00	8,985,324,653.87	9,138,765,654.81
3	Polaris & Access Bank	COOMERCIAL BANK LOAN RESTRUCTURED INTO FGN	9,163,659,391.94	8,280,122,306.64	8,484,634,681.26

## OPENING AND CLOSING BALANCES OF PROJECTS ACCOUNTS AS AT 31ST DECEMBER, 2021

LOAN :	1
--------	---

YEAR 2021 DRAW DOWN ACCOUNTS	DRAW DOWN ACCOUNTS	STATE COUNTERPART FUND ACCOUNTS	GRAND TOTAL
LOAN 1			
OPENING BALANCE			
IUFMP	50,804,058.13	1,432,937,157.31	1,483,741,215.44
FADAMA	47,034.40	3,546,054.31	3,593,088.71
YESSO	2,839,893.00	0.00	2,839,893.00
PWF	189,170.00	864,002.56	1,053,172.56
SACA	980,023.44	4,888,657.30	5,868,680.74
CSDA	542,255.39	25,386,905.03	25,929,160.42
SCTU	3,283,510.46	0.00	3,283,510.46
NEWMAP	0.00	572,000,000.00	572,000,000.00
RAAMP	0.00	336,315,483.73	336,315,483.73
AANRIN	9,415,116.66	46,041,981.29	55,457,097.95

TOTAL	68,101,061.48	2,421,980,241.53	2,490,081,303.01

**CLOSING BALANCE** 

	DRAW DOWN ACCOUNTS	STATE COUNTERPART FUND ACCOUNTS	GRAND TOTAL
IUFMP	144,356,876.52	1,160,098,622.70	1,304,455,499.22
YESSO	44,909,336.63	0.00	44,909,336.63
PWF	1,302.13	497,598.65	498,900.78
SACA	980,023.44	0.00	980,023.44
SCTU	23,712,250.53	0.00	23,712,250.53
NEWMAP	114,148.83	568,605,060.44	568,719,209.27
RAAMP	0.00	307,986,027.22	307,986,027.22
ANRIN	13,992,875.18	18,320,029.03	32,312,904.21
USSWIP	73,718.68	5,563,013.78	5,636,732.46
	228,140,531.94	2,061,070,351.82	2,289,210,883.76

LOAN 2	2 POLARIS & ACCESS
BANKS	ΣS

CLOSING BALANCE FOR YEAR 2020 MINUS DEDUCTIONS ON IUFMP FOR YEAR 2021		
Closing bal. 2020	399,651,740.00	
IUFMP Ded. 2021	-399,651,740.00	
Total	NIL	

CLOSI	NG BALANCES	
LOAN 1		2,289,210,883.76
LOAN 2		0.00
TOTAL		2,289,210,883.76

		REMARKS	
LOAN 1	IUFMP	BALANCES ON STATE COUNTERPART FUND ACCOUNT & DRAW DOWN ACCOUNT	
	POLARIS & ACCESS BANKS		
LOAN 2	BOND	BALANCES	
LOAN 3	OTHERS	BALANCES	

NOTE:	
IUFMP	Ibadan Urban Flood Management Project
YESSO	Youth Empowerment and Social Support Operation

PWF	Public Workfare
SACA	State Agency for the Control of HIV/AIDS
CSDA	Community and Social Development Agency
SCTU	State Cash Transfer unit
NEWMAP	Nigeria Erosion and watershed Management Project
RAAMP	Rural Access and Agricultural marketing project
ANRIN	Accelerating Nutrition Results in Nigeria
USSWIP	

## NOTE XI

NO. 12	CLOSING BOOK BALANCES OF OTHER FUNDS OF THE GOVERNMENT	
Certified Bank Balances	407,429,157.72	
add Dividend Warrant	8,827,085.58	
FCMB Interest Account	525,865.78	
UBA-Iwo Road Interest Account	5,318,705.03	
Total	422,100,814.11	

NO. 16		
Year	2021	2020
List of Outstanding Imprests	120,543,523.60	215,363,523.66

STAT.				
2	INVESTMENTS AND OTHER CASH ASSETS:		2021	2020
	FEDERAL/ STATE/ LOCAL GOVERNMENT			
	INVESTMENTS	15	3,900.00	4,065.00
	IMPRESTS	16	120,543,523.60	215,363,523.66
	ADVANCES	17	3,526,709,328.86	2,785,809,540.14
	REVOLVING LOANS GRANTED	18	1,368,785,924.08	1,423,936,229.19
	INTANGIBLE ASSETS	STAT. 2 (Balances)	315,846,154,412.05	194,160,892,045.61
	TOTAL INVESTMENTS AND OTHER CASH ASSETS		320,862,197,088.59	198,586,005,403.60

NO.27	
	BIR'S PERSONAL TAXES OF #29,085,052,924.30 WAS INCLUSIVE OF
12020725*	<b>CIVIL SERVANTS PAYE OF #5,426,059,590.80</b>

		NOTES TO THE GENERAL PURPOSE FINANCIAL STATEMENTS FOR THE YEAR ENDED 31ST DECEMBER, 2021 - CONTD			
I		TAX GENERAL	Ι	Ι	1 1
NOTE NO.27	Agency Code: 022000800100	Agency Name: Oyo State Board of Internal Revenue (BIR)	Actual 2021	Budget 2021	Variance
	<b>Economic Code</b>				
	12	INDEPENDENT REVENUE			
	1201	TAX REVENUE			
	120101	PERSONAL TAXES			
	12010101	PERSONAL TAXES*	20,141,669,696.72	35,500,000,000.00	(15,358,330,303.28)
	12010101	DIRECT PAYMENT INTO UBA FAAC A/C (FED. MDAs PAYE)	8,943,383,227.58	9,037,027,964.66	(93,644,737.08)
	12010104	CAPITAL GAIN TAX	145,835,982.90	200,000,000.00	(54,164,017.10)
	12010105	WITHOLDING TAXES	2,008,097,249.89	4,230,000,000.00	(2,221,902,750.11)
	12010106	TAX AUDIT	243,529,002.73	559,000,000.00	(315,470,997.27)
	12010107	DIRECT ASSESSMENTS	1,045,311,486.62	2,000,000,000.00	(954,688,513.38)
	12010107	DIRECT ASSESSMENT (INFORMAL SECTOR)	227,302,933.06	1,500,000,000.00	(1,272,697,066.94)
	12010108	POOLS BETTING/CASINO/LOTO TAX			-
	TOTAL		32,755,129,579.50	53,026,027,964.66	(20,270,898,385.16)
	Agency Code	Agency Name;Oyo State Gaming Board	Actual 2021	Budget 2021	Variance
	Economic Code				
	12010108	CASINO/LOTTO TAX	311,205,504.23	271,500,000.00	39,705,504.23

	TOTAL		311,205,504.23	271,500,000.00	39,705,504.23
		NOTES TO THE GENERAL PURPOSE FINANCIAL STATEMENTS FOR THE YEAR EN TAX REVENUE - CONTD	NDED 31ST DECEMB	ER, 2021 - CONTD	
NOTE NO.27	Agency Code: 021500100100	Agency Name: Ministry Of Agriculture, Natural Resources And Rural Development			
contd			Actual 2021	Budget 2021	Variance
	Economic Code				
	12010102	CATTLE TAX	92,250,000.00	200,000,000.00	(107,750,000.00)
	12010107	DIRECT ASSESSMENTS	8,918,750.00	51,500,000.00	(42,581,250.00)
	TOTAL		101,168,750.00	251,500,000.00	(150,331,250.00)
NOTE NO.27 - contd	Agency Code: 026000100100	Agency Name: Ministry Of Lands, Housing & Urban Development	Actual 2021	Budget 2021	Variance
contu	Economic Code		Actual 2021	Duuget 2021	Variance
	12010106	TAX AUDIT	321,008,680.01	1,500,000,000.00	(1,178,991,319.99)
	TOTAL		321,008,680.01	1,500,000,000.00	(1,178,991,319.99)
	GRAND TOTAL		33,488,512,513.74	55,049,027,964.66	-21,560,515,450.92
		NOTES TO THE GENERAL PURPOSE FINANCIAL STATEMENTS FOR THE YEAR ENDED 31ST DECEMBER, 2021 - CONTD			
		LICENCES - GENERAL			

NOTE NO.28	Agency Code: 022000800100	Agency Name: Oyo State Board of Internal Revenue (BIR)	Actual 2021	Budget 2021	Variance
	Economic Code				
	1202	NON-TAX REVENUE			
	120201	LICENCES - GENERAL			
	12020132	MOTOR VEHICLE/DEALER LICENCES	260,599,720.00	1,010,000,000.00	(749,400,280.00)
	12020133	DRIVERS' LICENCES	363,600.00	200,000,000.00	(199,636,400.00)
	12020138	HACKNEY PERMITS	42,847,505.00	100,000,000.00	(57,152,495.00)
	12020154	VEHICLE REGISTRATION	389420061.6	1,000,000,000.00	(610,579,938.37)
	12020155	LEARNERS' PERMIT	21,287,000.00	50,000,000.00	(28,713,000.00)
	TOTAL		714,517,886.63	2,360,000,000.00	(1,645,482,113.37)
NOTE NO.28	Agency Code	Agency Name;Oyo State Gaming Board	Actual 2021	Budget 2021	Variance
	Economic Code				
	120220129	CASINO/LOTTO LICENCES	48,050,246.89	78,500,000.00	(30,449,753.11)
	TOTAL		48,050,246.89	78,500,000.00	(30,449,753.11)
		NOTES TO THE GENERAL PURPOSE FINANCIAL STATEMENTS FOR CONTD	R THE YEAR ENDED 31ST DECEMB	ER, 2021 -	
		LICENCES - GENERAL - CONTD			

NOTE NO.28	Agency Code:				
-contd	022200100100	Agency Name: Ministry Of Trade, Investment And Cooperatives	Actual 2021	Budget 2021	Variance
	12020148	REGISTRATION OF BUSINESS PREMISES	121,878,692.87	125,000,000.00	(3,121,307.13)
	12020156	REGISTRATION OF COOPERATIVES SOCIETIES/ UNIONS	8,385,000.00	4,000,000.00	4,385,000.00
	12020157	OTHER REGISTRATION	6,310,000.00	2,500,000.00	3,810,000.00
	TOTAL		136,573,692.87	131,500,000.00	5,073,692.87
NOTE NO.28 -contd	Agency Code: 021500100100	Agency Name: Ministry Of Agriculture, Natural Resources And Rural Development			-
	12020139	PRODUCE STORE AND STORE KEEPER LICENCE	2,830,000.00	4,366,227.50	(1,536,227.50)
	12020140	FEED MILLERS AND VENDORS' LICENCE	247,600.00	1,000,000.00	(752,400.00)
	12020150	REGISTRATION OF PRIVATE FISH FARMS/COLD ROOMS	1,390,000.00	23,450,000.00	(22,060,000.00)
	12020157	OTHER REGISTRATIONS	3,229,900.00	16,000,000.00	(12,770,100.00)
	TOTAL		7,697,500.00	44,816,227.50	(37,118,727.50)
		NOTES TO THE GENERAL PURPOSE FINANCIAL STATEMENTS FOR THE YEAR E CONTD	NDED 31ST DECEMB	ER, 2021 -	
		LICENCES-GENERAL - CONTD			
NOTE NO.29	Agency Code: 051700100100 Economic Code	Agency Name: Ministry of Education Science And Technology	Actual 2021	Budget 2021	Variance
	Economic Code				-

	12020135	PRIVATE SCHOOLS LICENCES	226,885,450.00	200,000,000.00	26,885,450.00
	TOTAL		226,885,450.00	200,000,000.00	26,885,450.00
NOTE NO.29	Agency Code: 052100100100	Agency Name: Ministry of Health	Actual 2021	Budget 2021	Variance
	12020134	PATENT MEDICINE & DRUG STORES LICENSES	0.00	2,000,000.00	(2,000,000.00)
	12020157	OTHER REGISTRATIONS (PPP)	17944671.52	8,000,000.00	9,944,671.52
	TOTAL		17,944,671.52	10,000,000.00	7,944,671.52
NOTE NO.29	Agency Code: 051305100100	Agency Name: Agency for Youth Development	Actual 2021	Budget 2021	Variance
	12020109	REGISTRATION OF VOLUNTARY ORGANISATIONS	343,500.00	250,000.00	93,500.00
	TOTAL		343,500.00	250,000.00	93,500.00
		NOTES TO THE GENERAL PURPOSE FINANCIAL STATEMENTS FOR THE YEAR ENDED 31ST DECEMBER, 2021 - CONTD			
		LICENCES- GENERAL - CONTD			
NOTE NO.29	Agency Code: 023605200100	Agency Name: Oyo State Tourism Board	Actual 2021	Budget 2021	Variance
	12020137	REGISTRATION OF HOTELS/ RESTAURANTS/ FAST FOOD OUTLETS/ NIGHT CLUBS/DANCE BARS/SPORT CLUBS	15,627,250.00	20,000,000.00	(4,372,750.00)
	12020157	OTHER REGISTRATIONS	0.00	5,000,000.00	(5,000,000.00)
	TOTAL		15,627,250.00	25,000,000.00	

					(9,372,750.00)
NOTE NO.29	Agency Code: 012300100200	Agency Name: Oyo State Signage & Advertising Agency	Actual 2021	Budget 2021	Variance
	12020157	OTHER REGISTRATIONS	458,802,898.13	1,000,000,000.00	(541,197,101.87)
	TOTAL		458,802,898.13	1,000,000,000.00	(541,197,101.87)
NOTE NO.29	Agency Code:023400100100	Agency Name:Ministry Of Public Works And Transport	Actual 2021	Budget 2021	Variance
	12020144	HEAVY VEHINCLE PERMIT	3,043,500.00	3,000,000.00	43,500.00
	12020151	REGISTRATION OF RIGHT WAYS	0.00	3,000,000.00	(3,000,000.00)
	12020152	REGISRATION OF PRIVATE DRIVING SCHOOL	6,330,020.00	8,200,000.00	(1,869,980.00)
	12020157	OTHER REGISTRATION	0.00	2,600,000.00	(2,600,000.00)
	TOTAL		9,373,520.00	16,800,000.00	(7,426,480.00)
NOTE NO.29	Agency Code:022905400100	Agency Name:OYO STATE DRIVERS INSTITUTE	Actual 2021	Budget 2021	Variance
	12020152	REGISTRATION OF PRIVATE DRIVING SCHOOLS	0.00	20,000,000.00	(20,000,000.00)
	TOTAL		0.00	20,000,000.00	(20,000,000.00)

NOTE NO.30	Agency Code: 011100100100	Agency Name: Office of the Executive Governor	Actual 2021	Budget 2021	Variance
	Economic Code				-
	12020151	REGISTRATION OF RIGHT WAYS	336,957,343.00	0.00	336,957,343.00
	TOTAL		336,957,343.00	0.00	336,957,343.00
NOTE NO.30	Agency				
	Code:012300400100	Agency Name:BROADCASTING CORPORATION OF OYO STATE	Actual 2021	Budget 2021	Variance
	12020157	OTHER REGISTRATION	102,856,802.56	210,000,000.00	(107,143,197.44)
	TOTAL		102,856,802.56	210,000,000.00	(107,143,197.44)
	GRAND TOTAL		2,075,630,761.60	4,096,866,227.50	2,021,235,465.90
		NOTES TO THE GENERAL PURPOSE FINANCIAL STATEMENTS FOR THE YEAR EN CONTD	DED 31ST DECEMB	ER, 2021 -	
		FEES - GENERAL			
NOTE NO.31	Agency Code: 022000800100	Agency Name: Oyo State Board of Internal Revenue (BIR)	Actual 2021	Budget 2021	Variance
	Economic Code			0	
	1202	NON-TAX REVENUE			
	120204	FEES - GENERAL			
	12020426	TENDER FEES	0.00	1,000,000.00	(1,000,000.00)
	12020444	CHANGE OF OWNERSHIP FEES	2,161,850.00	0.00	2,161,850.00

	12020447	DEVELOPMENT LEVIES	27,254,522.03	100,000,000.00	(72,745,477.97)
	12020449	INSPECTION FEES	208,441,661.00	500,000,000.00	(291,558,339.00)
	12020474	STAMP DUTY	142,332,048.88	450,000,000.00	(307,667,951.12)
	TOTAL		380,190,081.91	1,051,000,000.00	(670,809,918.09)
		NOTES TO THE GENERAL PURPOSE FINANCIAL STATEMENTS FOR THE YEAR ENCONTD	NDED 31ST DECEMB	SER, 2021 -	
		FEES GENERAL - CONTD			
NOTE NO.31					
- contd	Agency Code: 022200100100	Agency Name: Ministry Of Trade, Investment And Cooperatives	Actual 2021	Budget 2021	Variance
	Economic Code				
	12020451	SCHOOL/TUITION /EXAMINATION FEES	820,300.00	300,000.00	520,300.00
	12020478	RENEWAL FEES	39,577,047.65	23,400,000.00	16,177,047.65
	TOTAL		40,397,347.65	23,700,000.00	16,697,347.65
		NOTES TO THE GENERAL PURPOSE FINANCIAL STATEMENTS FOR THE YEAR ENDED 31ST DECEMBER, 2021 - CONTD			
		FEES GENERAL - CONTD			
NOTE NO.32	Agency Code: 021500100100	Agency Name: Ministry Of Agriculture, Natural Resources And Rural Development	Actual 2021	Budget 2021	Variance
	Economic Code				-
	12020445	AGRICULTURAL/VETENARY SERVICES FEES	2,124,390.00	62,000,000.00	(59,875,610.00)
	12020447	DEVELOPMENT LEVIES			

			3,927,875.00	2,000,000.00	5,927,875.00
	12020449	INSPECTION FEES	2,052,203.00	80,000,000.00	(77,947,797.00)
	12020450	TIMBER & FOREST FEES	10,045,410.00	25,000,000.00	(14,954,590.00)
	12020457	ACCEPTANCE FEES/CHARGES	3,000.00	4,500,000.00	(4,497,000.00)
	12020460	REGISTRATION OF DOCUMENTS	106000.00	0.00	106,000.00
	12020462	PRODUCE GRADING FEES	4,286,025.00	16,500,000.00	(12,213,975.00)
	12020478	RENEWAL FEES	0.00	1,000,000.00	(1,000,000.00)
	TOTAL		22,544,903.00	191,000,000.00	(168,455,097.00)
		NOTES TO THE GENERAL PURPOSE FINANCIAL STATEMENTS FOR THE YEAR ENDED 31ST DECEMBER, 2021 - CONTD			
NOTE NO.32 - contd	Agency Code: 23400100100	FEES GENERAL - CONTD         Agency Name: Ministry of Works and Transport	Actual 2021	Budget 2021	Variance
	Economic Code				-
	12020404	TRADE UNION FEES	373,000.00	25,000,000.00	(24,627,000.00)
	12020410	ELECTRICAL ISPECTORATE FEES	7,500.00	0.00	7,500.00
	12020415	TRADE TESTING FEES	13,000.00	0.00	13,000.00
	12020417	CONTRACTOR REGISTRATION FEES	21,000.00	0.00	21,000.00
	12020420	ACCREDITATION FEES	0.00	25,000,000.00	

					25,000,000.00
	12020426	TENDER FEES	4,550,000.00	1,600,000.00	2,950,000.00
	12020427	FIRE SAFETY CERTIFICATE FEES	20,000.00	1,000,000.00	(980,000.00)
	12020437	SURVEY/PLANNING/BUILDING FEES	30,000.00	1,500,000.00	(1,470,000.00)
	12020438	AGENCY FEES	0.00	258,000,000.00	258,000,000.00
	12020441	ASSOCIATION FEES	0.00	3,000,000.00	3,000,000.00
	12020449	INSPECTION FEES	35,862,346.00	39,600,000.00	(3,737,654.00)
	12020452	PARKING FEES	0.00	45,000,000.00	45,000,000.00
	12020453	ADMINISTRATION FEES/CHARGES	2,192,000.00	0.00	2,192,000.00
	12020475	PARK DEVELPOMENT LEVY	0.00	50,000,000.00	50,000,000.00
	12020477	ENVIRONMENTAL DEVELOPMENT CHARGES/LEVY	0.00	75,000,000.00	75,000,000.00
	12020478	RENEWAL FEES	9,236,250.00	3,500,000.00	5,736,250.00
	12020480	IMPOUNDED TOWED VEHICLE FEES	58,626,590.00	100,000,000.00	(41,373,410.00)
	12020481	SITE INVESTIGATION AND MATERIAL TESTING FEES	786,500.00	5,000,000.00	(4,213,500.00)
	TOTAL		111,718,186.00	633,200,000.00	(521,481,814.00)
NOTE NO.32 - contd	Agency Code: 052110200100	Agency Name: Oyo State Hospitals' Management Board	Actual 2021	Budget 2021	Variance

	12020440	LABORATORY FEES	114,946,400.00	350,000,000.00	(235,053,600.00)
	TOTAL		114,946,400.00	350,000,000.00	(235,053,600.00)
		NOTES TO THE GENERAL PURPOSE FINANCIAL STATEMENTS FOR THE YEAR ENDED 31ST DECEMBER, 2021 - CONTD			
NOTE NO.33	Agency Code: 026000100100	FEES GENERAL - CONTD         Agency Name : Ministry Of Lands, Housing & Urban Development	Actual 2021	Budget 2021	Variance
	12020420	ACCREDITATION	488,453,657.15	209,000,000.00	279,453,657.15
	12020426	TENDER FEES	0.00	500,000.00	(500,000.00)
	12020430	ENVIRONMENTAL IMPACT ASSESSMENT FEES	0.00	1,000,000.00	(1,000,000.00)
	12020436	DEEDS REGISTRATION FEES	58,892,806.00	20,000,000.00	38,892,806.00
	12020447	DEVELOPMENT LEVIES	105,000.00	2,000,000.00	(1,895,000.00)
	12020449	INSPECTION FEES	12,987,569.01	20,000,000.00	(7,012,430.99)
	12020453	ACCEPTANCE FEE	17,298,366.18	100,000,000.00	(82,701,633.82)
	12020458	CONSENT FOR TRANSACTIONS ON LAND AND LANDED PROPERTIES	431,071,650.88	370,000,000.00	61,071,650.88
	12020460	REGISTRATION OF DOCUMENTS	30,337,012.00	40,200,000.00	(9,862,988.00)
	12020461	CERTIFICATE OF OCCUPANCY	28,722,943.20	50,000,000.00	(21,277,056.80)
	12020472	CERTFIY TRUE COPIES OF LANDED INSTRUMENT	8,993,646.00	10,000,000.00	(1,006,354.00)
	12020481	SITE INVESTIGATION & MATERIAL TESTING FEE	1,942,008.00	5,000,000.00	(3,057,992.00)

[		NOTES TO THE GENERAL PURPOSE FINANCIAL STATEMENTS FOR THE YEAR EN CONTD FEES GENERAL - CONTD	DED 31ST DECEMB	ER, 2021 -	
	TOTAL		0.00	500,000.00	(500,000.00)
	12020601	FEES FOR SALES OF PUBLIC SERVICE PUBLICATION	0.00	125,000.00	(125,000.00)
	12020458	SCHOOL/TUITION/EXAMINATION FEES	0.00	125,000.00	(125,000.00)
	12020451	FEES FOR CONVERSION	0.00	125,000.00	(125,000.00)
	12020420	ACCREDITATION FEES	0.00	125,000.00	(125,000.00)
	ECONOMIC CODE	REVENUE			
NOTE NO.33	AGENCY CODE:012500100100	Agency Name: Office Of The Head Of Service	Actual 2021	Budget 2021	Variance
	TOTAL		1,225,619,449.65	947,700,000.00	277,919,449.65
	12020492	REVALIDATION OF OLD PERMIT AND CHANGE OF TITLE	123,778,624.23	100,000,000.00	23,778,624.23
	12020491	CHANGE OF USE FEE	19,929,482.00	10,000,000.00	9,929,482.00
	12020490	CLEARANCE FEES ON OTHER DEVELOPMENT	6,385.00	5,000,000.00	(4,993,615.00)
	12020483	SEARCH FEE FOR PROPERTY TITLE	3,100,300.00	5,000,000.00	(1,899,700.00)

NOTE NO.33 - contd	Agency Code: 051700100100 Economic Code	Agency Name: Ministry Of Education Science And Technology	Actual 2021	Budget 2021	Variance
	12020451	SCHOOL/TUTION/EXAMINATION FEES	64,238,000.00	75,000,000.00	(10,762,000.00)
	TOTAL		64,238,000.00	75,000,000.00	(10,762,000.00)
NOTE NO.33 - contd	Agency Code: 032605100100	Agency Name: The Judiciary, High Court Of Justice	Actual 2021	Budget 2021	Variance
	12020401	COURT FEES			-
	12020484 TOTAL	CUSTOMARY COURT PROBATE FEES	242,112,222.83 242,112,222.83	368,375,000.00 368,375,000.00	(126,262,777.17) (126,262,777.17)
NOTE NO.33 - contd	Agency Code: 032605100100C	Agency Name: MULTI-DOOR COURT HOUSE.	Actual 2021	Budget 2021	Variance
	12020426	TENDER FEES	5,211,532.00	15,000,000.00	(9,788,468.00)
	TOTAL		5,211,532.00	15,000,000.00	(9,788,468.00)
NOTE NO.33 - contd	Agency Code: 031801100100	Agency Name: Judicial Service Commission	Actual 2021	Budget 2021	Variance

	12020401	COURT FEES	6,853,658.60	5,000,000.00	1,853,658.60
	TOTAL		6,853,658.60	5,000,000.00	1,853,658.60
		NOTES TO THE GENERAL PURPOSE FINANCIAL STATEMENTS FOR THE YEAR ENDED 31ST DECEMBER, 2021 - CONTD			
		FEES GENERAL - CONTD			
NOTE NO.33	Agency Code: 014000100100	Agency Name: Office of the Auditor-General (State)			
contd	Economic Code		Actual 2021	Budget 2021	Variance
	Economic Code				
	12020468	AUDIT FEES	940,600.00	1,000,000.00	(59,400.00)
	TOTAL		940,600.00	1,000,000.00	(59,400.00)
NOTE NO.33	Agency Code: 014000100200				
- contd		Agency Name: Office Of The Auditor General (Local Governments)	Actual 2021	Budget 2021	Variance
	12020468	AUDIT FEES	284,363,691.79	500,000,000.00	(215,636,308.21)
	TOTAL		284,363,691.79	500,000,000.00	(215,636,308.21)
NOTE NO.33 - contd	Agency Code: 012500500100	Agency Name: Ministry of Establishments and Training	Actual 2021	Budget 2021	Variance
	12020417	CONTRACTOR REGISTRATION FEES	25,000.00	6,000,000.00	(5,975,000.00)

	12020420	ACCREDITATION FEES	8,495,050.00	4,000,000.00	4,495,050.00
	12020451	SCHOOL/TUITION/EXAMINATION FEES	818,500.00	3,000,000.00	(2,181,500.00)
	12020457	ACCEPTANCE FEES	0.00	1,000,000.00	(1,000,000.00)
	12020471	OTHER CONTRACT FEES	0.00	1,000,000.00	(1,000,000.00)
	TOTAL		9,338,550.00	15,000,000.00	(5,661,450.00)
NOTE NO.33	Agency				
contd	Code:012500100100	Agency Name:Office Of The Head Service	Actual 2021	Budget 2021	Variance
	12020420	ACCREDITATION FEES	0.00	500,000.00	(500,000.00)
		TOTAL	0.00	500,000.00	(500,000.00)
		NOTES TO THE GENERAL PURPOSE FINANCIAL STATEMENTS FOR THE YEAR ENDED 31ST DECEMBER, 2021 - CONTD			
		FEES GENERAL - CONTD			
NOTE NO.34	Agency Code: 012500600100	Agency Name: Simeon Adebo Staff Development Centre	Actual 2021	Budget 2021	Variance
	12020448	BUSINESS TRADE OPERATION FEES	390,000.00	1,000,000.00	(610,000.00)
	12020451	SCHOOL/TUTION EXAMINATION FEES	2,578,340.00	9,500,000.00	(6,921,660.00)
	12020454	TRANSCRIPTS	460,500.00	1,000,000.00	(539,500.00)
	12020487	SCRAP METAL HAULAGE	0.00	200,000.00	(200,000.00)
	TOTAL		3,428,840.00	11,700,000.00	

					(8,271,160.00)
NOTE NO.34	Agency Code: 32600100100	Agency Name: Ministry of Justice	Actual 2021	Budget 2021	Variance
	12020401	COURT FEES	0.00	500,000.00	(500,000.00)
	12020453	ADMINISTRATION FEES/CHARGES	84,388,315.08	100,000,000.00	(15,611,684.92)
	12020466	CHARGES ON CONTRACT AGREEMENTS/FILLING FEES	74,021,937.05	500,000,000.00	(425,978,062.95)
	12020485	JUSTICE OF PEACE	604,000.00	2,500,000.00	(1,896,000.00)
	TOTAL		159,014,252.13	603,000,000.00	(443,985,747.87)
NOTE NO.34	Agency Code: 032600100100B	Agency Name: Oyo State Customary Court Of Appeal	Actual 2021	Budget 2021	Variance
	12020425	COURT SUMMONS FEES	4,920,290.00	10,000,000.00	(5,079,710.00)
	12020484	CUSTOMARY COURT PROBATE FEES	49,700,448.16	40,000,000.00	9,700,448.16
	TOTAL		54,620,738.16	50,000,000.00	4,620,738.16
		NOTES TO THE GENERAL PURPOSE FINANCIAL STATEMENTS FOR THE YEAR ENDED 31ST DECEMBER, 2021 - CONTD			
		FEES GENERAL - CONTD			
NOTE NO.34 - contd	Agency Code: 051700800100	Agency Name: Oyo State Library Board	Actual 2021	Budget 2021	Variance
	12020413	FILMS CENSORSHIP/PRODUCTION FEES	3,000.00	0.00	3,000.00

	12020420				
	12020420	ACCREDITATION FESS	294,000.00	1,000,000.00	(706,000.00)
	12020448	BUSINESS TRADE/OPERATING FEES	148,100.00	500,000.00	(351,900.00)
	12020453	ADMINISTRATION FEES/CHARGES	119,300.00	500,000.00	(380,700.00)
	TOTAL		564,400.00	2,000,000.00	(1,435,600.00)
NOTE NO.34 - contd	Agency Code: 052100100100	Agency Name: Ministry of Health	Actual 2021	Budget 2021	Variance
	12020420	ACCREDITATION FEES	1,405,000.00	7,000,000.00	(5,595,000.00)
	12020426	TENDER FEES	0.00	400,000.00	(400,000.00)
	12020440	LABORATORY FEES	9,336,550.14	6,000,000.00	3,336,550.14
	12020449	INSPECTION FEES	4,076,515.00	5,000,000.00	(923,485.00)
	12020451	SCHOOL/TUITION/EXAMINATION FEES	2,972,000.00	5,600,000.00	(2,628,000.00)
	12020453	RENEWAL FEES	14,843,250.40	16,000,000.00	(1,156,749.60)
	TOTAL		32,633,315.54	40,000,000.00	(7,366,684.46)
		NOTES TO THE GENERAL PURPOSE FINANCIAL STATEMENTS FOR THE YEAR ENDED 31ST DECEMBER, 2021 - CONTD			
NOTE NO.35	Agency Code: 055100100100	FEES GENERAL - CONTD         Agency Name: Ministry Of Local Government And Chieftaincy Matters	Actual 2021	Budget 2021	Variance

	12020417	Contractor registration Fees	5,000.00	5,000.00	0.00
	12020418	Marriage Registration	11,142,500.00	57,877,500.00	(46,735,000.00)
	12020486	Chieftaincy petition/ preparation of instrument of office	280,000.00	1,450,000.00	(1,170,000.00)
	TOTAL		11,427,500.00	59,332,500.00	(47,905,000.00)
NOTE NO.35	Agency Code: 051400100100	Agency Name: Women Affairs Comm. Dev. Social Welfare & Poverty Alleviation	Actual 2021	Budget 2021	Variance
	12020453	ADMINTRATION FEES/CHARGES	535,000.00	~	(4,567,750.00)
	TOTAL		535,000.00	5,102,750.00	(4,567,750.00)
		NOTES TO THE GENERAL PURPOSE FINANCIAL STATEMENTS FOR THE YEAR ENDED 31ST DECEMBER, 2021 - CONTD			
NOTE		FEES GENERAL - CONTD			
NOTE NO.35 - contd	Agency Code: 053500100100	Agency Name: Ministry of Environment and Water Resources	Actual 2021	Budget 2021	Variance
	Economic Code			~~~~~~~~~~~~~~~~~~~~~~~~~~~~~~~~~~~~~~~	-
	12020426	Tender Fees	50,000.00	1,000,000.00	(950,000.00)
	12020430	Environmental Impact Assessment Fees	5,894,500.00	6,000,000.00	(105,500.00)
	12020463	Stumpage/Forest Offences	10,134,600.00	10,000,000.00	(404,400.00)
	12020477	Environmental Development Charge/Levy	147,987,809.32	100,000,000.00	47,987,809.32
	12020487	Scrap Metal Haulage	17,358,000.00	15,000,000.00	2,358,000.00

	<u>12020488</u>	Vehicle Emission Charges	32,878,500.00	25,000,000.00	7,878,500.00
	12020478	Renewal of Fees	21,099,070.00	20,000,000.00	1,099,070.00
	12020478	Reliewal of rees	21,099,070.00	20,000,000.00	1,099,070.00
	12020450	Timber & Forest Fees	30,919,000.00	20,000,000.00	10,919,000.00
	TOTAL		266,321,479.32	197,000,000.00	69.321.479.32
				, ,	
NOTE NO.35					
- contd	Agency Code: 053505300100	Agency Name: Oyo State Solid Waste Management Authority	Actual 2021	Budget 2021	Variance
	10000 100		33,270.00	400,000,000.00	
	12020488	VEHICLE EMISSION CHARGES	30,585.00	100,000,000.00	(399,966,730.00)
	12020493	REFUSE DUMP USAGE CHARGE	50,585.00	100,000,000.00	(99,969,415.00)
			20,500.00	200,000,000.00	
	12020494	ENVIRONMENTAL MANAGEMENT CHARGES			(199,979,500.00)
	TOTAL		84,355.00	700,000,000.00	(699,915,645.00)
		NOTES TO THE GENERAL PURPOSE FINANCIAL STATEMENTS FOR THE YEAR ENDED 31ST DECEMBER, 2021 - CONTD			
		FEES GENERAL - CONTD			
NOTE NO.36	Agency Code: 051300100100	Agency Name: Ministry of Youth and Sports	Actual 2021	Budget 2021	Variance
	Economic Code				-
	12020420	ACCREDITATION FEES	131,000.00	1,000,000.00	(869,000.00)
	12020453	ADMINISTRATION FEES/CHARGES	813,100.00	1,500,000.00	(686,900.00)
	TOTAL		944,100.00	2.500.000.00	(1,555,900.00)

NOTE NO.36	Agency Code: 022800100100	Agency Name: Solid Minerals	Actual 2021	Budget 2021	Variance
	12020464	HAULAGE FEES	39,419,460.00	250,000,000.00	(210,580,540.00)
	TOTAL		39,419,460.00	250,000,000.00	(210,580,540.00)
NOTE NO.36	Agency Code: 023400200100	Agency Name: Office of the Surveyor - General	Actual 2021	Budget 2021	Variance
	12020437	SURVEY /PLANNING/BUILDING FEES	76,947,186.32	279,000,000.00	(202,052,813.68)
	1202459	CHARTING FEES	0.00	3,000,000.00	(3,000,000.00)
	12020495	LODGEMENT OF RECORD COPIES BY PRIVATE REGISTERED SURVEYOR	24581500.00	15,000,000.00	9,581,500.00
	TOTAL		101,528,686.32	297,000,000.00	(195,471,313.68)
		NOTES TO THE GENERAL PURPOSE FINANCIAL STATEMENTS FOR THE YEAR ENDED 31ST DECEMBER, 2021 - CONTD			
		FEES GENERAL - CONTD			
NOTE NO.36 - contd	Agency Code: 051705500100	Agency Name: Board For Technical And Vocational Education (Botaved)	Actual 2021	Budget 2021	Variance
	Economic Code				-
	12020451	SCHOOL/TUITION/EXAMINATION FEES	152,500.00	3,250,000.00	(3,097,500.00)
	TOTAL		152,500.00	3,250,000.00	(3,097,500.00)

NOTE NO.36 - contd	Agency Code: 051300100100	Agency Name: Shooting Stars Sports Club (3SC)	Actual 2021	Budget 2021	Variance
contu	12020465		Actual 2021	Duuget 2021	Variance
	12020465	GATE TAKINGS	0.00	5,000,000.00	(5,000,000.00)
	TOTAL		0.00	5,000,000.00	(5,000,000.00)
NOTE NO.36	Agency Code: 051300100100	Agency Name: Crown Football Club, Ogbomoso			-
contd			Actual 2021	Budget 2021	Variance
	12020465	GATE TAKINGS	0.00	1,300,000.00	(1,300,000.00)
	TOTAL		0.00	1,300,000.00	(1,300,000.00)
		NOTES TO THE GENERAL PURPOSE FINANCIAL STATEMENTS FOR THE YEAR ENDED 31ST DECEMBER, 2021 - CONTD			
		FEES GENERAL - CONTD			
NOTE NO.36 - contd	Agency Code: 011200400100	Agency Name: House of Assembly Service Commission	Actual 2021	Budget 2021	Variance
	Economic Code				
	12020420	ACCREDITATION FEES	162,000.00	500,000.00	(338,000.00)
	TOTAL		162,000.00	500,000.00	(338,000.00)
					-

NOTE NO.36	Agency Code: 022000300100	Agency Name: MINISTRY OF ECONOMIC, PLANNING & BUDGET.			
- contd			Actual 2021	Budget 2021	Variance
	12020420	ACCREDIATATION FEES	49,505.00	0.00	49,505.00
	TOTAL		49,505.00	0.00	49,505.00
NOTE NO.36 - contd	Agency Code: 051700100200	Agency Name: Agency for Adult and Non-Formal Education	Actual 2021	Budget 2021	Variance
	12020451	SCHOOL/TUITION/EXAMINATION FEES	67,400.00	500,000.00	(432,600.00)
	TOTAL		67,400.00	500,000.00	(432,600.00)
NOTE NO.36 - contd	Agency Code: 052100100100	Agency Name: Oyo State Health Insurance Agency	Actual 2021	Budget 2021	- Variance
	12020420	ACCREDITATION FEES	3,843.50	700,000,000.00	(699,996,156.50)
	TOTAL		3,843.50	700,000,000.00	(699,996,156.50)
NOTE NO.36					
contd	Agency Code:	Agency Name:Fire Services Agency	Actual 2021	Budget 2021	Variance
	12020426	TENDER FEES	5,000.00	1,000,000.00	995,000.00
	12020427	FIRE SAFETY CERTIFICATE FEES	39,334,620.00	20,000,000.00	19,334,620.00

	12020449	INSPECTION FEES	5,603,250.00	26,000,000.00	20,396,750.00
	12020451	SCHOOL/TUITION/EXAMINATION FEES	300,000.00	1,000,000.00	700,000.00
	TOTAL		45,242,870.00	48,000,000.00	2,757,130.00
NOTE NO.36					
NU.30	Agency				
contd	Code:051702100100	Agency Name:LAUTECH,Ogbomoso	Actual 2021	Budget 2021	Variance
	12020451	SCHOOLS/TUITION/EXAMINATION FEES	5,500,433,264.55	3,900,962,000.00	1,599,471,264.55
	TOTAL		5,500,433,264.55	3,900,962,000.00	1,599,471,264.55
NOTE					
NOTE NO.36					
-	Agency				
contd	Code:052102600100	Agency Name:LAUTECH TEACHING HOPITAL	Actual 2021	Budget 2021	Variance
	12020451	SCHOOLS/TUITION/EXAMINATION FEES	0.00	322,478,920.80	(322,478,920.80)
	TOTAL		0.00	322,478,920.80	(322,478,920.80)
NOTE					
NO.36	Agency				
contd	Code:051701800100	Agency Name: THE POLYTECHNIC, IBADAN	Actual 2021	Budget 2021	Variance
	12020451	SCHOOLS/TUITION/EXAMINATION FEES	1,432,311,966.00	1,836,459,595.00	(404,147,629.00)
	TOTAL		1,432,311,966.00	1,836,459,595.00	(404,147,629.00)

condAgency Code:0517019000Agency Name:EMMANUEL ALAYANDE COLLEGE OF EDUCATION,OYOActual 201Budget 201Variance12020451SCHOOLSTUITION/EXAMINATION FEES951,002,028.2400,000,00051,002,028.2NOTAImage: Construction of the second	NOTE NO.36					
TOTAL951,002,028.26400,000,000.00551,002,028.26NOTE NO.36 o contdAgency 	-		Agency Name:EMMANUEL ALAYANDE COLLEGE OF EDUCATION,OYO	Actual 2021	Budget 2021	Variance
Image: Note of the image: Note of t		12020451	SCHOOLS/TUITION/EXAMINATION FEES	951,002,028.26	400,000,000.00	551,002,028.26
N0.6 Code:051701900000Agency Agency Code:0517019000000Agency Agency Code:051701900000SCHOOLS/TUTION/EXAMINATION FEESActual 201Budget 202Budget 202OptionImage: Code:051701800200SCHOOLS/TUTION/EXAMINATION FEESImage: Code:051701800200Image: Code:05170180200Image: Code:05170180200020Imag		TOTAL		951,002,028.26	400,000,000.00	551,002,028.26
Image: body of the section of the s	NO.36 -		Agonov Nome: THE COLLECE OF EDUCATION LANI ATE	Actual 2021	Budget 2021	Variance
TOTALTOTAL(2)NOTE NO.36 · contdAgency 	contu	Coue.031701900300	Agency Name. THE COLLEGE OF EDUCATION, LANLATE	Actual 2021	Dudget 2021	v al lance
NOTE N0.36 ode:051701800200Agency Name:OKE-OGUN POLYTECHNIC,SAKIActual 2021Budget 2021Variance12020451SCHOOLS/TUITION/EXAMINATION FEES674,859,544.23370,000,000.00304,859,544.23NOTE N0.36 ode:051701900200Agency Name:OYO STATE COLLEGE OF AGRICULTURE&TECHNOLOGY,IGBOORA674,859,544.23370,000,000.00304,859,544.2312020451SCHOOLS/TUITION/EXAMINATION FEES674,859,544.23370,000,000.00304,859,544.23NOTE N0.36 ode:051701900200Agency Name:OYO STATE COLLEGE OF AGRICULTURE&TECHNOLOGY,IGBOORAActual 2021Budget 2021Variance12020451SCHOOLS/TUITION/EXAMINATION FEES235,028,903.87250,000,000.00(14,971,096.13)		12020451	SCHOOLS/TUITION/EXAMINATION FEES	42,192,773.00	132,869,685.00	(90,676,912.00)
N0.36 - Agency contAgency Agency Code:051701800200Agency Agency Agency Agency CODES/TUITION/EXAMINATION FEESAdenceBudge 2021Adence12020451SCHOOLS/TUITION/EXAMINATION FEES674,859,544.23370,000,000.00304,859,544.23MOTE NO.36 - Code:051701900200Imagency Agency Agen		TOTAL		42,192,773.00	132,869,685.00	(90,676,912.00)
TOTAL         674,859,544.23         370,000,000.00         304,859,544.23           NOTE         Agency         Agency Name:OYO STATE COLLEGE OF         Actual 2021         Budget 2021         Variance           1         12020451         SCHOOLS/TUITION/EXAMINATION FEES         235,028,903.87         250,000,000.00         (14,971,096.13)	NO.36 -		Agency Name:OKE-OGUN POLYTECHNIC,SAKI	Actual 2021	Budget 2021	Variance
NOTE NO.36 - contdAgency 		12020451	SCHOOLS/TUITION/EXAMINATION FEES	674,859,544.23	370,000,000.00	304,859,544.23
NO.36 - Code:051701900200Agency Name:OYO STATE COLLEGE OF AGRICULTURE&TECHNOLOGY,IGBOORAAdency Name:OYO STATE COLLEGE OF AGRICULTURE&TECHNOLOGY,IGBOORAAdency Name:OYO STATE COLLEGE OF Budget 2021Budget 2021Budget 2021Variance12020451SCHOOLS/TUTION/EXAMINATION FEES235,028,903.87250,000,000(14,971,096.13)		TOTAL		674,859,544.23	370,000,000.00	304,859,544.23
12020451         SCHOOLS/TUITION/EXAMINATION FEES         235,028,903.87         250,000,000.00         (14,971,096.13)	NO.36 -			Actual 2021	Budget 2021	Variance
		12020451				(14.071.006.12)
		12020451 TOTAL	SCHOOLS/TUTTION/EXAMINATION FEES	235,028,903.87	<b>250,000,000.00</b> <b>250,000,000.00</b>	(14,9/1,090.13)

					(14,971,096.13)
NOTE					
NO.36					
- contd	Agency Code:051701800300	Agency Name: ADESEUN OGUNDOYIN POLYTECHNIC, ERUWA	Actual 2021	Budget 2021	Variance
				200800 2022	
	12020451	SCHOOLS/TUITION/EXAMINATION FEES	360,635,826.72	249,328,298.00	111,307,528.72
	TOTAL		360,635,826.72	249,328,298.00	111,307,528.72
NOTE					
NO.36					
-	Agency				
contd	Code:052110400100	Agency Name:OYO STATE COLLEGE OF NURSING AND MIDWIFERY	Actual 2021	Budget 2021	Variance
	12020451	SCHOOLS/TUITION/EXAMINATION FEES	193,176,112.90	339,935,500.00	(146,759,387.10)
	TOTAL		193,176,112.90	339,935,500.00	(146,759,387.10)
NOTE NO.36					
-	Agency	Agency Name:OYO STATE COLLEGE OF HEALTH			
contd	Code:052110600100	SČIENCE&TECHNOLOGY,ELEYELE.	Actual 2021	Budget 2021	Variance
	12020451	SCHOOLS/TUITION/EXAMINATION FEES	41,474,000.00	73,300,000.00	(31,826,000.00)
				75,500,000.00	(31,020,000.00)
	TOTAL		41,474,000.00	73,300,000.00	(31,826,000.00)
	GRAND TOTAL		12,655,789,287.93	15,028,494,248.80	(2,372,704,960.87)

0		NOTES TO THE GENERAL PURPOSE FINANCIAL STATEMENTS FOR THE YEAR ENDED 31ST DECEMBER, 2021 - CONTD			
		FINES - GENERAL			
NOTE NO.37	Agency Code: 022000800100	Agency Name: Oyo State Board of Internal Revenue (BIR)	Actual 2021	Budget 2021	Variance
	Economic Code				-
	1202	NON-TAX REVENUE			-
	120205	FINES - GENERAL			_
	12020504	OTHER FINES	5,976.89	0.00	5,976.89
	TOTAL		5,976.89	0.00	5,976.89
NOTE NO.37	Agency Code: 032600100100	Agency Name: Ministry of Justice	Actual 2021	Budget 2021	Variance
	12020501	COURT FINES	7,446,110.00	20,000,000.00	(12,553,890.00)
	TOTAL		7,446,110.00	20,000,000.00	(12,553,890.00)
NOTE NO.37	Agency Code: 032600100100B	Agency Name: Oyo State Customary Court Of Appeal	Actual 2021	Budget 2021	Variance
	120205	FINES- GENERAL			-
	12020501	COURT FINES	1,547,500.00	5,000,000.00	(3,452,500.00)
	TOTAL		1,547,500.00	5,000,000.00	(3,452,500.00)
		NOTES TO THE GENERAL PURPOSE FINANCIAL STATEMENTS FOR THE YEAR ENDED 31ST DECEMBER, 2021 - CONTD			
		FINES - GENERAL CONTD			

NOTE NO.37					
- contd	Agency Code: 053500100100	Agency Name: Ministry of Environment and Water Resources	Actual 2021	Budget 2021	Variance
contu	Economic Code	Agency Name. Winistry of Environment and Water Resources	Actual 2021	Duuget 2021	V al lance
	12020505	Fines For Contravention Of Environmental Laws	6,569,000.00	6,000,000.00	569,000.00
	TOTAL		6,569,000.00	6,000,000.00	569,000.00
NOTE NO.37	Agency Code:	Agency Name : Ministry Of Lands, Housing & Urban Development			
contd	026000100100		Actual 2021	Budget 2021	Variance
	12020504	OTHER FINES	0.00	50,000,000.00	(50,000,000.00)
	TOTAL		0.00	50,000,000.00	(50,000,000.00)
NOTE					
NOTE NO.37					
- contd	Agency Code: 053505300100	Agency Name: Oyo State Solid Waste Management Authority	Actual 2021	Budget 2021	Variance
	12020504	OTHER FINES	20,400.00	300,000,000.00	(299,979,600.00)
	12020505				
		FINES FOR CONTRAVENTION OF ENVIRONMENTAL LAWS	19,500.00	250,000,000.00	(249,980,500.00)
	TOTAL		39,900.00	550,000,000.00	(549,960,100.00)
		NOTES TO THE GENERAL PURPOSE FINANCIAL STATEMENTS FOR THE YEAR ENDED 31ST DECEMBER, 2021 - CONTD			
		FINES - GENERAL CONTD			

NOTE NO.37					
- contd	Agency Code: 022905500100	Agency Name: Oyo State Road Traffic Management Authority	Actual 2021	Budget 2021	Variance
	12020502	TRAFFIC CHARGES	80,800,795.00	350,000,000.00	(269,199,205.00)
	TOTAL		80,800,795.00	350,000,000.00	(269,199,205.00)
NOTE NO.37	Agency Code:				
contd	051700100100	Agency Name: Ministry Of Education, Science and Technology	Actual 2021	Budget 2021	Variance
	12020504	OTHER FINES	11,489,750.00	5,000,000.00	6,489,750.00
	TOTAL		11,489,750.00	5,000,000.00	6,489,750.00
	GRAND TOTAL		107,899,031.89	986,000,000.00	878,100,968.11
		NOTES TO THE GENERAL PURPOSE FINANCIAL STATEMENTS FOR THE YEAR ENDED 31ST DECEMBER, 2021 - CONTD			
		SALES GENERAL			
NOTE NO.38	Agency Code: 021500100100	Agency Name: Ministry Of Agriculture, Natural Resources And Rural Development	Actual 2021	Budget 2021	Variance
	Economic Code				
	1202	NON-TAX REVENUE			
	120206	SALES-GENERAL			
	12020609	PROCEEDS FROM SALES OF FARM PRODUCE	573,287.26	115,333,772.50	(114,760,485.24)
	12020616	SALES OF HIDES & SKINS AND OTHER PRODUCTS	3,634,850.00	4,000,000.00	(365,150.00)

	12020618	SALES OF FISHERY PRODUCTS	0.00	300,000.00	(300,000.00)
	12020620	SALES OF FERTILIZERS	308,958.00	57,800,000.00	(57,491,042.00)
	12020628	SALES OF TRACTORS AND IMPLEMENTS	10,815,019.86	30,000,000.00	(19,184,980.14)
	TOTAL		15,332,115.12	207,433,772.50	(192,101,657.38)
NOTE NO.38	Agency Code: 021500100200	Agency Name: TREE CROPS DEVELOPMENT UNITS	Actual 2021	Budget 2021	Variance
	12020608	SALES OF IMPROVED SEEDS	0.00	10,000,000.00	(10,000,000.00)
	TOTAL		0.00	10,000,000.00	(10,000,000.00)
		NOTES TO THE GENERAL PURPOSE FINANCIAL STATEMENTS FOR THE YEAR ENDED 31ST DECEMBER, 2021 - CONTD			
		SALES GENERAL - CONTD			
NOTE NO.38 - contd	Agency Code: 022000800100	Agency Name: Oyo State Board of Internal Revenue (BIR)	Actual 2021	Budget 2021	Variance
contu	Economic Code			Duuget 2021	-
	12020624	SALES OF NEW PLATE NUMBERS	220,154,122.64	600,000,000.00	(379,845,877.36)
		MISCELLANEOUS			
	TOTAL		220,154,122.64	600,000,000.00	(379,845,877.36)
NOTE NO.38	Agency Code:				
contd	23400100100	Agency Name: Ministry of Works and Transport	Actual 2021	Budget 2021	Variance

	12020601	SALES OF JOURNAL & PUBICATION	110,000.00	0.00	110,000.00
	TOTAL		110,000.00	0.00	110,000.00
NOTE NO.38 - contd	Agency Code: 051700100100	Agency Name: Ministry of Education Science And Technology	Actual 2021	Budget 2021	Variance
	12020606	SALES OF BILLS OF ENTRIES/APPLICATION FORMS	19,300,500.00	50,000,000.00	(30,699,500.00)
	TOTAL		19,300,500.00	50,000,000.00	(30,699,500.00)
NOTE NO.38 - contd	Agency Code 052100100100	Agency Name;Oyo State Primary Health Care Board	Actual 2021	Budget 2021	
	12020606	SALES OF BILLS OF ENTRIES/ APPLICATION FORMS	515,000.00	0.00	515,000.00
	TOTAL		515,000.00	0.00	515,000.00
		NOTES TO THE GENERAL PURPOSE FINANCIAL STATEMENTS FOR THE YEAR ENDED 31ST DECEMBER, 2021 - CONTD			
NOTE NO.38 - contd	Agency Code: 022200100100	SALES GENERAL - CONTD         Agency Name: Ministry of Trade, Investment And Cooperatives	Actual 2021	Budget 2021	Variance
	Economic Code			Duuget 2021	-
	12020606	SALES OF BILLS OF ENTRIES/APPLICATION FORMS	130,700.00	1,100,000.00	(969,300.00)
	TOTAL		130,700.00	1,100,000.00	

					(969,300.00)
NOTE					
NOTE NO.38	Agency Code: 022200100100B	Agency Name: Bureau Of Investment Promotion And Public Private Partnerships (BIP/PPP)			
contd			Actual 2021	Budget 2021	Variance
	12020606	SALES OF BILLS OF ENTRIES/APPLICATION FORMS	6,521,165.00	10,000,000.00	(3,478,835.00)
	TOTAL		6,521,165.00	10,000,000.00	(3,478,835.00)
		NOTES TO THE GENERAL PURPOSE FINANCIAL STATEMENTS FOR THE YEAR ENDED 31ST DECEMBER, 2021 - CONTD			
		SALES GENERAL - CONTD			
NOTE NO.39	Agency Code: 011100100100	Agency Name: Office of the Executive Governor	Actual 2021	Budget 2021	Variance
	Economic Code				
	12020606	SALES OF BILLS OF ENTRIES/APPLICATION FORMS	585,000.00	3,050,000.00	(2,465,000.00)
	12020611	PROCEEDS FROM SALES OF GOVT. VEHICLES	1,116,500.00	5,000,000.00	(3,883,500.00)
	TOTAL		1,701,500.00	8,050,000.00	(6,348,500.00)
NOTE NO.39	Agency code: 012301300100	OYO STATE GOVERNMENT PRINTING PRESS	Actual 2021	Budget 2021	Variance
	12020601	SALES OF JOURNAL AND PUBLICATION		1,200,000.00	(1,200,000.00)
	12020604	SALES OF STORE/SCRAP	10,000.00	30,000.00	(20,000.00)
	TOTAL		10,000.00	1,230,000.00	(1,220,000.00)
		NOTES TO THE GENERAL PURPOSE FINANCIAL STATEMENTS FOR THE YEAR			

		ENDED 31ST DECEMBER, 2021 - CONTD			
		SALES GENERAL - CONTD			
NOTE NO.39 - contd	Agency Code: 022000700100	Agency Name: Office of the Accountant-General	Actual 2021	Budget 2021	Variance
	Economic Code				
	12020606*	MISCELLANEOUS- UNALLOCATED REVENUE	609,761,179.20	0.00	609,761,179.20
	12020606	MISCELLANEOUS- OFFICE OF THE ACCOUNTANT-GENERAL	62,537,662.68	0.00	62,537,662.68
	12020606	SALES OF BILLS OF ENTRIES / APPLICATION FORMS	0.00	500,000.00	(500,000.00)
	TOTAL		672,298,841.88	500,000.00	671,798,841.88
NOTE NO.39 - contd	Agency Code: 051705400200	Agency Name: Post Primary Schools Teaching Service Commission (TESCOM)	Actual 2021	Budget 2021	Variance
	12020606	SALES OF BILLS OF ENTRIES/APPLICATION FORMS	5,894,350.74	~	4,594,350.74
	TOTAL		5,894,350.74	1,300,000.00	4,594,350.74
NOTE NO.39	Agency Code:				
contd	051700300100	Agency Name: State Universal Basic Education Board (SUBEB)	Actual 2021	Budget 2021	Variance
	12020606	SALES OF BILLS OF ENTRIES / APPLICATION FORMS	527,500.00	32,500,000.00	(31,972,500.00)
	TOTAL		527,500.00	32,500,000.00	(31,972,500.00)

		NOTES TO THE GENERAL PURPOSE FINANCIAL STATEMENTS FOR THE YEAR ENDED 31ST DECEMBER, 2021 - CONTD			
		SALES GENERAL - CONTD			
NOTE NO.40	Agency Code: 014700100100	Agency Name: Civil Service Commission	Actual 2021	Budget 2021	Variance
	Economic Code				
	12020606	SALES OF BILLS OF ENTRIES/APPLICATION FORMS	6,190,000.00	7,000,000.00	(810,000.00)
	TOTAL		6,190,000.00	7,000,000.00	(810,000.00)
NOTE NO.40	Agency Code: 051400100100	Agency Name: Women Affairs Comm. Dev. Social Welfare & Poverty Alleviation			Variance
	12020606	SALES OF BILL OF ENTRIES/ APPLICATION FORMS	3,007,250.00	5,500,000.00	(2,492,750.00)
	TOTAL		3,007,250.00	5,500,000.00	(2,492,750.00)
NOTE NO.40	Agency Code: 055100100100	Agency Name: Ministry Of Local Government And Chieftaincy Matters	Actual 2021	Budget 2021	Variance
	12020604	SALES OF STORES/SCRAPS /UNSERVICABLE ITEMS	515,200.00	25,000.00	490,200.00
	TOTAL		515,200.00	25,000.00	490,200.00
NOTE NO.40	Agency Code: 021511200100	Agency Name: Agricultural Credit Corporation Of Oyo State (Accoss)			Variance
	12020606	SALES OF BILL OF ENTRIES/APPLICATION FORMS	512,500.00	3,600,000.00	(3,087,500.00)
	TOTAL		512,500.00	3,600,000.00	(3,087,500.00)

		NOTES TO THE GENERAL PURPOSE FINANCIAL STATEMENTS FOR THE YEAR ENDED 31ST DECEMBER, 2021 - CONTD			
		SALES GENERAL - CONTD			
NOTE NO.40					
- contd	Agency Code: 011200300100	Agency Name: Oyo State House of Assembly	Actual 2021	Budget 2021	Variance
	Economic Code			0	-
	12020604	SALES OF STORES/SCRAPS/UNSERVICABLE ITEMS	253,000.00	500,000.00	(247,000.00)
	TOTAL		253,000.00	500,000.00	(247,000.00)
NOTE NO.40	Agency Code: 014800100100	Agency Name: Oyo State Independent Electoral Commission (OYSIEC)			
contd			Actual 2021	Budget 2021	Variance
	12020606	SALES OF BILLS OF ENTRIES/APPLICATION FORMS	0.00	500,000,000.00	(500,000,000.00)
	TOTAL		0.00	500,000,000.00	(500,000,000.00)
NOTE NO.40					
- contd	Agency Code: 023400200100	Agency Name: Office of the Surveyor - General	Actual 2021	Budget 2021	Variance
	12020623	SALES OF MAPS	312,000.00	500,000.00	(188,000.00)
	TOTAL		312,000.00	500,000.00	(188,000.00)

Agency Code: 026000100100	Agency Name: Oyo State Housing Corporation			
		Actual 2021	Budget 2021	Variance
12020614	SALES OF GOVERNMENT BUILDINGS	69,722,931.57	3,000,000,000.00	(2,930,277,068.43)
12020614	SALES OF GOVERNMENT BUILDINGS(SUBVENTION)	914,846,193.74	0.00	914,846,193.74
TOTAL		984,569,125.31	3,000,000,000.00	(2,015,430,874.69)
	NOTES TO THE GENERAL PURPOSE FINANCIAL STATEMENTS FOR THE YEAR ENDED 31ST DECEMBER, 2018 - CONTD			
	SALES GENERAL - CONTD			
Agency Code: 022000100100	Ministry of Finance	Actual 2021	Budget 2021	Variance
Economic Code				
12020601	SALES OF JOURNAL & PUBLICATIONS	132,000.00	325,000.00	(193,000.00)
TOTAL		132,000.00	325,000.00	(193,000.00)
Agency Code:	Agency Name:Fire Services Agency	Actual 2021	Budget 2021	Variance
12020601	SALES OF JOURNAL & PUBLICATIONS	140,000.00	2,000,000.00	(1,860,000.00)
TOTAL		140,000.00	2.000.000.00	(1,860,000.00)
	026000100100  12020614  12020614  TOTAL  Agency Code: 022000100100 Economic Code  12020601  TOTAL  Agency Code: 12020601	025000100100       Agency Name: Oyo State Housing Corporation         12020614       SALES OF GOVERNMENT BUILDINGS         12020614       SALES OF GOVERNMENT BUILDINGS(SUBVENTION)         TOTAL       NOTES TO THE GENERAL PURPOSE FINANCIAL STATEMENTS FOR THE YEAR ENDED 31ST DECEMBER, 2018 - CONTD         SALES GENERAL - CONTD       SALES GENERAL - CONTD         Agency Code:       Winistry of Finance         12020601       SALES OF JOURNAL & PUBLICATIONS         TOTAL	026000100100     Agency Name: Oyo State Housing Corporation     Actual 2021       12020614     SALES OF GOVERNMENT BUILDINGS     69,722,931.57       12020614     SALES OF GOVERNMENT BUILDINGS(SUBVENTION)     914,846,193.74       TOTAL     984,569,125.31       NOTES TO THE GENERAL PURPOSE FINANCIAL STATEMENTS FOR THE YEAR ENDED 31ST DECEMBER, 2018 - CONTD     984,569,125.31       Agency Code:     0       022000100100     Ministry of Finance     4       12020601     SALES OF JOURNAL & PUBLICATIONS     132,000.00       TOTAL     132,000.00     132,000.00	026000100100     Agency Name: Oyo State Honsing Corporation     Actual 2021       Agency Name: Oyo State Honsing Corporation     Actual 2021       12020614     SALES OF GOVERNMENT BUILDINGS       12020614     SALES OF GOVERNMENT BUILDINGS(SUBVENTION)     914,846,193.74       1202061     NOTES TO THE GENERAL PURPOSE FINANCIAL STATEMENTS FOR THE YEAR ENDED 31ST DECEMBER, 2018 - CONTD     130,000,000,000,000,000,000,000,000,000,

	GRAND TOTAL		1,938,126,870.69	4,441,563,772.50	(2,503,436,901.81)
		NOTES TO THE GENERAL PURPOSE FINANCIAL STATEMENTS FOR THE YEAR ENDED 31ST DECEMBER, 2021 - CONTD			
		EARNINGS - GENERAL			
NOTE NO.41	Agency Code: 021500100100	Agency Name: Ministry Of Agriculture, Natural Resources And Rural Development	Actual 2021	Budget 2021	Variance
	Economic Code				
	1202	NON-TAX REVENUE			
	120207	EARNINGS-GENERAL			
	12020718	EARNINGS FROM FARM SETTLEMENT	21,732,827.00	21,250,000.00	482,827.00
	12020725	EARNINGS FROM SUNDRY SERVICES			
	TOTAL		21,732,827.00	21,250,000.00	482,827.00
NOTE NO.41	Agency Code: 021510200100	Agency Name: Oyo State Agricultural Development Programme (Oysadep)	Actual 2021	Budget 2021	Variance
	12020726	EARNINGS FROM AGRICULTURAL SERVICES	0.00	1,001,500,000.00	(1,001,500,000.00)
	TOTAL		0.00	1,001,500,000.00	(1,001,500,000.00)
	Agency Code: 026000100100	Agency Name : Ministry Of Lands, Housing & Urban Development	Actual 2021	Bugdet 2021	Variance
	12020711	EARNINGS FROM COMMERCIAL ACTIVITIES	1,063,836,024.78	1,500,000,000.00	(436,163,975.22)
	TOTAL		1,063,836,024.78	1,500,000,000.00	(436,163,975.22)
		NOTES TO THE GENERAL PURPOSE FINANCIAL STATEMENTS FOR THE YEAR			

		ENDED 31ST DECEMBER, 2021 - CONTD			
		EARNINGS - GENERAL CONTD			
NOTE NO.41 - contd	Agency Code: 23400100100	Agency Name: Ministry of Works and Transport	Actual 2021	Budget 2021	Variance
	Economic Code				
	12020701	EARNING FROM CONSULTANCY SERVICES	2,315,250.00	0.00	2,315,250.00
	TOTAL		2,315,250.00	0.00	2,315,250.00
	Agency Code: 051700100100	Agency Name: Ministry Of Education Science And Technology	Actual 2021	Budget 2021	Variance
	12020725	EARNINGS FROM SUNDRY SERVICES	3,314,265.40	25,000,000.00	(21,685,734.60)
	TOTAL		3,314,265.40	25,000,000.00	(21,685,734.60)
	Agency Code: 022200100100	Agency Name: Ministry Of Trade, Investment And Cooperatives	Actual 2021	Budget 2021	Variance
	12020729	EARNINGS FROM BUSINESS COMPLEX	158,872,235.00	177,700,000.00	(18,827,765.00)
	TOTAL		158,872,235.00	177,700,000.00	(18,827,765.00)
	Agency Code: 022200100100B	Agency Name: Bureau Of Investment Promotion And Public Private Partnerships	Actual 2021	Budget 2021	Variance
	Economic Code				
	12020719	EARNINGS FROM PARKS AND GARDENS	31,866,548.69	1,040,000,000.00	(1,008,133,451.31)

12020733	EARNINGS FROM PPP (SPECIALISED MARKETS) - AGODI PARKS AND GARDEN			
		0.00	10,000,000.00	(10,000,000.00)
TOTAL		31,866,548.69	1,050,000,000.00	(1,018,133,451.31)
	NOTES TO THE GENERAL PURPOSE FINANCIAL STATEMENTS FOR THE YEAR ENDED 31ST DECEMBER, 2021 - CONTD			
	EARNINGS - GENERAL CONTD			
Agency Code: 011100100100	Agency Name: Office of the Executive Governor	Actual 2021	Budget 2021	Variance
12020725	EARNINGS FROM SUNDRY SERVICES	75,281,500.00	920,950,000.00	(845,668,500.00)
TOTAL		75,281,500.00	920,950,000.00	(845,668,500.00)
Agency code: 012301300100	Agency Name:Oyo State Government Printing Press	Actual 2021	Budget 2021	Variance
12020711	EARNINGS FROM COMMERCIAL ACTIVITIES	40,000.00	115,700,000.00	(115,660,000.00)
12020725	EARNINGS FROM SUNDRY SERVICES	0.00	0.00	0.00
TOTAL		40,000.00	115,700,000.00	(115,660,000.00)
Agency Code: 012300100100	Agency Name: Ministry of Information, Culture and Tourism	Actual 2021	Budget 2021	Variance
12020702	EARNINGS FROM LABORATORY SERVICES	0.00	0.00	0.00
12020711	EARNINGS FROM COMMERCIAL ACTIVITIES	142,500.00	1,200,000.00	(1,057,500.00)
TOTAL		142,500.00	1,200,000.00	(1,057,500.00)
	NOTES TO THE GENERAL PURPOSE FINANCIAL STATEMENTS FOR THE YEAR			

		ENDED 31ST DECEMBER, 2018 - CONTD			
		EARNINGS - GENERAL CONTD			
NOTE NO.42	Agency Code: 023100100100	Agency Name: Oyo State Rural Electrification Board (OYSREB)			
contd			Actual 2021	Budget 2021	Variance
	12020712	EARNINGS FROM ELECTRICITY GENERATION	1,165,160.00	80,000,000.00	(78,834,840.00)
	TOTAL		1,165,160.00	80,000,000.00	(78,834,840.00)
	Agency Code: 023100100200	Agency Name: MINISTRY OF ENERGY AND MINERAL RESOURCES	Actual 2021	Budget 2021	Variance
	12020712	EARNINGS FROM ELECTRICITY GENERATION	13,559,600.00	100,000,000.00	(86,440,400.00)
	TOTAL		13,559,600.00	100,000,000.00	(86,440,400.00)
	Agency Code: 051700300100	Agency Name: State Universal Basic Education Board (SUBEB)	Actual 2021	Budget 2021	Variance
	12020725	EARNINGS FROM SUNDRY SERVICES	815,000.00	0.00	815,000.00
	TOTAL		815,000.00	0.00	815,000.00
	Agency Code:	Agency Name: Council for Arts and Culture	Actual 2021	Budget 2021	Variance
	12020705	EARNINGS FROM THE USE OF GOVT. HALLS	7,293,700.00	3,000,000.00	4,293,700.00
	12020709	EARNINGS FROM TOURISM / CULTURE / ARTS CENTRES	133,500.00	2,000,000.00	(1,866,500.00)
	12020711	EARNINGS FROM COMMERCIAL ACTIVITIES	100,000.00	1,000,000.00	(900,000.00)

TOTAL		7 527 200 00	6,000,000.00	1,527,200.00
IOIAL		7,527,200.00	0,000,000.00	1,527,200.00
	NOTES TO THE GENERAL PURPOSE FINANCIAL STATEMENTS FOR THE YEAR ENDED 31ST DECEMBER, 2021 - CONTD			
	EARNINGS - GENERAL CONTD			
Agency Code: 055100100100	Agency Name: Ministry Of Local Government And Chieftaincy Matters	Actual 2021	Budget 2021	Variance
12020711	EARNINGS FROM COMMERCIAL ACTIVITES			-
12020725	EARNINGS FROM SUNDRY SERVICES	5,005.00	20,000.00	(14,995.00)
12020731	20% TENEMENT RATE FROM LOCAL GOVERNMENT	3,000.00	0.00	3,000.00
TOTAL		8,005.00	20,000.00	(11,995.00)
Agency Code: 053905100100	Agency Name: Oyo State Sports Council	Actual 2021	Budget 2021	Variance
12020724	EARNINGS FROM SPORTING/STADIA FACILITIES	3,928,000.00	30,000,000.00	(26,072,000.00)
TOTAL		3,928,000.00	30,000,000.00	(26,072,000.00)
	NOTES TO THE GENERAL PURPOSE FINANCIAL STATEMENTS FOR THE YEAR ENDED 31ST DECEMBER, 2021 - CONTD			
	EARNINGS - GENERAL CONTD			
Agency Code: 023400200100	Agency Name: Office of the Surveyor - General	Actual 2021	Budget 2021	Variance
12020725	EARNINGS FROM SUNDRY SERVICES	2,002,000.00	1,500,000.00	502,000.00
TOTAL		2,002,000.00	1,500,000.00	

				502,000.00
Agency Code: 053500100100	Agency Name: Ministry of Environment and Water Resources	Actual 2021	Budget 2021	Varian
12020702	Earning from Laboratory Services	8,051,000.00	500,000.00	7,551,000.00
12020719	Earning from Parks and Gardens	61,735,000.00	41,500,000.00	20,235,000.00
12020711	Earnings from Commercial Activities	6,704,902.80	5,000,000.00	1,704,902.80
TOTAL		76,490,902.80	47,000,000.00	29,490,902.80
Agency Code:051400100100	Agency Name:MINISTRY OF WOMEN AFFAIRS AND SOCIAL INCLUSION	Actual 2021	Budget 2021	Variance
12020707	Earning from Medical Services		100,000.00	(100,000.00)
12020725	Earning from Sundry Activities		0.00	0.
TOTAL			200,000.00	(200,000.00)
			300,000.00	(300,000.00)
Agency Code:011200300100	Agency Name:OYO STATE HOUSE OF ASSEMBLY	Actual 2021	Budget 2021	Variance
12020709	Earnings from tourism/culture/art centre	53,500.00	620,000.00	(566,500.00)
12020711	Earnings from commercial activities	2,264,000.00	5,760,000.00	(3,496,000.00)
12020722	Earnings from catering services	160,000.00	120,000.00	40,000.00

	TOTAL		2,477,500.00	6,500,000.00	(4,022,500.00)
	GRAND TOTAL		1,465,372,518.67	5,084,620,000.00	3,619,245,481.33
		NOTES TO THE GENERAL PURPOSE FINANCIAL STATEMENTS FOR THE YEAR ENDED 31ST DECEMBER, 2021 - CONTD			
		SALES/RENT ON GOVERNMENT BUILDINGS - GENERAL			
NOTE 44	Agency Code: 026000100100	Agency Name : Ministry Of Lands, Housing & Urban Development	Actual 2021	Budget 2021	Variance
	12020806	RENT ON SHOPS	1,099,500.00	2,000,000.00	(900,500.00)
	TOTAL		1,099,500.00	2,000,000.00	(900,500.00)
	Agency Code: 011100100100	Agency Name: Office of the Executive Governor	Actual 2021	Budget 2021	Variance
	12020801	RENT ON GOVT. QUARTERS	1,174,000.00	21,000,000.00	(19,826,000.00)
	TOTAL		1,174,000.00	21,000,000.00	(19,826,000.00)
	Agency Code: 012300100100	Agency Name: Ministry of Information, Culture and Tourism	Actual 2021	Budget 2021	Variance
	12020803	RENT ON GOVT. BUILDINGS	51,000.00	800,000.00	(749,000.00)
	TOTAL		51,000.00	800,000.00	(749,000.00)
		NOTES TO THE GENERAL PURPOSE FINANCIAL STATEMENTS FOR THE YEAR			

		ENDED 31ST DECEMBER, 2021 - CONTD			
		SALES/RENT ON GOVERNMENT BUILDINGS - GENERAL CONTD			
NOTE NO.44 -contd	Agency Code: 051400100100	Agency Name: Women Affairs Comm. Dev. Social Welfare & Poverty Alleviation	Actual 2021	Budget 2021	Variance
	Economic Code				
	12020803	RENT ON GOVERNMENT BUILDINGS	941,000.00	6,150,000.00	(5,209,000.00)
	12020804	RENT ON CONFERENCE CENTERS			-
	TOTAL		941,000.00	6,150,000.00	(5,209,000.00)
	Agency Code: 051305100100	Agency Name: Agency for Youth Development	Actual 2021	Budget 2021	Variance
	12020803	RENT ON GOVERNMENT BUILDINGS	236,000.00	140,000.00	96,000.00
	TOTAL		236,000.00	140,000.00	96,000.00
	Agency Code: 022200100100	Agency Name: Ministry of Trade, Investment And Cooperatives	Actual 2021	Budget 2021	Variance
	12020803	RENT ON GOVERNMENT BUILDINGS	580,000.00	700,000.00	(120,000.00)
	12020806	RENT ON SHOPS	165,000.00	200,000.00	(35,000.00)
	TOTAL		745,000.00	900,000.00	(155,000.00)
	Agency Code: 023600400100	Agency Name: Council for Arts and Culture	Actual 2021	Budget 2021	Variance
	12020803	RENT OF GOVERNMENT BUILDING	160,000.00	500000.00	(340,000.00)

	TOTAL		160,000.00	500000.00	(340,000.00)
	Agency Code:012301300100	Agency Name: Government Printing Press	Actual 2021	Budget 2021	Variance
	12020803	RENT ON GOVERNMENT BUILDING	0.00	70000.00	(70,000.00)
	TOTAL		0.00	70000.00	(70,000.00)
	Agency :011101900100	Agency Name:SPECIAL DUTIES OFFICE	Actual 2021	Budget 2021	Variance
	12020905	LEASE RENTAL	20,000.00	1,650,000.00	(1,630,000.00)
	TOTAL		20,000.00	1,650,000.00	(1,630,000.00)
	Agency code:011200300100	Agency Name:HOUSE OF ASSEMBLY	Actual 2021	Budget 2021	Variance
	12020803	Rent on Government Buildings	2,756,000.00	3,000,000.00	(244,000.00)
	TOTAL		2,756,000.00	3,000,000.00	(244,000.00)
	GRAND TOTAL		7,182,500.00	36,210,000.00	29,027,500.00
		NOTES TO THE GENERAL PURPOSE FINANCIAL STATEMENTS FOR THE YEAR ENDED 31ST DECEMBER, 2021 - CONTD			
		SALES / RENT ON LANDS AND OTHERS - GENERAL			
NOTE NO.45	Agency Code: 021500100100	Agency Name: Ministry Of Agriculture, Natural Resources And Rural Development	Actual 2021	Budget 2021	Variance

	Economic Code				
	1202	NON-TAX REVENUE			
	120209	RENT ON LAND & OTHERS-GENERAL			
	12020906	RENT ON GOVERNMENT PROPERTIES	14,758,871.75	9,000,000.00	5,758,871.75
	TOTAL		14,758,871.75	9,000,000.00	5,758,871.75
	Agency Code: 026000100100	Agency Name : Ministry Of Lands, Housing & Urban Development	Actual 2021	Budget 2021	Variance
	12020901	RENT ON GOVT. LAND	62,395,887.63	100,000,000.00	(37,604,112.37)
	12020903	RENT & PREMIUM ON THE ALLOCATION OF LAND	239,728,867.58	1,900,300,000.00	(1,660,571,132.42)
	TOTAL		302,124,755.21	2,000,300,000.00	(1,698,175,244.79)
		NOTES TO THE GENERAL PURPOSE FINANCIAL STATEMENTS FOR THE YEAR ENDED 31ST DECEMBER, 2021 - CONTD			
		SALES / RENT ON LANDS AND OTHERS - GENERAL CONTD			
NOTE NO.45	Agency Code:				
contd	025200100100	Agency Name: Oyo State Rural Water Supply and Sanitation Agency (RUWASSA)	Actual 2021	Budget 2021	Variance
	12020904	RENT OF PLOTS & SITES SERVICES PROGRAMME	3,299,060.00	50,000,000.00	(46,700,940.00)
	TOTAL		3,299,060.00	50,000,000.00	(46,700,940.00)
	Agency Code: 022200100100	Agency Name: Ministry of Trade, Investment And Cooperatives	Actual 2021	Budget 2021	Variance
	12020906	RENT ON GOVERNMENT PROPERTIES	10,111,500.00	15,100,000.00	(4,988,500.00)

	TOTAL		10,111,500.00	15,100,000.00	(4,988,500.00)
		NOTES TO THE GENERAL PURPOSE FINANCIAL STATEMENTS FOR THE YEAR ENDED 31ST DECEMBER, 2021 - CONTD			
		SALES / RENT ON LANDS AND OTHERS - GENERAL CONTD			
NOTE NO.45					
- contd	Agency Code: 023400200100	Agency Name: Office of the Surveyor - General	Actual 2021	Budget 2021	Variance
	12020905	LEASE RENTAL	3000.00	1,000,000.00	(997,000.00)
	TOTAL		3,000.00	1,000,000.00	(997,000.00)
	Agency Code: 051700100100	Agency Name: Ministry Of Education Science And Technology	Actual 2021	Budget 2021	Variance
	12020904	RENTS OF PLOTS & SITES SERVICES PROGRAMME	13,071,500.00	5,000,000.00	8,071,500.00
	TOTAL		13,071,500.00	5,000,000.00	8,071,500.00
	GRAND TOTAL		343,368,686.96	2,080,400,000.00	1,737,031,313.04
		NOTES TO THE GENERAL PURPOSE FINANCIAL STATEMENTS FOR THE YEAR ENDED 31ST DECEMBER, 2021 - CONTD			
		REPAYMENTS - GENERAL			
NOTE NO.46	Agency Code: 022000700100	Agency Name: Office of the Accountant-General	Actual 2021	Budget 2021	Variance
	Economic Code				
	1202	NON-TAX REVENUE			

	120200	REPAYMENTS - GENERAL			
	12020006	REFUNDS	51,806,211.89	5,000,000.00	46,806,211.89
	TOTAL		51,806,211.89	5,000,000.00	46,806,211.89
	GRAND TOTAL		51,806,211.89	5,000,000.00	46,806,211.89
		NOTES TO THE GENERAL PURPOSE FINANCIAL STATEMENTS FOR THE YEAR ENDED 31ST DECEMBER, 2021 - CONTD			
		INVESTMENT INCOME - GENERAL			
NOTE NO.47	Agency Code: 022200100100B	Agency Name: Bureau Of Investment Promotion And Public Private Partnerships	Actual 2021	Budget 2021	Variance
	Economic Code				
	1202	NON-TAX REVENUE			
	120201	INVESTMENT - INCOME			
	12020102	DIVIDEND INCOME	0.00	10,000,000.00	(10,000,000.00)
	TOTAL		0.00	10,000,000.00	(10,000,000.00)
	Agency Code: 021511200100	AGRICULTURAL CREDIT CORPORATION OF OYO STATE (ACCOSS)	Actual 2021	Budget 2021	Variance
	Economic Code				
	120201	INVESTMENT - INCOME			
	12020102	DIVIDEND INCOME			
	12020103	OTHER INVESTMENT INCOME	2,477,099.35	7,900,000.00	(5,422,900.65)
	TOTAL		2,477,099.35	7,900,000.00	(5,422,900.65)

Agency Code:				
022000700100	Agency Name: Office of the Accountant-General	Actual 2021	Budget 2021	Variance
120201	INVESTMENT- INCOME			
 12020102	DIVIDEND INCOME	22,699,057.65	15,000,000.00	7,699,057.65
TOTAL		22,699,057.65	15,000,000.00	7,699,057.65
GRAND TOTAL		25,176,157.00	32,900,000.00	7,723,843.00
120212	INTEREST EARNED			
Agency Code: 022000700100	Agency Name: Office of the Accountant-General	Actual 2021	Budget 2021	Variance
12020210	BANK INTEREST		3,000,000.00	(3,000,000.00)
TOTAL		0.00	3,000,000.00	(3,000,000.00)
TOTAL GLOBAL				
IGR		52,158,864,540.37	86,844,082,213.46	(34,685,215,673.09)

ANALYSIS OF THE YEAR 2021 REVENUE ACCORDING TO NCOA - ECONOMIC CODE					
	ECONOMIC CODE	DESCRIPTION			

1000000	REVENUE	Actual 2021	Budget 2021	
11000000	GOVERNMENT SHARE OF FAAC (STATUTORY REVENUE)			
11010100	GOVERNMENT SHARE OF FAAC			
11010101	STATUTORY ALLOCATION	39,715,914,338.36	55,000,000,000.00	
11010200	GOVERNMENT SHARE OF VAT			
11010201	SHARE OF VAT	39,688,395,260.44	25,000,000,000.00	
	SUB-TOTAL GOVERNMENT SHARES OF VAT	79,404,309,598.80	80,000,000,000.00	
1200000	INDEPENDENT REVENUE			
12010000	TAX REVENUE			
12010101	PERSONAL TAXES	29,085,052,924.30	44,537,027,964.66	
12010102	CATTLE TAX	92,250,000.00	200,000,000.00	
12010104	CAPITAL GAINS TAX	145,835,982.90	200,000,000.00	
12010105	WITHHOLDING TAXES	2,008,097,249.89	4,230,000,000.00	
12010106	TAX AUDIT	564,537,682.74	2,059,000,000.00	
12010107	DIRECT ASSESSMENTS	1,281,533,169.68	3,551,500,000.00	
12010108	POOLS BETTING/CASINO/ LOTTO TAX	311,205,504.23	271,500,000.00	
	SUB-TOTAL PERSONAL TAXES	33,488,512,513.74	55,049,027,964.66	
12020100	LICENCES - GENERAL			
12020109	REGISTRATION OF VOLUNTARY ORGANISATIONS	343,500.00	250,000.00	
12020129	POOL BETTING & CASINO LICENSES/GAMING	48,050,246.89	78,500,000.00	
12020132	MOTOR VEHICLE LICENSES	260,599,720.00	1,010,000,000.00	
12020133	DRIVERS' LICENSES	363,600.00	200,000,000.00	
12020134	PATENT MEDICINE & DRUG STORES LICENSES	0	2,000,000.00	
12020135	PRIVATE SCHOOLS LICENSES	226,885,450.00	200,000,000.00	
	REGISTRATION OF HOTELS/RESTAURANTS/FAST FOOD OUTLETS/ NIGHT			
12020137	CLUBS/DANCE BARS/SPORT CLUBS	15,627,250.00	20,000,000.00	
12020138	HACKNEY PERMIT	42,847,505.00	100,000,000.00	

12020139	PRODUCE STORE AND STORE KEEPER LICENCE	2,830,000.00	4,366,227.50	
12020140	FEED MILLERS AND VENDORS' LICENCE	247,600.00	1,000,000.00	
12020144	HEAVY VEHINCLE PERMIT	3,043,500.00	3,000,000.00	
12020148	REGISTRATION OF BUSINESS PREMISES	121,878,692.87	125,000,000.00	
12020150	REGISTRATION OF PRIVATE FISH FARMS/COLD ROOMS	1,390,000.00	23,450,000.00	
12020151	REGISTRATION OF RIGHT WAYS	336,957,343.00	3,000,000.00	
12020152	REGISRATION OF PRIVATE DRIVING SCHOOL	6,330,020.00	28,200,000.00	
12020154	VEHICLE REGISTRATION	389,420,061.63	1,000,000,000.00	
12020155	LEARNERS' PERMIT	21,287,000.00	50,000,000.00	
12020156	REGISTRATION OF CO-OPERATIVE SOCIETIES/UNIONS	8,385,000.00	4,000,000.00	
12020157	OTHER REGISTRATIONS	589,144,272.21	1,244,100,000.00	
	SUB- TOTAL LICENCES	2,075,630,761.60	4,096,866,227.50	
12020400	FEES GENERAL			
12020401	COURT FEES	6,853,658.60	5,500,000.00	
12020404	TRADE UNION FEES	373,000.00	25,000,000.00	
12020410	ELECTRICAL INSPECTORATE FEES	7,500.00	0	
12020413	PRODUCTION FEES	3,000.00	0	
12020415	TRADE TESTING FEES	13,000.00	0	
12020417	CONTRACTOR REGISTRATION FEES	51,000.00	6,005,000.00	
12020418	MARRIAGE/ DIVORCE FEES	11,142,500.00	57,877,500.00	
12020420	ACCREDITATION FEES	498,994,055.65	948,125,000.00	
12020425	COURT SUMMONS FEES	4,920,290.00	10,000,000.00	
12020426	TENDER FEES	9,816,532.00	20,500,000.00	
12020427	FIRE SAFETY CERTIFICATE FEES	39,354,620.00	21,000,000.00	
12020430	ENVIRONMENTAL IMPACT ASSESSMENT FEES	5,894,500.00	7,000,000.00	
12020436	DEEDS REGISTRATION FEES	58,892,806.00	20,000,000.00	
12020437	SURVEY/ PLANNING/ BUILDING FEES	76,977,186.32	280,500,000.00	

12020438	AGENCY FEES	0	258,000,000.00
12020440	LABORATORY FEES	124,282,950.14	356,000,000.00
12020441	ASSOCIATION FEES	0	3,000,000.00
12020444	CHANGE OF OWNERSHIP FEES	2,161,850.00	0
12020445	AGRICULTURAL/VETINARY SERVICES FEES	2,124,390.00	62,000,000.00
12020447	DEVELOPMENT LEVIES	31,287,397.03	104,000,000.00
12020448	BUSINESS/TRADE OPERATING FEES	538,100.00	1,500,000.00
12020449	INSPECTION FEES	269,023,544.01	670,600,000.00
12020450	TIMBER & FOREST FEES	40,964,410.00	45,000,000.00
12020451	SCHOOL/ TUITION/ EXAMINATION FEES	9,503,061,459.53	7,973,608,998.80
12020452	PARKING FEES	0	45,000,000.00
12020453	ADMINISTRATION FEES/CHARGES	120,189,331.66	223,102,750.00
12020454	TRANSCRIPTS	460,500.00	1,000,000.00
12020457	ACCEPTANCE FEES	3,000.00	5,500,000.00
12020458	CONSENT FOR TRANSACTIONS ON LAND	431,071,650.88	370,125,000.00
12020459	CHARTING FEES	0	3,000,000.00
12020460	REGISTRATION OF DOCUMENT	30,443,012.00	40,200,000.00
12020461	CERTIFICATE OF OCCUPANCY	28,722,943.20	50,000,000.00
12020462	PRODUCE GRADING FEES	4,286,025.00	16,500,000.00
12020463	STUMPAGE/GAMES/FOREST OFFENCES	10,134,600.00	10,000,000.00
12020464	HAULAGE FEES	39,419,460.00	250,000,000.00
12020465	GATE TAKINGS	0	6,300,000.00
12020466	CHARGES ON CONTRACT AGREEMENTS/FILLING FEES	74,021,937.05	500,000,000.00
12020468	AUDIT FEES	285,304,291.79	501,000,000.00
12020471	OTHER CONTRACT FEES	0	1,000,000.00
12020472	CERTIFIED TRUE COPIES OF LANDED INSTRUMENTS	8,993,646.00	10,000,000.00
12020474	STAMPS DUTY	142,332,048.88	450,000,000.00

12020475	PARKS DEVELOPMENT LEVY	0	50,000,000.00	
12020477	ENVIRONMENTAL DEVELPOMENT CHARGE/LEVY	147,987,809.32	175,000,000.00	
12020478	RENEWAL FEES	69,912,367.65	47,900,000.00	
12020480	IMPOUNDED TOWED VEHICLE FEES	58,626,590.00	100,000,000.00	
12020481	SITE INVESTIGATION AND MATERIAL TESTING FEES	2,728,508.00	10,000,000.00	
12020483	SEARCH FEES FOR PROPERTYU TITLE	3,100,300.00	5,000,000.00	
12020484	CUSTOMARY COURT PROBATE FEES	291,812,670.99	408,500,000.00	
12020485	JUSTICE OF PEACE	604,000.00	2,500,000.00	
12020486	CHIEFTAINCY PETITION/PREPARATION OF INSTURMENT OF OFFICE	280,000.00	1,450,000.00	
12020487	SCRAP METAL HAULAGE	17,358,000.00	15,200,000.00	
12020488	VEHICLE EMISSION CHARGES	32,911,770.00	425,000,000.00	
12020490	CLEARANCE FEE ON OTHER DEVELOPMENTS	6,385.00	5,000,000.00	
12020491	CHANGE OF USE FEE	19,929,482.00	10,000,000.00	
12020492	REVALIDATION OF OLD PERMIT ANDCHANGE OF TITLE	123,778,624.23	100,000,000.00	
12020493	REFUSE DUMPS USAGE CHARGES	30,585.00	100,000,000.00	
12020494	ENVIRONMENTAL MANAGEMENT CHARGES	20,500.00	200,000,000.00	
12020495	LODGEMENT OF RECORD COPIES BY PRIVATE REGISTERED SURVEYORS	24,581,500.00	15,000,000.00	
	SUB-TOTAL FEES GENERAL	12,655,789,287.93	15,028,494,248.80	
12020500	FINES - GENERAL			
12020501	COURT FINES	8,993,610.00	25,000,000.00	
12020502	TRAFFIC CHARGES	80,800,795.00	350,000,000.00	
12020504	OTHER FINES	11,516,126.89	355,000,000.00	
12020505	FINES FOR CONTRAVENTION OF ENVIRONMENTAL LAWS	6,588,500.00	256,000,000.00	
	SUB-TOTAL FINES-GENERAL	107,899,031.89	986,000,000.00	

12020600	SALES - GENERAL		
12020601	SALES OF JOURNAL & PUBLICATIONS	382,000.00	3,525,000.00
12020604	SALES OF STORES/SCRAPS/UNSERVICABLE ITEMS	778,200.00	555,000.00
12020606	SALES OF BILLS OF ENTRIES/APPLICATION FORMS	715,482,807.62	614,550,000.00
12020608	SALES OF IMPROVED SEEDS	0	10,000,000.00
12020609	PROCEEDS FROM SALES OF FARM PRODUCE	573,287.26	115,333,772.50
12020611	PROCEEDS FROM SALES OF GOVT. VEHICLES	1,116,500.00	5,000,000.00
12020614	SALES OF GOVT. BUILDINGS	984,569,125.31	3,000,000,000.00
12020616	SALES OF HIDES & SKINS AND OTHER PRODUCTS	3,634,850.00	4,000,000.00
12020618	SALES OF FISHERY PRODUCTS	0	300,000.00
12020620	SALES OF FERTILIZERS	308,958.00	57,800,000.00
12020623	SALES OF MAPS	312,000.00	500,000.00
12020624	SALES OF NEW PLATE NUMBERS	220,154,122.64	600,000,000.00
12020628	SALES OF TRACTORS AND IMPLEMENTS	10,815,019.86	30,000,000.00
	SUB-TOTAL SALES-GENERAL	1,938,126,870.69	4,441,563,772.50
12020700	EARNINGS -GENERAL		
12020701	EARNINGS FROM CONSULTANCY SERVICES	2,315,250.00	0
12020702	EARNINGS FROM LABORATORY SERVICES	8,051,000.00	500,000.00
12020705	EARNINGS FROM THE USE OF GOVT. HALLS	7,293,700.00	3,000,000.00
12020707	EARNINGS FROM MEDICAL SERVICES	0	100,000.00
12020709	EARNINGS FROM TOURISM/CULTURE/ARTS CENTRES	187,000.00	2,620,000.00
12020711	EARNINGS FROM COMMERCIAL ACTIVITIES	1,073,087,427.58	1,628,860,000.00
12020712	EARNINGS FROM ELECTRICITY GENERATION	14,724,760.00	180,000,000.00
12020718	EARNINGS FROM FARM SETTLEMENTS	21,730,827.00	21,250,000.00
12020719	EARNINGS FROM PARKS AND GARDENS	93,601,548.69	1,081,500,000.00
12020722	EARNINGS FROM CATERING SERVICES	160,000.00	120,000.00
12020724	EARNINGS FROM SPORTING/STADIA FACILITIES	3,928,000.00	30,000,000.00
12020725	EARNINGS FROM SUNDRY SERVICES	81,417,770.40	947,470,000.00

12020726	EARNINGS FROM AGRICULTURAL SERVICES	0	1,001,500,000.00	
12020729	EARNINGS FROM BUSINESS COMPLEX	158,872,235.00	177,700,000.00	
12020731	20% TENEMENT RATE FROM LOCAL GOVERNMENT	3,000.00	0	
12020733	EARNINGS FROM PPP (SPECIALIZED MARKETS)	0	10,000,000.00	
	SUB-TOTAL EARNINGS-GENERAL	1,465,372,518.67	5,084,620,000.00	
12020800	RENT ON GOVERNMENT BUILDINGS - GENERAL			
12020801	RENT ON GOVT. QUARTERS	1,174,000.00	21,000,000.00	
12020803	RENT ON GOVT BUILDINGS	4,724,000.00	11,360,000.00	
12020805	LEASE RENTAL	20,000.00	1,650,000.00	
12020806	RENT ON SHOPS	1,264,500.00	2,200,000.00	
	SUB-TOTAL RENT ON GOVERNMENT BUILDINGS-GENERAL	7,182,500.00	36,210,000.00	
12020900	RENT ON LAND & OTHERS - GENERAL			
12020901	RENT ON GOVT. LAND	62,395,887.63	100,000,000.00	
12020903	RENTS & PREMIUM ON THE ALLOCATION OF LAND	239,728,867.58	1,900,300,000.00	
12020904	RENTS OF PLOTS & SITES SERVICES PROGRAMME	16,370,560.00	55,000,000.00	
12020905	LEASE RENTAL	3,000.00	1,000,000.00	
12020906	RENT ON GOVT. PROPERTIES	24,870,371.75	24,100,000.00	
	SUB-TOTAL RENT ON LAND & OTHERS-GENERAL	343,368,686.96	2,080,400,000.00	
12020000	REPAYMENTS - GENERAL			
12020006	REFUNDS	51,806,211.89	5,000,000.00	
	SUB-TOTAL REPAYMENTS-GENERAL	51,806,211.89	5,000,000.00	
12020100				
12020102	DIVIDEND RECEIVED	22,699,057.65	25,000,000.00	
12020103	OTHER INVESTMENT INCOME	2,477,099.35	7,900,000.00	
	SUB-TOTAL INVESTMENT INCOME	25,176,157.00	32,900,000.00	
12020210	BANK INTEREST	0	3,000,000.00	
	SUB-TOTAL INTEREST EARNED	0	3,000,000.00	

GRAND TOTAL	52,158,864,540.37	86.844.082.213.46	
Giuli (D To Till		00,011,002,210110	

-			ADMINISTRATION SECTOR	I		
NOTE NO.50	Agency Code: 011100100100	Function Code	Agency Name: Office of the Executive Governor	Actual 2021	Budget 2021	Function
	Economic Code					
	21		PERSONNEL COST			
	2101		SALARY			
	210101		SALARIES AND WAGES			
						Executive Organ and
	21010101	70111	SALARY	436,067,310.33	458,934,981.46	Legislative Organs
			SUB-TOTAL	436,067,310.33	458,934,981.46	
	2202	70111	OVERHEAD COST			
		70111	TRAVEL AND TRANSPORT -			
	220201		GENERAL			
		70111	LOCAL TRAVEL & TRANSPORT:		10,000,000.00	Executive Organ and
	22020101		TRAINING	9,555,000.00		Legislative Organs
		70111	LOCAL TRAVEL & TRANSPORT:		800,000,000.00	Executive Organ and
	22020102		OTHERS	797,837,805.80		Legislative Organs
	220203		MATERIALS AND SUPPLIES - GENERAL			
	220203	70111	OFFICE STATIONERIES / COMPUTER		20,000,000.00	Executive Organ and
	22020301	,0111	CONSUMABLES	12,153,127.25	20,000,000.00	Legislative Organs
		70111			0.00	Executive Organ and
	22020304		MAGAZINES & PERIODICALS			Legislative Organs
		70111	PRINTING OF NON SECURITY		5,000,000.00	Executive Organ and
	22020305		DOCUMENTS	821,350.00		Legislative Organs
			MAINTENANCE SERVICES -			
	220204		GENERAL		<b>7</b> 0,000,000,000	
		70111	MAINTENANCE OF MOTOR VEHICLE /		50,000,000.00	Executive Organ and
	22020401		TRANSPORT EQUIPMENT	49,895,057.43		Legislative Organs

#### **ADMINISTRATION SECTOR**

		70111		[	1,000,000.00	Executive Organ and
	22020402		MAINTENANCE OF OFFICE FURNITURE			Legislative Organs
		70111	MAINTENANCE OF OFFICE BUILDING /		50,000,000.00	Executive Organ and
	22020403		RESIDENTIAL QUARTERS	34,942,067.38		Legislative Organs
		70111	MAINTENANCE OF OFFICE / IT	, ,	5,000,000.00	Executive Organ and
	22020404		EQUIPMENTS	2,341,922.25		Legislative Organs
		70111	MAINTENANCE OF		20,000,000.00	Executive Organ and
	22020405		PLANTS/GENERATORS	6,734,474.00		Legislative Organs
		70111			4,000,000.00	Executive Organ and
	22020406		OTHER MAINTENANCE SERVICES	1,691,857.50		Legislative Organs
	220205		TRAINING - GENERAL			
		70111			20,000,000.00	Executive Organ and
	22020501		LOCAL TRAINING	3,392,000.00		Legislative Organs
		70111			100,000,000.00	Executive Organ and
	22020502		INTERNATIONAL TRAINING	89,870,455.00		Legislative Organs
		70111			2,000,000.00	Executive Organ and
	22020555		IT CAPACITY BUILDING	300,000.00		Legislative Organs
	220206		OTHER SERVICES - GENERAL			
		70111			900,000,000.00	Executive Organ and
	22020601		SECURITY SERVICES	886,534,825.00		Legislative Organs
			CONSULTING & PROFESSIONAL			
	220207		SERVICES - GENERAL			
		70111			50,000,000.00	Executive Organ and
	22020709		CONSULTANCY SERVICES/FEES	47,250,000.00		Legislative Organs
		70111			10,000,000.00	Executive Organ and
	22020710		EXTERNAL AUDIT FEES	0.00		Legislative Organs
	220201		MICELLANEOUS EXPENSES GENERAL			
-						Executive Organ and
	22021001	70111	<b>REFRESHMENT &amp; MEALS</b>	4,643,352.00	10,000,000.00	Legislative Organs
			POSTAGES & COURIER SERVICES	, -,	, -,	Executive Organ and
	22021006	70111				Legislative Organs

22020604		SECURITY VOTE	12,682,470,000.00	13,500,000,000.00	
TOTAL		011100100100	5,209,407,070.99	5,358,934,981.46	
		RECURRENT COST FOR CODE:			
		TOTAL OVERHEAD COST	4,773,339,760.66	4,900,000,000.00	
22021029	70111	OTHER EXPENSES	2,385,454,352.50	2,388,000,000.00	Legislative Organs
					Executive Organ and
22021021	70111		44,609,932.50	50,000,000.00	Legislative Organs
		SPECIAL DAY CELEBRATION			Executive Organ and
22021024	70111	FESTIVALS	144,628,884.00	150,000,000.00	Legislative Organs
		PILGRIMAGE AND RELIGIOUS			Executive Organ and
22021027	70111	DISASTER MANAGEMENT	1,020,000.00	5,000,000.00	Legislative Organs
					Executive Organ and
	70111		249,663,298.05	250,000,000.00	Legislative Organs
22021007		WELFARE PACKAGES			Executive Organ and

#### DETAILS OF CAPITAL EXPENDITURE

NOTE NO.50B	Agency Code: 011100100100	Function Code	Agency Name: Office of the Executive Governor	Actual 2021	Budget 2021	Function
	Economic					
	Code					
	23		CAPITAL EXPENDITURE			
	230101		PURCHASE OF FIXED ASSETS -			
			GENERAL			
						Executive Organ and
	23010105	70111	PURCHASE OF MOTOR VEHICLES	1,822,720,752.07	2,304,572,340.95	Legislative Organs
	23010108		PURCHASE OF BUSES			Executive Organ and
		70111		1,919,756,250.00	9,395,427,659.05	Legislative Organs
			PURCHASE OF OFFICE FURNITURE			Executive Organ and
	23010112	70111	AND FITTINGS	6,165,612.00	10,900,000.00	Legislative Organs
						Executive Organ and
	23010113	70111	PURCHASE OF COMPUTERS	199,976,904.93	200,000,000.00	Legislative Organs

23010114		PURCHASE OF COMPUTERS PRINTERS			Executive Organ and
	70111		163,400.00	7,000,000.00	Legislative Organs
23010123		PURCHASE OF FIRE FIGHTING			Executive Organ and
	70111	EQUIPMENT	214,332.00	5,000,000.00	Legislative Organs
					Executive Organ and
23010128	70111	PURCHASE OF SECURITY EQUIPMENT	148,883,454.48	200,000,000.00	Legislative Organs
		PURCHASE OF NETWORKING			Executive Organ and
23010142	70111	DEVICES/PERIPHERALS	29,996,167.00	50,000,000.00	Legislative Organs
		PURCHASE OF			
		ELECTRONICS/ELECTRICAL			Executive Organ and
23010144	70111	EQUIPMENT	24,921,148.74	25,000,000.00	Legislative Organs
23010145		PURCHASE OF PROJECTORS			Executive Organ and
	70111		0.00	2,000,000.00	Legislative Organs
		<b>CONSTRUCTION / PROVISION OF FIXED</b>			
 230201		ASSETS - GENERAL			
23020101		CONSTRUCTION / PROVISION OF			Executive Organ and
	70111	OFFICE BUILDINGS	5,800,187.50	300,000,000.00	Legislative Organs
		CONSTRUCTION / PROVISION OF			Executive Organ and
23020103	70111	RESIDENTIAL BUILDINGS	24,758,985.75	100,000,000.00	Legislative Organs
23020118		CONSTRUCTION / PROVISION OF			Executive Organ and
	70111	INFRASTRUCTURE	69,496,735.33	100,000,000.00	Legislative Organs
23020123		CONSTRUCTION OF TRAFFIC /STREET			Executive Organ and
	70111	LIGHTS			Legislative Organs
23030101		REHABILITATION / REPAIRS OF			Executive Organ and
	70111	RESIDENTIAL BUILDING	22,142,276.26	800,000,000.00	Legislative Organs
23030121		REHABILITATION / REPAIRS OF			Executive Organ and
	70111	OFFICE BUILDINGS	402,615,105.73	500,000,000.00	Legislative Organs
		REHABILITATION/REPAIRS-ICT			Executive Organ and
23030127	70111	INFRASTRUCTURES	0.00	100,000,000.00	Legislative Organs
		<b>REHABILITATION / REPAIRS OF FIXED</b>			
 230301		ASSETS - GENERAL			
		<b>REHABILITATION / REPAIRS -</b>			Executive Organ and
23030102	70111	ELECTRICITY	0.00	30,000,000.00	Legislative Organs
230501		ACQUISITION OF NON TANGIBLE			
		ASSETS			

23050102	70111				Executive Organ and
		COMPUTER SOFTWARE ACQUISITION	3,580,943.68	70,100,000.00	Legislative Organs
		SPECIAL PROJECTS AND			Executive Organ and
23050109	70111	ASSIGNMENTS	1,788,370,289.99	1,900,000,000.00	Legislative Organs
					Executive Organ and
23050112	70111	COUNTERPART FUNDING	0.00	500,000,000.00	Legislative Organs
					Executive Organ and
23050119	70111	CONTINGENCIES- CAPITAL	0.00	400,000,000.00	Legislative Organs
TOTAL			6,469,562,545.46	17,000,000,000.00	

NOTE NO.50	Agency Code: 011100800100	Function Code	Agency Name: State Emergency Management Agency	Actual 2021	Budget 2021	Function
	2202		OVERHEAD COST			
	220201		TRAVEL AND TRANSPORT - GENERAL			
	22020101	70111	Local Travel & Transport: Training	1,327,382.50	1,500,000.00	Executive Organ and Legislative Organs
	22020102	70111	Local Travel & Transport: Others	945,000.00	1,000,000.00	Executive Organ and Legislative Organs
	220203		MATERIALS AND SUPPLIES - GENERAL			
	22020301	70111	Office Stationeries/Computer Consumables	427,177.00	500,000.00	Executive Organ and Legislative Organs
	220204		Maintenance Services General			
	22020401	70111	Maintenance of Motor Vehicle/Transport Equipment	239,654.80	500,000.00	Executive Organ and Legislative Organs
	22020402	70111	Maintenance of Office Furniture	0.00	300,000.00	Executive Organ and Legislative Organs
	22020404	70111	Maintenance of Office/IT Equipment	369,097.50	500,000.00	Executive Organ and Legislative Organs

#### ADMINISTRATION SECTOR

22020405	70111		0.00	700.000.00	Executive Organ and
 22020406	70111	Other Maintenance Services	0.00	500,000.00	Legislative Organs
 220205		Trainning General			
					Executive Organ and
 22020501	70111	Local Training	100,000.00	500,000.00	Legislative Organs
					Executive Organ and
 22020502	70111	International Training	0.00	2,000,000.00	Legislative Organs
2202010		Miscellaneous Expenses - General			
					Executive Organ and
22021001	70111	Refreshment & Meals	0.00	500,000.00	Legislative Organs
					Executive Organ and
22021003	70111	PUBLICITY & ADVERTISEMENTS	0.00	1,000,000.00	Legislative Organs
					Executive Organ and
22021007	70111	Welfare Packages	483,500.00	500,000.00	Legislative Organs
		PLANNING, MONITORING AND			Executive Organ and
22021022	70111	EVALUATION	0.00	300,000.00	Legislative Organs
					Executive Organ and
22021027	70111	DISASTER MANAGEMENT	1,222,900.00	2,000,000.00	Legislative Organs
					Executive Organ and
22021029	70111	Other Expenses	113,000.00	500,000.00	Legislative Organs
		PUBLIC ENLIGHTENMENT			Executive Organ and
22021030	70111	PROGRAMME	211,000.00	2,000,000.00	Legislative Organs
		CONTINGENCIES- OTHER RECURRENT			Executive Organ and
22021033	70111	COSTS	0.00	975,000.00	Legislative Organs
		TOTAL OVERHEAD COST FOR CODE:			
		011100800100	5,438,711.80	15,075,000.00	

#### DETAILS OF CAPITAL EXPENDITURE

NOTE NO.50		Function Code	Agency Name: State Emergency Management Agency (SEMA)	Actual 2021	Budget 2021	Function
	Economic Code					

23		CAPITAL EXPENDITURE			
230101		PURCHASE OF FIXED ASSETS - GENERAL			
		PURCHASE OF OFFICE FURNITURE			Executive Organ and
23010112	70111	AND FITTINGS	0.00	40,000,000.00	Legislative Organs
		PURCHASE OF COMPUTERS PRINTERS			Executive Organ and
23010114	70111		0.00	500,000.00	Legislative Organs
		PURCHASE OF OTHER EQUIPMENT			Executive Organ and
23010146	70111		0.00	1,500,000.00	Legislative Organs
		<b>REHABILITATION / REPAIRS OF FIXED</b>			
230301		ASSETS - GENERAL			
		<b>REHABILITATION / REPAIRS OF</b>			Executive Organ and
23030101	70111	RESIDENTIAL BUILDING	0.00	90,000,000.00	Legislative Organs
230501		ACQUISITION OF NON TANGIBLE ASSETS			
		SPECIAL PROJECTS AND			Executive Organ and
23050109	70111	ASSIGNMENTS	0.00	55,000,000.00	Legislative Organs
		CONTINGENCIES- CAPITAL			Executive Organ and
23050119	70111		0.00	3,000,000.00	Legislative Organs
TOTAL			0.00	190,000,000.00	

#### ADMINISTRATION SECTOR-CONTD

NOTE NO.50	Agency Code: 011101000100	Function Code	Agency Name: Bureau of Public Procurement (BPP)	Actual 2021	Budget 2021	Function
	2202		OVERHEAD COST			
			TRAVEL AND TRANSPORT -			
	220201		GENERAL			
						Executive Organ and
	22020102	70111	Local Travel & Transport: Others	0.00	1,500,000.00	Legislative Organs
	220202		UTILITIES GENERAL			
						Executive Organ and
	22020202	70111	Telephone Charges	0.00	250,000.00	Legislative Organs

	]					Executive Organ and
	22020203	70111	Internet Access Charges	0.00	400,000.00	Legislative Organs
			MATERIALS AND SUPPLIES -			
	220203		GENERAL			
						Executive Organ and
	22020301	70111	Office Stationeries/Computer Consumables	0.00	1,500,000.00	Legislative Organs
			MAINTENANCE SERVICES -			
	220204		GENERAL			
			Maintenance of Motor Vehicle/Transport			Executive Organ and
	22020401	70111	Equipment	0.00	500,000.00	Legislative Organs
						Executive Organ and
	22020402	70111	Maintenance of Office Furniture	0.00	500,000.00	Legislative Organs
						Executive Organ and
	22020404	70111	Maintenance of Office/IT Equipment	0.00	500,000.00	Legislative Organs
						Executive Organ and
	22020406	70111	Other Maintenance Services	0.00	500,000.00	Legislative Organs
	220205		TRAINING - GENERAL			
						Executive Organ and
	22020501	70111	Local Training	0.00	1,500,000.00	Legislative Organs
						Executive Organ and
	22020502	70111	International Training	0.00	3,000,000.00	Legislative Organs
						Executive Organ and
	22020709	70111	CONSULTANCY SERVICES/FEES	33,123,867.50	100,000,000.00	Legislative Organs
	2202010		Miscellaneous Expenses - General			
-						Executive Organ and
	22021001	70111	Refreschment & Meals	0.00	600,000.00	Legislative Organs
-						Executive Organ and
	22021006	70111	POSTAGES & COURIER SERVICES	0.00	250,000.00	Legislative Organs
						Executive Organ and
	22021029	70111	OTHER EXPENSES	26,610,885.00	39,000,000.00	Legislative Organs
			TOTAL OVERHEAD COST FOR CODE:			
			011101000100	59,734,752.50	150,000,000.00	

#### NOTES TO THE GENERAL PURPOSE FINANCIAL STATEMENTS FOR THE YEAR ENDED 31ST

#### DECEMBER, 2021 - CONTD

#### **DETAILS OF CAPITAL EXPENDITURE**

NOTE NO.50	Agency Code: 011101000100	Function Code	Agency Name: Bureau of Public Procurement (BPP)	Actual 2021	Budget 2021	Function
	23		CAPITAL EXPENDITURE			
	230101		PURCHASE OF FIXED ASSETS - GENERAL			
						Executive Organ and
	23010105	70111	PURCHASE OF MOTOR VEHICLES	0.00	27,000,000.00	Legislative Organs
			PURCHASE OF OFFICE FURNITURE			Executive Organ and
	23010112	70111	AND FITTINGS	0.00	1,500,000.00	Legislative Organs
	23010113	70111	PURCHASE OF COMPUTERS	0.00	10,000,000.00	Executive Organ and Legislative Organs
	23010146		PURCHASE OF OTHER EQUIPMENT			Executive Organ and
		70111		0.00	1,500,000.00	Legislative Organs
	TOTAL			0.00	40,000,000.00	

### NOTES TO THE GENERAL PURPOSE FINANCIAL STATEMENTS FOR THE YEAR ENDED 31ST DECEMBER, 2021 - CONTD

#### ADMINISTRATION SECTOR-CONTD

NOTE			Agency Name: State Operation			
NO.50	Agency Code:	Function	Cordinating Unit : (SOCU) YESS-O			
	011100100103	Code	World Bank Assisted Programme	Actual 2021	Budget 2021	Function
	2202		OVERHEAD COST			
	220201		TRAVEL & TRANSPORT - GENERAL			
			LOCAL TRAVEL & TRANSPORT:	0.00	0.00	Executive Organ and
	22020101	70111	TRAINING			Legislative Organs
			TOTAL OVERHEAD COST FOR CODE:	0.00	0.00	
			011100100103			

#### NOTES TO THE GENERAL PURPOSE FINANCIAL STATEMENTS FOR THE YEAR ENDED 31ST DECEMBER, 2021 - CONTD DETAILS OF CAPITAL EXPENDITURE

NOTE			Agency Name: State Operation			
NO.50B	Agency Code:	Function	Cordinating Unit : (SOCU) YESS-O			
	011100100103	Code	World Bank Assisted Programme	Actual 2021	Budget 2021	Function
	Economic					
	Code					
	23		CAPITAL EXPENDITURE			
			ACQUISITION OF NON TANGIBLE			
	230501		ASSETS			
			SPECIAL PROJECTS AND	0.00	0.00	Executive Organ and
	23050109	70111	ASSIGNMENTS			Legislative Organs
	TOTAL			0.00	0.00	

#### ADMINISTRATION SECTOR-CONTD

NOTE NO.50	Agency Code: 011103300100	Function Code	Agency Name: Oyo State Agency For the Control of AIDS (SACA)	Actual 2021	Budget 2021	Function
	2		EXPENDITURE			
	2202		OVERHEAD COST			
			TRAVEL AND TRANSPORT -			
	220201		GENERAL			
			LOCAL TRAVEL & TRANSPORT:			Executive Organ and
	22020101	70111	TRAINING	0.00	1,000,000.00	Legislative Organs
			LOCAL TRAVEL & TRANSPORT:			Executive Organ and
	22020102	70111	OTHERS	0.00	1,000,000.00	Legislative Organs
	220202		UTILITIES GENERAL			
						Executive Organ and
	22020202	70111	TELEPHONE CHARGES	21,000.00	60,000.00	Legislative Organs
						Executive Organ and
	22020203	70111	INTERNET ACCESS CHARGES	165,000.00	300,000.00	Legislative Organs
			MATERIALS AND SUPPLIES -			
	220203		GENERAL			

		OFFICE STATIONERIES/COMPUTER			Executive Organ and
 22020301	70111	CONSUMABLES	468,000.00	600,000.00	Legislative Organs
		Deer			Executive Organ and
 22020302	70111	BOOK			Legislative Organs
					Executive Organ and
 22020303	70111	NEWSPAPER	20,000.00	120,000.00	Legislative Organs
22020204	70111		0.00	050 000 00	Executive Organ and
 22020304	70111	MAGAZINES AND PERIODICALS	0.00	850,000.00	Legislative Organs
22020205	70111	PRINTING OF NON SECURITY	0.00	200,000,00	Executive Organ and
 22020305	70111	DOCUMENTS	0.00	300,000.00	Legislative Organs
 220204		MAINTENANCE SERVICES - GENERAL			
		MAINTENANCE OF MOTOR			Executive Organ and
22020401	70111	VEHICLES/TRANSPORT EQUIPMENTS	294,100.00	3,000,000.00	Legislative Organs
					Executive Organ and
22020402	70111	MAINTENANCE OF OFFICE FURNITURE	0.00	300,000.00	Legislative Organs
		MAINTENANCE OF OFFICE			Executive Organ and
22020403	70111	BUILDING/RESIDENTIAL QUARTERS	208,500.00	250,000.00	Legislative Organs
	,0111	MAINTENANCE OF OFFICE / IT	200,00000	200,000,000	Executive Organ and
22020404	70111	EQUIPMENT	135,000.00	750,000.00	Legislative Organs
		MAINTENANCE OF PLANT/	,	,	Executive Organ and
22020405	70111	GENERATORS	130,000.00	200,000.00	Legislative Organs
			,	,	Executive Organ and
22020406	70111	OTHER MAINTENANCE SERVICES	3,000,000.00	3,000,000.00	Legislative Organs
220205		TRAINING - GENERAL			
					Executive Organ and
22020501	70111	LOCAL TRAINNING	100,000.00	5,000,000.00	Legislative Organs
220206		OTHER SERVICE-GENERAL			
					Executive Organ and
22020605	70111	CLEANING /FUNMIGATION SERVICE	115,400.00	300,000.00	Legislative Organs
220207		CONSULTING AND PROFESSIONAL SERVICES-GENERAL			
					Executive Organ and
22020702	70111	CONSULTANCY SERVICES/ FEES	0.00	20,000.00	Legislative Organs

					Executive Organ and
22020710	70111	EXTERNAL AUDIT FEES	0.00	1,500,000.00	Legislative Organs
220208		FUELS & LUBRICANTS- GENERAL			
					Executive Organ and
22020801	70111	MOTOR VEHICLE FUEL COST	241,750.00	350,000.00	Legislative Organs
22020802	70111	OTHER TRANSPORT FUEL COST	30,000.00	150,000.00	
22020803		PLANT/ GENERATORS FUEL COST			Executive Organ and
	70111		295,450.00	350,000.00	Legislative Organs
		MISCELLANEOUS EXPENSES-			
 220210		GENERAL			
					Executive Organ and
22021001	70111	REFRESHMENT & MEALS	140,000.00	140,000.00	Legislative Organs
		HONORARIUM & SITTING			Executive Organ and
22021002	70111	ALLOWANCE	2,434,000.00	3,000,000.00	Legislative Organs
					Executive Organ and
 22021003	70111	PUBLICITY & ADVERTISEMENT	0.00	1,500,000.00	Legislative Organs
22021006	50111		0.00	200,000,00	Executive Organ and
22021006	70111	POSTAGE & COURIER SERVICES	0.00	200,000.00	Legislative Organs
22021007	70111		2 222 000 00	1 000 000 00	Executive Organ and
 22021007	70111	WELFARE PACKAGES	3,323,000.00	4,000,000.00	Legislative Organs
22021022	70111	PLANNING, MONITORING AND EVALUATION	2,997,000.00	6,000,000.00	Executive Organ and Legislative Organs
22021022	/0111	EVALUATION	2,997,000.00	0,000,000.00	Executive Organ and
22021023	70111	RESEARCH AND DOCUMENTATION		0.00	Legislative Organs
22021025	70111	PUBLIC ENLIGHTENMENT		0.00	Executive Organ and
22021030	70111	PROGRAMME	4,927,984.00	9,000,000.00	Legislative Organs
22021030	,0111		1,927,901.00	>,000,000.00	Executive Organ and
22021032	70111	FAIR, FESTIVAL, EXPO & SUMMIT	0.00	6,560,000.00	Legislative Organs
 		CONTIGENCIES: OTHER RECURRENT		- , , 5 0 0 0	Executive Organ and
22021033	70111	COST	0.00	200,000.00	Legislative Organs
TOTAL		OVERHEAD COST	19,046,184.00	50,000,000.00	<u> </u>

#### DETAILS OF CAPITAL EXPENDITURE

NOTE NO.50B	Agency Code: 011103300100	Function Code	Agency Name: Oyo State Agency for the Control of Aids (SACA)	Actual 2021	Budget 2021	Function
	Economic Code	Coue		Actual 2021	Duuget 2021	Function
	Code		PURCHASE OF FIXED ASSET-			
	230101		GENERAL			
	23010105	70111	PURCHASE OF MOTOR VEHICLES	0.00	60,000,000.00	Executive Organ and Legislative Organs
	23010115	70111	PURCHASE OF PHOTOCOPY MACHINE	0.00	300,000.00	Executive Organ and Legislative Organs
				0.00	300,000.00	Executive Organ and
	23010118	70111	PURCHASE OF SCANNERS	0.00	1 500 000 00	Legislative Organs
	23010144	70111	PURCHASE OF ELECTRONIC/ELECTRICAL EQUIPMENTS	0.00	1,500,000.00	Executive Organ and Legislative Organs
	23010113	70111	PURCHASE OF COMPUTERS	0.00	2,500,000.00	Executive Organ and Legislative Organs
	23010114	70111	PURCHASE OF COMPUTERS PRINTERS	0.00	300,000.00	Executive Organ and Legislative Organs
	230301		REHABILITATION/REPAIR OF FIXED ASSETS			
	23030121	70111	REHABILITATION/REPAIR OF OFFICE BUILDING	0.00	10,000,000.00	Executive Organ and Legislative Organs
	23030127	70111	REHABILITATION /REPAIRS OF ICT INFRASTRUCTURES	0.00	250,000.00	Executive Organ and Legislative Organs
	23050102	70111	COMPUTER SOFT WARES ACUISITIONS	0.00	250,000.00	Executive Organ and Legislative Organs
	23050112	70111	SPECIAL PROJECTS AND ASSIGNMENTS	0.00	84,600,000.00	Executive Organ and Legislative Organs
	TOTAL			0.00	160,000,000.00	

#### NOTES TO THE GENERAL PURPOSE FINANCIAL STATEMENTS FOR THE YEAR ENDED 31ST DECEMBER, 2021 - CONTD

NOTE NO.50	Agency Code: 011104400100	Function Code	Agency Name: Ministry of Special Duties	Actual 2021	Budget 2021	Function
	21		PERSONNEL COST			
	2101		SALARY			
	210101		SALARIES AND WAGES			
						Other General
	21010101	70133	SALARY	33,165,070.78	28,558,231.54	Services
	Sub-Total			33,165,070.78	28,558,231.54	
	2202		OVERHEAD COST			
	220201		TRAVEL & TRANSPORT - GENERAL			
			LOCAL TRAVEL & TRANSPORT:			Other General
	22020102	70133	OTHERS	5,023,670.04	13,000,000.00	Services
	220202		UTILITIES - GENERAL			
						Other General
	22020201	70133	ELECTRICITY CHARGES	0.00	100,000.00	Services
	22020202	70133	TELEPHONE CHARGES	0.00	250,000.00	Other General Services
	22020202	70155	TELEPHONE CHARGES	0.00	250,000.00	Other General
	22020203	70133	INTERNET ACCESS CHARGES	0.00	200,000.00	Services
	220203	10100	MATERIALS & SUPPLIES - GENERAL	0.00		
			OFFICE STATIONERIES/COMPUTER			Other General
	22020301	70133	CONSUMABLES	491,376.25	3,000,000.00	Services
						Other General
	22020302	70133	ВООК	0.00	20,000.00	Services
				0.00	<b>T</b> 00,000,00	Other General
	22020303	70133	NEWSPAPER	0.00	500,000.00	Services
	22020304	70133	MAGAZINE & PERIODICALS	0.00	20,000.00	Other General Services
	22020304	/0155	PRINTING OF NON SECURITY	0.00	20,000.00	Other General
	22020305	70133	DOCUMENTS	34,400.00	500,000.00	Services
	22020306	70133	PRINTING OF SECURITY DOCUMENTS	0.00		Other General

				100,000.00	Services
220204		MAINTENANCE SERVICES - GENERAL			
		MAINTENANCE OF MOTOR			Other General
22020401	70133	VEHICLE/TRANSPORT EQUIPMENT	243,000,000.00	243,000,000.00	Services
					Other General
 22020402	70133	MAINTENANCE OF OFFICE FURNITURE	0.00	1,000,000.00	Services
		MAINTENANCE OF OFFICE			Other General
22020403	70133	BUILDING/RESIDENTIAL QUARTERS	180,000.00	1,500,000.00	Services
		MAINTENANCE OF OFFICE/IT			Other General
22020404	70133	EQUIPMENTS	177,375.00	2,500,000.00	Services
		MAINTENANCE OF			Other General
22020405	70133	PLANT/GENERATORS	1,054,537.15	2,000,000.00	Services
					Other General
22020406	70133	OTHER MAINTENANCE SERVICES	0.00	560,000.00	Services
220205		TRAINING - GENERAL			
					Other General
 22020501	70133	LOCAL TRAINING	1,600,000.00	10,000,000.00	Services
220210		MISCELLANEOUS EXPENSES - GENERAL			
					Other General
22021001	70133	REFRESHMENT AND MEALS	0.00	1,000,000.00	Services
					Other General
22021003	70133	PUBLICITY AND ADVERTISEMENTS	0.00	1,500,000.00	Services
			0.00	1 000 000 00	Other General
22021007	70133	WELFARE PACKAGES	0.00	1,000,000.00	Services
22021029	70133	OTHERS EXPENSES	14,962,400.30	15,750,000.00	Other General
 22021029	/0133	PUBLIC ENLIGHTENMENT	14,902,400.30	15,750,000.00	Services
22021030	70133	POBLIC ENLIGHTENMENT PROGRAMME	0.00	2,500,000.00	Other General Services
 22021030	/0133		0.00	2,300,000.00	501 11008
		TOTAL OVERHEAD COST	266,523,758.74	300,000,000.00	
		<b>RECURRENT COST FOR CODE:</b>			
TOTAL		011104400100	299,688,829.52	328,558,231.54	

NOTE NO.50B	Agency Code: 011104400100	Function Code	Agency Name: Ministry of Special Duties	Actual 2021	Budget 2021	Function
	Economic Code					
	23		CAPITAL EXPENDITURE			
	230101		PURCHASE OF FIXED ASSETS - GENERAL			
	23010112	70133	PURCHASE OF OFFICE FURNITURE AND FITTINGS	0.00	2,000,000.00	Other General Services
	23010113	70133	PURCHASE OF COMPUTER	0.00	1,000,000.00	Other General Services
	23010114	70133	PURCHASE OF COMPUTER PRINTER	0.00	500,000.00	Other General Services
	23010119	70133	PURCHASE OF GENERATING SET	0.00	300,000.00	Other General Services
	23010123	70133	PURCHASE OF FIRE FIGHTING EQUIPMENTS	0.00	100,000.00	Other General Services
	23010128	70133	PURCHASE OF SECURITY EQUIPMENTS	0.00	200,000.00	Other General Services
	23010144	70133	PURCHASE OF ELECTRONICS / ELECTRICAL	0.00	1,500,000.00	Other General Services
	23010145	70133	PURCHASE OF PROJECTORS	0.00	100,000.00	Other General Services
	23010146	70133	PURCHASE OF OTHER EQUIPMENTS	269,825.00	500,000.00	Other General Services
	230201		CONSTRUCTION / PROVISION OF FIXED ASSETS - GENERAL			
	23020101	70133	CONSTRUCTION / PROVISION OF OFFICE BUILDING	0.00	32,000,000.00	Other General Services
	230501		ACQUISITION OF NON TANGIBLE			

			ASSETS			
						Other General
	23050109	70133	SPECIAL PROJECTS / ASSIGNMENT	0.00	1,800,000.00	Services
	TOTAL			269,825.00	40,000,000.00	

NOTE NO.50	Agency Code: 012300100200	Function Code	Agency Name: Oyo State Signage and Advertisement Agency (OYSAA)	Actual 2021	Budget 2021	Function
	21		PERSONNEL COST			
	2101		SALARY			
	210101		SALARIES AND WAGES			
	21010101	70831	SALARY	38,202,763.20	45,202,623.53	
						BROADCASTING & PUBLISHING
			SUB-TOTAL	38,202,763.20	45,202,623.53	SERVICES
	2202		OVERHEAD COST			
	220201		TRAVEL AND TRANSPORT GENERAL			
	22020101	70831	LOCAL TRAVEL AND TRANSPORT: TRAINING	894,170.54	1,000,000.00	BROADCASTING & PUBLISHING SERVICES
	22020102	70831	LOCAL TRAVEL AND TRANSPORT: OTHERS	690,603.06	1,000,000.00	BROADCASTING & PUBLISHING SERVICES
	220202		UTILITIES GENERAL			
	22020202	70831	TELEPHONE CHARGES	400,000.00	500,000.00	BROADCASTING & PUBLISHING SERVICES
	22020203	70831	INTERNET ACCESS CHARGES	350,000.00	500,000.00	BROADCASTING & PUBLISHING SERVICES
	220203		MATERIAL AND SUPPLIES GENERAL			
	22020301	70831	OFFICE STATIONERIES/COMPUTER CONSUMABLES	489,986.00	1,000,000.00	BROADCASTING & PUBLISHING SERVICES
	22020303	70831	NEWSPAPER	200,000.00	300,000.00	BROADCASTING &

					PUBLISHING SERVICES
22020305	70831	PRINTING OF SECURITY DOCUMENTS	348,780.00	500,000.00	BROADCASTING & PUBLISHING SERVICES
22020306	70831	PRINTING OF NON SECURITY DOCUMENTS	750,000.00	2,000,000.00	BROADCASTING & PUBLISHING SERVICES
22020307	70831	DRUG/LABORATORY/MEDICAL SERVICE	0.00	1,000,000.00	BROADCASTING & PUBLISHING SERVICES
22020309	70831	UNIFORMS & OTHER CLOTHING	0.00	1,000,000.00	BROADCASTING & PUBLISHING SERVICES
220204		MAINTENANCE SERVICES-GENERAL			
22020401	70831	MAINTENANCE OF MOTOR VEHICLE/ TRANSPORT EQUIPMENT	750,000.00	1,500,000.00	BROADCASTING & PUBLISHING SERVICES
22020402	70831	MAINTENANCE OF OFFICE FURNITURE	750,000.00	1,000,000.00	BROADCASTING & PUBLISHING SERVICES
22020404	70831	MAINTENANCE OF OFFICE/IT EQUIPMENT	0.00	1,000,000.00	BROADCASTING & PUBLISHING SERVICES
22020405	70831	MAINTENANCE OF PLANT/GENERATOR	150,000.00	600,000.00	BROADCASTING & PUBLISHING SERVICES
22020406	70831	OTHER MAINTENANCE SERVICES	178,353.90	1,000,000.00	BROADCASTING & PUBLISHING SERVICES
220205		TRAINING-GENERAL			
22020501	70831	LOCAL TRAINING	1,088,000.00	2,000,000.00	BROADCASTING & PUBLISHING SERVICES
22020601	70831	SECURITY SERVICE	0.00	800,000.00	BROADCASTING & PUBLISHING SERVICES
22020602	70831	OFFICE RENT	0.00	300,000.00	BROADCASTING & PUBLISHING SERVICES
22020605	70831	CLEANING/FUMIGATION SERVICE	300,000.00	500,000.00	BROADCASTING & PUBLISHING SERVICES
220207		CONSULTING & PROFESSIONAL SERVICES - GENERAL			
22020703	70831	LEGAL SERVICE	0.00	200,000.00	BROADCASTING & PUBLISHING SERVICES
22020710	70831	EXTERNAL AUDIT FEES	0.00	400,000.00	BROADCASTING & PUBLISHING SERVICES
22020711	70831	PROFESSIONAL FEES	0.00	400,000.00	BROADCASTING & PUBLISHING SERVICES
220208		FUEL & LUBRICANTS - GENERAL			

22020801	70831	MOTOR VEHICLE COST	0.00	500,000.00	BROADCASTING & PUBLISHING SERVICES
	70831	OTHER TRANSPORT EQUIPMENT FUEL	0.00	800,000.00	BROADCASTING &
22020802		COST			PUBLISHING SERVICES
22020803	70831	PLANT/GENERATOR FUEL COST	0.00	700,000.00	BROADCASTING & PUBLISHING SERVICES
220210		MISCELLANEOUS EXPENSES- GENERAL			
22021001	70831	REFRESHMENT AND MEALS	420,000.00	500,000.00	BROADCASTING & PUBLISHING SERVICES
22021002	70831	HONOURARIUM & SITTING ALLOWANCE	150,000.00	500,000.00	BROADCASTING & PUBLISHING SERVICES
22021003	70831	PUBLICITY & ADVERTISEMENT	350,000.00	1,000,000.00	BROADCASTING & PUBLISHING SERVICES
22021006	70831	POSTAGES & COURIER SERVICES	0.00	500,000.00	
22021007	70831	WELFARE PACKAGES	0.00	500,000.00	BROADCASTING & PUBLISHING SERVICES
22021008	70831	SUBCRIPTION TO PROFESSIONAL BODIES	0.00	500,000.00	BROADCASTING & PUBLISHING SERVICES
22021013	70831	PROMOTION (SERVICE WIDE)	0.00	200,000.00	BROADCASTING & PUBLISHING SERVICES
22021022	70831	PLANNING, MONITORING AND EVALUATION	0.00	500,000.00	BROADCASTING & PUBLISHING SERVICES
22021029	70831	OTHER EXPENSES	3,972,272.29	4,000,000.00	BROADCASTING & PUBLISHING SERVICES
22021030	70831	PUBLIC ENLIGHTENMENT PROGRAMME	450,000.00	1,000,000.00	BROADCASTING & PUBLISHING SERVICES
22021033	70831	CONTINGENCIES-OTHER RECURRENT COST	180,000.00	300,000.00	BROADCASTING & PUBLISHING SERVICES
		TOTAL OVERHEAD COST	12,862,165.79	30,000,000.00	
TOTAL		RECURRENT COST FOR CODE: 012300100200	51,064,928.99	75,202,623.53	

#### NOTES TO THE GENERAL PURPOSE FINANCIAL STATEMENTS FOR THE YEAR ENDED 31ST DECEMBER, 2021 - CONTD DETAILS OF CAPITAL EXPENDITURE

NOTE NO.50B	Agency Code: 012300100200	Function Code	Agency Name: Oyo State Signage and Advertisment Agency (OYSAA)	Actual 2021	Budget 2021	Function
	Economic Code				2	
	23		CAPITAL EXPENDITURE			
	230101		PURCHASE OF FIXED ASSETS - GENERAL			
		70831		13,345,500.00	20,000,000.00	BROADCASTING &
	23010105		PURCHASE OF MOTOR VEHICLE			PUBLISHING SERVICES
	23010112	70831	PURCHASE OF OFFICE FURNITURE AND FITTINGS	177,017.00	5,000,000.00	BROADCASTING & PUBLISHING SERVICES
		70831		0.00	1,000,000.00	BROADCASTING & PUBLISHING
	23010113		PURCHASE OF COMPUTERS			SERVICES
		70831		0.00	200,000.00	BROADCASTING & PUBLISHING
	23010114		PURCHASE OF COMPUTER PRINTERS			SERVICES
	23010119	70831	PURCHASE OF POWER GENERATING SET	162,216.05	1,000,000.00	BROADCASTING & PUBLISHING SERVICES
	23010123	70831	PURCHASE OF FIRE FIGHTING EQUIPEMENTS	0.00	500,000.00	BROADCASTING & PUBLISHING SERVICES
	23010125	70831	PURCHASE OF LIBRARY BOOKS AND EQUIPMENT	0.00	2,000,000.00	BROADCASTING & PUBLISHING SERVICES
	23010128	70831	PURCHASE OF SECURITY EQUIPMENTS	0.00	500,000.00	BROADCASTING & PUBLISHING SERVICES
		70831		0.00	1,500,000.00	BROADCASTING & PUBLISHING
	23010140		PURCHASE OF UPS/INVERTERS			SERVICES
	23010144	70831	PURCHASE OF ELECTRONICS/ELECTRICAL	0.00	1,000,000.00	BROADCASTING & PUBLISHING SERVICES

	70831		0.00	500,000.00	BROADCASTING & PUBLISHING
23010145		PURCHASE OF PROJECTOR			SERVICES
	70831		0.00	4,000,000.00	BROADCASTING &
23010146		PURCHASE OF OTHER EQUIPMENTS			PUBLISHING
23010146		CONSTRUCTION/PROVISION OF			SERVICES
230201		FIXED ASSETS - GENERAL			
	70831	CONSTRUCTION/PROVISION OF	0.00	20,000,000.00	BROADCASTING & PUBLISHING
23020111		LIBRARIES			SERVICES
23020127	70831	CONSTRUCTION OF ICT INFRASTUCTURES	0.00	5,000,000.00	BROADCASTING & PUBLISHING SERVICES
230301		REHABILITATION/REPAIRS OF FIXED ASSETS- GENERAL			SERVICES
	70831		0.00	2,000,000.00	BROADCASTING &
		<b>REHABILITATION/REPAIRS</b> -		, ,	PUBLISHING
23030110		LIBRARIES			SERVICES
23030118	70831	REHABILITATION/REPAIRS OF RECREATIONAL FACILITIES	0.00	800,000.00	BROADCASTING & PUBLISHING
23030118	70831	RECREATIONAL FACILITIES	0.00	1,000,000.00	SERVICES BROADCASTING &
23030101	/0851	REHABILITATION/REPAIRS OF RESIDENTIAL BUILDING	0.00	1,000,000.00	PUBLISHING SERVICES
	70831	REHABILITATION/REPAIRS OF OFFICE	0.00	3,000,000.00	BROADCASTING & PUBLISHING
23030121		BUILDING			SERVICES
	70831		0.00	1,000,000.00	BROADCASTING &
22020127		REHABILITATION/REPAIRS OF ICT			PUBLISHING
23030127		EQUIPMENT	12 (04 522 05	70.000.000.00	SERVICES
TOTAL			13,684,733.05	70,000,000.00	

#### NOTES TO THE GENERAL PURPOSE FINANCIAL STATEMENTS FOR THE YEAR ENDED 31ST DECEMBER, 2021 - CONTD ADMINISTRATION SECTOR-CONTD

NOTE NO.50	Agency Code: 023305100200	Function Code	Agency Name: Mineral Development Agency	Actual 2021	Budget 2021	Function
	21		PERSSONNEL COST			
	2101		SALARY			
	210101		SALARY AND WAGES			
	21010101	70431	SALARY	31,236,154.24	32,636,772.83	Function Coal and Solid Mineral Fuel
	SUB-TOTAL			31,236,154.24	32,636,772.83	
	2202		OVERHEAD COST			
	220201		TRAVEL AND TRANSPORT-GENERAL			
	22020101	70431	LOCAL TRAVEL AND TRANSPORT :TRAININIG	390,000.00	3,000,000.00	Function Coal and Solid Mineral Fuel
	22020102	70431	LOCAL TRAVEL AND TRANSPORT: OTHERS	1,599,304.81	2,000,000.00	Function Coal and Solid Mineral Fuel
	220203		MATERIAS AND SUPPLIES - GENERAL			Function Coal and Solid Mineral Fuel
	22020301	70431	OFFICE STATIONERIES /COMPUTER CONSUMABLES	585,650.00	1,000,000.00	Function Coal and Solid Mineral Fuel
	22020305	70431	PRINTING OF NON SECURITY DOCUMENTS	0.00	200,000.00	Function Coal and Solid Mineral Fuel
	220204		MAINTENANCE SERVICES- GENERAL			Function Coal and Solid Mineral Fuel
	22020401	70431	MAINTENANCES OF MOTOR VEHICLES/TRANSPORT EQUIPMENTS	0.00	300,000.00	Function Coal and Solid Mineral Fuel
	22020402	70431	MAINTENANCE OF OFFICE FURNITURE	467,500.00	500,000.00	Function Coal and Solid Mineral Fuel
	22020403	70431	MAINTENANCES OF OFFICE BUILDING/RESIDENTIAL QUARTERS	638,815.00	1,000,000.00	Function Coal and Solid Mineral Fuel
	22020406	70431	OTHER MAINTENANCE SERVICES	450,000.00	2,250,000.00	Function Coal and Solid Mineral Fuel
	220205		TRANING- GENERAL			Function Coal and Solid Mineral Fuel
	22020501	70431	LOCAL TRANING	530,000.00		Function Coal and

				1,000,000.00	Solid Mineral Fuel
22020/01	70431	SECURITY SERVICES	0.00	800 000 00	Function Coal and
22020601				800,000.00	Solid Mineral Fuel
	70431	CLEANING AND FUMIGATION	0.00		Function Coal and
22020605	70431	SERVICES	0.00	250,000.00	Solid Mineral Fuel
	70431	PLANNING MONITORING AND	2,826,000.00		Function Coal and
22021022	70431	EVALUATION	2,820,000.00	4,000,000.00	Solid Mineral Fuel
		MISCELLANEOUS EXPENSES -			Function Coal and
220210		GENERAL			Solid Mineral Fuel
	70431	OTHER EXPENCES	2,516,770.00	3,700,000.00	Function Coal and
22021029	/0451	OTHER EXPENCES	2,510,770.00	5,700,000.00	Solid Mineral Fuel
		TOTAL OVERHEAD COST	10,004,039.81	20,000,000.00	
		RECURRENT COST FOR CODE:	41,240,194.05	52,636,772.83	
TOTAL		023305100200		. ,	

NOTE NO.50B	Agency Code: 023305100200	Function Code	Agency Name: Mineral Development Agency	Actual 2021	Budget 2021	Function
	Economic				~~~~~	
	Code					
	23		CAPITAL EXPENDITURE			
			PURCHASE OF FIXED ASSETS -			
	230101		GENERAL			
		70431	PURCHASE OF GEOLOGICAL	0.00	32,000,000.00	Function Coal and
	23010149		EQUIPMENT			Solid Mineral Fuel
			ACQUISITION OF NON TANGIBLE			
	230501		ASSETS			
		70431	SPECIAL PROJECTS AND	49,011,774.82	82,000,000.00	Function Coal and
	23050109		ASSIGNMENTS			Solid Mineral Fuel
	TOTAL			49,011,774.82	114,000,000.00	

NOTE NO.50	Agency Code: 011103400200	Function Code	Agency Name: Public Corporations Commission	Actual 2021	Budget 2021	Function
	21		PERSONNEL COST			
	2101		SALARY			
	210101		SALARIES AND WAGES			
		70133				Other General
	21010101		SALARY	20,549,955.68	24,390,061.72	Services
	Sub-Total			20,549,955.68	24,390,061.72	Other General Services
	2202	70133	OVERHEAD COST			
	220201		TRAVEL AND TRANSPORT - GENERAL			
		70133	LOCAL TRAVEL & TRANSPORT:			Other General
	22020101		TRAINING		0.00	Services
		70133	LOCAL TRAVEL & TRANSPORT:			Other General
	22020102		OTHERS	1,806,189.19	2,000,000.00	Services
		70133	INTERNATIONAL TRAVEL &			Other General
	22020104		TRANSPORT: OTHERS	0.00	1,000,000.00	Services
	220202		UTILITIES-GENERAL			
	22020201	70133	ELECTRICITY CHARGES	0.00	500,000.00	Other General Services
	220203		MATERIAL & SUPPLIES-GENERAL			
	22020301	70133	OFFICE STATIONERIES/COMPUTER CONSUMABLES	252,435.00	1,000,000.00	Other General Services
		70133		,	, ,	Other General
	22020303		NEWSPAPER	0.00	100,000.00	Services
		70133				Other General
	22020304		MAGAZINES & PERIODICALS	0.00	200,000.00	Services
	22020306	70133	PRINTING OF NON-SECURITY DOCUMENT	0.00	200,000.00	Other General Services

220204		MAINTENANCE OF SERVICES- GENERAL			
	70133	MAINTENANCE OF MOTOR			Other General
22020401		VEHICLE/TRANSPORT EQUIPMENT	0.00	500,000.00	Services
	70133				Other General
22020402		MAINTENANCE OF OFFICE FURNITURE	0.00	200,000.00	Services
	70133	MAINTENANCE OF OFFICE			Other General
22020403		BUILDING/RESIDENTIAL QRT	202,786.50	700,000.00	Services
	70133	MAINTENANCE OF OFFICE/IT			Other General
22020404		EQUIPMENT	158,025.00	1,500,000.00	Services
	70133	MAINTENANCE OF			Other General
22020405		PLANTS/GENERATORS	0.00	500,000.00	Services
	70133				Other General
22020406		OTHER MAINTENANCE SERVICES	450,000.00	600,000.00	Services
220205		TRAINING-GENERAL			
	70133				Other General
22020501		LOCAL TRAINING	150,000.00	1,000,000.00	Services
					Other General
		TOTAL OVERHEAD COST	3,019,435.69	10,000,000.00	Services
		<b>RECURRENT COST FOR CODE:</b>			
TOTAL		011103400200	23,569,391.37	34,390,061.72	

NOTE NO.50B	Agency Code: 011103400200	Function Code	Agency Name: Public Coporations Commission	Actual 2021	Budget 2021	Function
	Economic					
	Code					
	23		CAPITAL EXPENDITURE			
		70133	PURCHASE OF FIXED ASSETS -			
	230101		GENERAL			
		70133	PURCHASE OF OFFICE FURNITURE &	0.00		Othe General
	23010112		FITTINGS		1,000,000.00	Services

	TOTAL				14,600,000.00	
				374,637.50		
	23030125		GENERATING SET		500,000.00	Services
		70133	REHABILITATION/REPAIR OF POWER	0.00		Othe General
	23030121		BUILDINGS		6,000,000.00	Services
		70133	REHABILITATION REPAIRS OF OFFICE	0.00		Othe General
	23030104		FACILITIES		500,000.00	Services
		70133	REHABILITATION/REPAIR OF WATER	0.00		Othe General
	230301		FIXED ASSETS-GENERAL			
	25010140		REHABILITATION REPAIRS OF		000,000.00	Bervices
	23010146	70133	PURCHASE OF OTHER EQUIPMENT	0.00	600,000.00	Othe General Services
	23010145	70122	PURCHASE OF PROJECTORS	0.00	500,000.00	Services
	22010145	70133		0.00	500.000.00	Othe General
	23010144	70122	EQUIPMENT	0.00		
			ELECTRONICS/ELECTRICAL		1,000,000.00	Services
		70133	PURCHASE OF	0.00	1 000 000 00	Othe General
	23010142		PURCHASE OF NETWORKING DEVICES		1,000,000.00	Services
		70133		0.00		Othe General
	23010141		PURCHASE OF COMPUTERS STORAGE		250,000.00	Services
		70133		0.00		Othe General
	23010128		PURCHASE OF SECURITY EQUIPMENT		500,000.00	Services
		70133		0.00		Othe General
	23010123		EQUIPMENT		500,000.00	Services
		70133	PURCHASE OF FIRE FIGHTING	0.00		Othe General
	23010114		PRINTERS/PHOTOCOPYING MACHINES		1,000,000.00	Services
		70133	PURCHASE OF COMPUTERS	0.00		Othe General
	23010113		PURCHASE OF COMPUTERS		1,250,000.00	Services
		70133		374,637.50		Othe General

NOTE NO.50	Agency Code: 011100300100	Function Code	Agency Name: Oyo State Security Network Agency and Amotekun Corps	Actual 2021	Budget 2021	Function
	21		PERSONNEL COST		8	
	2101		SALARY			
	210101		SALARIES AND WAGES			
	21010101	70111	SALARY	854,324,205.71	867,600,099.14	Executive Organ and Legislative Organs
	Sub-Total			854,324,205.71	867,600,099.14	
	2202		OVERHEAD COST		, ,	
	220202		UTILITIES GENERAL			
	22020201	70111	ELECTRICITY CHARGES	0.00	300,000.00	Executive Organ and Legislative Organs
	22020203	70111	INTERNET ACCESS CHARGES	684,000.00	3,000,000.00	Executive Organ and Legislative Organs
	220203		MATERIALS & SUPPLIES -GENERAL			
	22020301	70111	OFFICE STATIONERIES/COMPUTER CONSUMABLES	2,156,925.00	5,000,000.00	Executive Organ and Legislative Organs
	22020305	70111	PRINTING OF NON SECURITY DOCUMENTS	0.00	50,000.00	Executive Organ and Legislative Organs
	220204		MAINTENANCE SERVICES – GENERAL			
	22020401	70111	MAINTENANCE OF MOTOR VEHICLE/TRANSPORT EQUIPMENT	67,000.00	7,500,000.00	Executive Organ and Legislative Organs
	22020403	70111	MAINTENANCE OF OFFICE BUILDING/RESIDENTIAL QUARTERS	1,160,750.00	3,000,000.00	Executive Organ and Legislative Organs
	22020405	70111	MAINTENANCE OF PLANTS/GENERATORS	34,400.00	1,000,000.00	Executive Organ and Legislative Organs
	220205		TRAINING - GENERAL			
	22020501	70111	LOCAL TRAINING	105,000.00	5,000,000.00	Executive Organ and Legislative Organs
	220207		CONSULTING AND PROFFESSIONAL SERVICES - GENERAL		· · · · · ·	
	22020703	70111	LEGAL FEES	850,000.00	5,000,000.00	Executive Organ and

					Legislative Organs
220208		FUELS & LUBRICANTS - GENERAL			
22020801	70111	MOTORVEHICLE FUEL COST	34,000.00	10,000,000.00	Executive Organ and Legislative Organs
22020803	70111	PLANT/GENERATORS FUEL COST	104,000.00	1,500,000.00	Executive Organ and Legislative Organs
20209		FINANCIAL CHARGES - GENERAL			
22020902	70111	INSURANCE PREMIUM	27,500,000.00	50,000,000.00	Executive Organ and Legislative Organs
220210		MISCELLANEOUS EXPENSES - GENERAL			
22021003	70111	PUBLICITY & ADVERTISEMENT	0.00	2,000,000.00	Executive Organ and Legislative Organs
22021006	70111	POSTAGE & COURIER SERVICES	0.00	200,000.00	Executive Organ and Legislative Organs
22021014	70111	ANNUAL BUDGET EXPENSES	0.00	200,000.00	Executive Organ and Legislative Organs
22021029	70111	OTHER EXPENSES	10,158,645.00	19,250,000.00	Executive Organ and Legislative Organs
TOTAL		TOTAL OVERHEAD COST	42,854,720.00	113,000,000.00	Executive Organ and Legislative Organs
TOTAL		RECURRENT COST FOR CODE: 011100300100	897,178,925.71	980,600,099.14	

NOTE NO.50B	Agency Code: 011100300100	Function Code	Agency Name: Oyo State Security Network Agency and Amotekun Corps	Actual 2021	Budget 2021	Function
	Economic					
	Code					
	23		CAPITAL EXPENDITURE			
	230101		PURCHASE OF FIXED ASSETS – GENERAL			

					Executive Organ &
23010105	70111	PURCHASE OF MOTOR VEHICLES	0.00	140,000,000.00	Legislative Organ
		PURCHASE OF OFFICE FURNITURE AND			Executive Organ &
23010112	70111	FITTINGS	0.00	25,000,000.00	Legislative Organ
					Executive Organ &
 23010113	70111	PURCHASE OF COMPUTERS	0.00	10,000,000.00	Legislative Organ
					Executive Organ &
 23010119	70111	PURCHASE OF POWER GENERATING SETS	0.00	8,000,000.00	Legislative Organ
					Executive Organ &
 23010128	70111	PURCHASE OF SECURITY EQUIPMENTS	0.00	64,000,000.00	Legislative Organ
		CONSTRUCTION/PROVISION OF FIXED			
 230201		ASSETS			
					Executive Organ &
 23020102	70111	CONSTRUCTION/PROVISION OF ELECTRICITY	0.00	3,000,000.00	Legislative Organ
		CONSTRUCTION/PROVISION OF			Executive Organ &
 23020118	70111	INFRASTRUCTURE	0.00	10,000,000.00	Legislative Organ
		<b>REHABILITATION/REPAISOF FIXED ASSETS-</b>			
 230301		GENERAL			
		REHABILITATION/REPAIRS OF OFFICE			Executive Organ &
 23030121	70111	BUILDING	0.00	40,000,000.00	Legislative Organ
230501		ACQUISITION OF NON TANGIBLE ASSETS			
					Executive Organ &
23050109	70111	SPECIAL PROJECTS/ASSIGNMENTS	0.00	50,000,000.00	Legislative Organ
TOTAL			0.00	350,000,000.00	

NOTE NO.50	Agency Code: 011100300100	Function Code	Agency Name: Oyo State Gaming Board	Actual 2021	Budget 2021	Function
	2202		OVERHEAD COST			

220201	TRAVEL AND TANSPORT-GENERAL			
	LOCAL TRAVEL &			
22020101	TRANSPORT: TRAINING	2,382,000.00	5,000,000.00	
	LOCAL TRAVEL &			
22020102	TRANSPORT:OTHERS	150,000.00	2,000,000.00	
220202	UTILITIES GENERAL			
22020202	TELEPHONE CHARGES	0.00	264,000.00	
22020203	INTERNET ACCESS CHARGES	0.00	2,500,000.00	
220203	MATERIALS AND SUPPLIES- GENERAL			
22020301	OFFICE STATIONERIES/COMPUTER CONSUMABLES	811,012.36	3,000,000.00	
220204	MAINTENANCE SERVICES-GENERAL			
	MAINTENANCE OF MOTOR			
22020401	VEHICLES/RANSPORT EQUIPMENTS	321,400.00	2,000,000.00	
22020402	MAINTENANCE OF OFFICE FURNITURE	40,000.00	1,000,000.00	
	MAINTENANCE OF OFFICE			
22020403	<b>BUILDING/RESIDENTIAL QUARTERS</b>	250,800.00	1,000,000.00	
	MAINTENANCE OF OFFICE/IT			
22020404	EQUIPMENT	0.00	500,000.00	
220205	TRAINING-GENERAL			
22020501	LOCAL TRAINING	264,000.00	2,000,000.00	
22020502	INTERNATIONAL TRAINING	3,000,000.00	7,500,000.00	
220206	OTHER SERVICE-GENERAL			
22020601	SECURITY SERVICES	150,000.00	3,500,000.00	
	CONSULTING AND PROFESSIONAL SERICES-			
220207	GENERAL			
22020701	FINANCIAL CONSULTING	0.00	4,000,000.00	
22020702	INFORMATION TECHNOLOGY CONSULTING	338,625.00	5,000,000.00	
22020703	LEGAL FEES	0.00	3,000,000.00	
22020711	PROFESSIONAL FEES	110,000.00	2,000,000.00	

220210	MISCELLANEOUS EXPENSES-GENERAL			
22021001	REFRESHMENT & MEALS	252,600.00	500,000.00	
22021003	PUBLICITY & ADVERTISEMENT	280,000.00	2,851,000.00	
22021022	PLANNING, MONITORING & EVALUATION	483,000.00	3,000,000.00	
22021029	OTHER EXPENSES	659,261.00	10,000,000.00	
22021030	PUBLIC ENLIGHTENMENT PROGRAMME		1,000,000.00	
TOTAL	TOTAL OVERHEAD COST	9,492,698.36	61,615,000.00	

NOTE NO.50B	Agency Code: 011100300100	Function Code	Agency Name: Oyo State Gaming Board	Actual 2021	Budget 2021	Function
	Economic Code					
	23		CAPITAL EXPENDITURE			
	230101		PURCHASE OF FIXED ASSETS-GENERAL			
	23010104		PURCHASE OF MOTOR CYCLE	0.00	1,040,000.00	
	23010107		PURCHASE OF TRUCKS	29,169,500.00	45,300,000.00	
	23010108		PURCHASE OF BUSES	0.00	10,000,000.00	
	23010112		PURCHASE OF FURNITURE & FITTINGS	3,000,000.00	5,000,000.00	
	23010114		PURCHASE OF COMPUTER PRINTERS	0.00	2,000,000.00	
	23010115		PURCHASE OF PHOTOCOPYING MACHINE	0.00	2,000,000.00	
	230301		REHABILITATION/REPAIRS OF FIXED ASSETS-GENERAL			
	23030121		REHABILITATION/REPAIRS OF OFFICE BUILDING	9,385,661.19	23,000,000.00	
	23050119		CONTIGENCIES-CAPITAL	0.00	10,000,000.00	
	TOTAL			41,555,161.19	98,340,000.00	

NOTE NO.50	Agency Code: 011100300100	Function Code	Agency Name: Oyo State Fire Services Agency	Actual 2021	Budget 2021	Function
	2202		OVERHEAD COST		0	
	220201		TRAVELS & TRANSPORT - GENERAL			
			LOCAL TRAVEL & TRANSPORT:			FIRE PROTECTION
	22020102	70321	OTHERS	0.00	1,300,000.00	SERVICES
	220202		UTILITIES GENERAL			
	22020201	50001		0.00	<b>7</b> 00,000,00	FIRE PROTECTION
	22020201	70321	ELECTRICITY CHARGES	0.00	500,000.00	SERVICES
	220203		MATERIALS & SUPPLIES - GENERAL			
			OFFICE STATIONERIES/COMPUTER			FIRE PROTECTION
	22020301	70321	CONSUMABLES	1,158,594.00	5,000,000.00	SERVICES
						FIRE PROTECTION
	22020304	70321	MAGAZINES & PERIODICALS	250,000.00	2,000,000.00	SERVICES
			PRINTING OF NON SECURITY			FIRE PROTECTION
	22020305	70321	DOCUMENTS	0.00	2,000,000.00	SERVICES
						FIRE PROTECTION
	22020309	70321	UNIFORMS & OTHER CLOTHING	0.00	6,500,000.00	SERVICES
	220204		MAINTENANCE SERVICES - GENERAL			
			MAINTENANCE OF MOTOR VEHICLE /			FIRE PROTECTION
	22020401	70321	TRANSPORT EQUIPMENT	6,180,010.00	8,000,000.00	SERVICES
						FIRE PROTECTION
	22020402	70321	MAINTENANCE OF OFFICE FURNITURE	708,000.00	3,000,000.00	SERVICES
			MAINTENANCE OF OFFICE			FIRE PROTECTION
	22020403	70321	BUILDING/RESIDENTIAL QUARTERS	795,000.00	5,000,000.00	SERVICES
			MAINTENANCE OF OFFICE /IT			FIRE PROTECTION
	22020404	70321	EQUIPMENTS	612,000.00	2,000,000.00	SERVICES

		MAINTENANCE OF			FIRE PROTECTION
22020405	70321	PLANTS/GENERATORS	1,345,000.00	2,000,000.00	SERVICES
					FIRE PROTECTION
22020406	70321	OTHER MAINTENANCE SERVICES	2,033,080.00	7,000,000.00	SERVICES
220205		TRAINING - GENERAL			
					FIRE PROTECTION
22020501	70321	LOCAL TRAINING	445,000.00	4,000,000.00	SERVICES
220208		FUEL & LUBRICANTS-GENERAL			
		OTHER TRANSPORT EQUIPMENT FUEL			FIRE PROTECTION
22020802	70321	COST	2,020,000.00	5,000,000.00	SERVICES
					FIRE PROTECTION
 22020803	70321	PLANT/GENERATOR FUEL COST	850,000.00	1,000,000.00	SERVICES
220210		MISCELLANEOUS EXPENSES -			
220210		GENERAL			FIRE PROTECTION
22021003	70321	PUBLICITY & ADVERTISEMENT	0.00	1,000,000.00	SERVICES
				_,,	FIRE PROTECTION
22021007	70321	WELFARE PACKAGES	0.00	1,000,000.00	SERVICES
					FIRE PROTECTION
22021021	70321	SPECIAL DAYS/CELEBRATIONS	0.00	1,000,000.00	SERVICES
		PLANNING, MONITORING &			FIRE PROTECTION
22021022	70321	EVALUATION	0.00	500,000.00	SERVICES
	70321				FIRE PROTECTION
22021029		OTHER EXPENSES	350,000.00	5,200,000.00	SERVICES
	70321				FIRE PROTECTION
 22021030		PUBLIC ENLIGHTENMENT PROGRAMME	0.00	2,000,000.00	SERVICES
TOTAL		TOTAL OVERHEAD COST	16,746,684.00	65,000,000.00	

NOTE NO.50B	Agency Code: 011100300100		Agency Name: Oyo State Fire Services Agency	
----------------	------------------------------	--	--	--

Actual 2021	Budget 2021	Function

Economic Code					
23		CAPITAL EXPENDITURE			
 230101		PURCHASE OF FIXED ASSETS- GENERAL			
 	70321	PURCHASE OF OFFICE FURNITURE AND			FIRE PROTECTION
23010112		FITTINGS	0.00	60,000,000.00	SERVICES
	70321				FIRE PROTECTION
23010113		PURCHASE OF COMPUTERS	0.00	4,000,000.00	SERVICES
	70321				FIRE PROTECTION
23010114		PURCHASE OF COMPUTER PRINTERS	0.00	1,000,000.00	SERVICES
	70321				FIRE PROTECTION
 23010123		PURCHASE OF FIRE FIGHTING EQUIPMENTS	96,757,575.76	300,000,000.00	SERVICES
	70321	PURCHASE OF ELECTRONICS/ELECTRICAL			FIRE PROTECTION
 23010144		EQUIPMENT	193,500.00	75,000,000.00	SERVICES
22242446	70321		0.00		FIRE PROTECTION
 23010146		PURCHASE OF OTHER EQUIPMENTS	0.00	10,000,000.00	SERVICES
		CONSTRUCTION / PROVISION OF FIXED			
 230201	=0.001	ASSETS - GENERAL			
	70321	CONSTRUCTION / PROVISION OF OFFICE			FIRE PROTECTION
 23020101		BUILDINGS	20,063,240.55	200,000,000.00	SERVICES
		REHABILITATION/REPAIRS OF FIXED ASSETS			
 230301		- GENERAL			
		REHABILITATION/REPAIRS OF OFFICE			FIRE PROTECTION
 23030121	70321	BUILDINGS	5,522,971.94	200,000,000.00	SERVICES
230501		ACQUISITION OF NON TANGIBLE ASSETS			
					FIRE PROTECTION
23050119	70321	CONTINGENCIES-CAPITAL	10,283,700.00	50,000,000.00	SERVICES
TOTAL			132,820,988.25	900,000,000.00	

NOTE NO.51	Agency Code: 012500100100	Function Code	Agency Name: Office of the Head of Service	Actual 2021	Budget 2021	Function
	Economic Code					
	21		PERSONNEL COST			
	2101		SALARY			
	210101		SALARIES AND WAGES			
	21010101	70131	SALARY	50,755,025.04	54,894,171.01	General Personnel Services
	Sub-Total			50,755,025.04	54,894,171.01	
	2202		OVERHEAD COST			
	220201		TRAVEL & TRANSPORT-GENERAL			
	22020102	70131	LOCAL TRAVEL & TRANSPORT: OTHERS	5,678,873.37	12,000,000.00	General Personnel Services
	220202		UTILITIES - GENERAL			
	22020202	70131	TELEPHONE CHARGES	0.00	200,000.00	General Personnel Services
	22020203	70131	INTERNET ACCESS CHARGES	482,500.00	500,000.00	General Personnel Services
	220203		MATERIALS & SUPPLIES - GENERAL			
	22020301	70131	OFFICE STATIONERIES / COMPUTER CONSUMABLES	1,308,885.75	2,300,000.00	General Personnel Services
	22020303	70131	NEWSPAPERS	468,099.00	1,000,000.00	General Personnel Services
	22020304	70131	MAGAZINES & PERIODICALS	0.00	500,000.00	General Personnel Services
	22020305	70131	PRINTING OF NON SECURITY DOCUMENT	1,079,002.38	8,000,000.00	General Personnel Services
	220204		MAINTENANCE SERVICES - GENERAL			
	22020401	70131	MAINTENANCE OF MOTOR VEHICLES /			General Personnel

		CAPITAL ASSET	1,852,550.56	2,000,000.00	Services
	70131	MAINTENANCE OF OFFICE FURNITURE			General Personnel
22020402		& EQUIPMENT	1,175,721.50	2,000,000.00	Services
	70131	MAINTENANCE OF OFFICE BUILDING			General Personnel
22020403		/RESIDENTIAL QUARTERS	4,034,291.50	4,000,000.00	Services
220205		TRAINING - GENERAL			
	70131				General Personnel
22020501		LOCAL TRAINING	39,039,000.00	50,000,000.00	Services
	70131		0.00		General Personnel
22020502		INTERNATIONAL TRAINING		7,500,000.00	Services
		MISCELLANEOUS EXPENSES -			
220210		GENERAL			
	70131				General Personnel
 22021001		ENTERTAINMENT & HOSPITALITY	2,797,000.00	3,000,000.00	Services
	70131				General Personnel
 22021007		WELFARE PACKAGES	851,617.46	12,000,000.00	Services
	70131				General Personnel
22021021		SPECIAL DAYS/ CELEBRATIONS	5,500,000.00	10,000,000.00	Services
	70131				General Personnel
 22021029	70101	OTHER EXPENSES	31,933,933.75	10,000,000.00	Services
22021022	70131		04 705 000 00	25 000 000 00	General Personnel
22021032		FAIR, FESTIVAL, EXPO & SUMMIT	24,785,000.00	25,000,000.00	Services
			120,986,475.27	150 000 000 00	
		TOTAL OVERHEAD COST	151 541 500 21	150,000,000.00	
TOTAL		<b>RECURRENT COST FOR CODE:</b>	171,741,500.31	204,894,171.01	
 TOTAL		012500100100	0.00		
22010101		GRATUITY	0.00	240,000,000.00	
22010101		UNATUITI		<b>240,000,000.00</b>	

#### DETAILS OF CAPITAL EXPENDITURE

NOTE	Agency Code:	Function	Agency Name: Office of the Head of	
NO.51B	012500100100	Code	Service	A

Actual 2021 Budget 2021

Function

	conomic					
	Code					
	23		CAPITAL EXPENDITURE			
			PURCHASE OF FIXED ASSETS -			
2	230101		GENERAL			
23	3010105	70131	PURCHASE OF MOTOR VEHICLES			
		70131				General Personnel
23	3010108		PURCHASE OF BUSES	0.00	25,000,000.00	Services
		70131	PURCHASE OF OFFICE FURNITURE			General Personnel
23	3010112		AND FITTINGS	0.00	3,000,000.00	Services
		70131	PURCHASE OF RESIDENTIAL			
23	3010121		FURNITURE	0.00	2,000,000.00	
		70131				
23	3010146		PURCHASE OF OTHER EQUIPMENTS	707572.00	10,000,000.00	
			CONSTRUCTION/PROVISION OF			
2	230201		FIXED ASSETS - GENERAL			
		70131	CONSTRUCTION /PROVISION OF			
23	3020101		OFFICE BUILDING	0.00	5,000,000.00	
		70131	CONSTRUCTION OF ICT			
23	3020127		INFRASTRUCTURE	0.00	5,000,000.00	
			ACQUISITION OF NON TANGIBLE			
2	230501	50101	ASSETS			
	050100	70131		0.00	10,000,000,00	
23	3050109	70121	SPECIAL PROJECT & ASSIGNMENT	0.00	10,000,000.00	
	2050126	70131	GOVERNANCE INSTITUTION	0.00	20,000,000,00	
23	3050126		OUVERINAINCE INSTITUTION	0.00	20,000,000.00	
т	OTAL			707,572.00	80,000,000.00	
	UTAL				80,000,000.00	

NOTE	Agency Code :	Function	Agency Name: Ministry of Establishments			
NO.510		Code	and Trainnig	Actual 2021	Budget 2021	Function

Economic Code					
21		PERSONAL COST			
2101		SALARY			
210101		SALARY AND WAGES			
	70131				General personnel
21010101		SALARY	106,528,349.31	101,634,552.53	Servces
2202		OVERHEAD COST			
220201		TRAVEL & TRANSPORT-GENERAL			
	70131	LOCAL TRAVEL & TRANSPORT:			General personnel
22020101		TRAINING	170,000.00	3,000,000.00	Servces
	70131	LOCAL TRAVEL & TRANSPORT:			General personnel
22020102		OTHERS (LEAVE BONUS)	5,140,674.28	6,000,000.00	Servces
220203		MATERIAL & SUPPLY-GENERAL			
	70131	OFFICE STATIONERIES/COMPUTER	3009247.00		General personnel
 22020301		CONSUMABLES		3,500,000.00	Servces
	70131		46250.00		General personnel
22020303		NEWSPAPER		200,000.00	Servces
22020212	70131	DD ODDOG 4 J		1 000 000 00	General personnel
 22020212		PROPPOSAL		1,000,000.00	Servces
220204		MAINTENANCE OF SERVICES - GENERAL			
	70131	MAINTENANCE OF MOTOR	402900.00		General personnel
22020401		VEHICLE/TRANSPORT EQUIPMENT		500,000.00	Servces
	70131	MAINTENANCE OF OFFICE	1599312.00	,	General personnel
22020403		BUILDING/RESIDENT QUARTERS		2,000,000.00	Servces
	70131	MAINTENANCE OF OFFICE	418700.00		General personnel
22020404		EQUIPMENT		500,000.00	Servces
	70131	MAINTENANCE OF	240650.00		General personnel
22020405		PLANT/GENERATORS		600,000.00	Servces
	70131				General personnel
22020402		MAINTENANCE OF OFFICE FURNITURE	400,600.00	2,000,000.00	Servces
220205		TRAINING-GENERAL			

	70131				General personnel
22020501		LOCAL TRAINING	25,111,500.00	68,500,000.00	Servces
220206		OTHER SERVICE-GENERAL			
	70131		341822.50		General personnel
 22020605		CLEANING/FUMIGATION SERVICE		500,000.00	Servces
220208		FUEL & LUBRICANTS-GENERAL			
	70131				General personnel
22020803		PLANT/GENERATOR FUEL COST	477,300.00	1,000,000.00	Servces
220210		MISCELLANEOUS EXPENSES- GENERAL			
 220210	70131	GENERAL			General personnel
22021001	70131	REFRESHMENT & MEALS	948,700.00	1,000,000.00	Servces
 22021001	70131	REFRESHWENT & WEALS	940,700.00	1,000,000.00	General personnel
22021003	70131	PUBLICITY & ADVERTISEMENT	239,500.00	500,000.00	Servces
22021005	70131		257,500.00	500,000.00	General personnel
22021006	,0101	POSTAGE & COURIER SERVICES	22,950.00	200,000.00	Servces
	70131				General personnel
22021007		WALFARE PACKAGES	375,000.00	500,000.00	Servces
	70131	RECRUITMENT AND APPOINTMENT			General personnel
22021011		(SERVICE WIDE)	166,800.00	500,000.00	Servces
	70131				General personnel
22021013		PROMOTION (SERVICE WIDE)	120,000.00	500,000.00	Servces
	70131				General personnel
 22021029		OTHER EXPENSES	5,826,749.13	6,000,000.00	Servces
	70131		0.00		General personnel
22021032		FAIR, FESTIVAL, EXPO AND SUBMIT		1,500,000.00	Servces
			45,058,654.91		
		SUB-TOTAL		100,000,000.00	
		TOTAL	151,587,004.22	201 (24 552 52	
		TOTAL	2 4(0 0 42 0 20 50	201,634,552.53	
22010101		GRATUITY	2,460,043,028.78	2,460,000,000.00	

#### NOTES TO THE GENERAL PURPOSE FINANCIAL STATEMENTS FOR THE YEAR ENDED 31ST

#### DECEMBER, 2021 - CONTD

#### DETAILS OF CAPITAL EXPENDITURE

NOTE NO.51Cii	Agency Code : 023100100100	Function Code	Agency Name: Ministry of Establishments and Trainnig	Actual 2021	Budget 2021	Function
	Economic					
	Code					
	23		CAPITAL EXPENDITURE			
	230101	70131	PURCHASE OF FIXED ASSETS- GENERAL			
	23010104	70131	PURCHASE OF MOTOR CYCLE			
	23010105	70131	PURCHASE OF MOTOR VEHICLE	0.00	9,500,000.00	General personnel Servces
	23010112	70131	PURCHASE OF OFFICE FURNITURE AND FITTINGS	522,470.68	3,000,000.00	General personnel Servces
	23010114	70131	PURCHASE OF COMPUTERS PRINTERS	0.00	1,000,000.00	General personnel Servces
	23010119	70131	PURCHASE OF POWER GENERATING SETS	0.00	500,000.00	General personnel Servces
	23010123	70131	PURCHASE OF FIRE FIGHTING EQUIPMENTS	0.00	350,000.00	General personnel Servces
	23010128	70131	PURCHASE OF SECURITY EQUIPMENTS	0.00	150,000.00	General personnel Servces
	23010142	70131	PURCHASE NETWORKING DEVICE/PHERIPHERALS	0.00	22,000,000.00	General personnel Servces
	23010144	70131	PURCHASE OF ELECTRONICS/ELECTRICAL EQUIPMENT	382,427.50	1,500,000.00	General personnel Servces
	23010144	70131	PURCHASE OF OTHER EQUIPMENTS	1,940,090.00	2,000,000.00	General personnel Servces
			TOTAL	2,844,988.18	40,000,000.00	

### NOTES TO THE GENERAL PURPOSE FINANCIAL STATEMENTS FOR THE YEAR ENDED 31ST DECEMBER, 2021 - CONTD

NOTE NO.52	Agency code: 011200300100	Function Code	Agency Name: Oyo State House of Assembly	Actual 2021	Budget 2021	Function
	Economic Code				~~~~~~~~~~~~~~~~~~~~~~~~~~~~~~~~~~~~~~~	
	21		PERSONNEL COST			
	2101		SALARY			
	210101		SALARIES AND WAGES			
	21010101	70111	SALARY	178,041,827.20	245,980,279.12	Executive organ and Legislative organs
	Sub-Total			178,041,827.20	245,980,279.12	
	2202		OVERHEAD COST			
	220201		TRAVEL AND TRANSPORT - GENERAL			
	22020102	70111	LOCAL TRAVEL & TRANSPORT: OTHERS	57,611,758.34	75,901,024.00	Executive organ and Legislative organ
	220202		UTILITIES -GENERAL			
	22020201	70111	ELECTRICITY CHARGES	21,250,000.00	24,000,000.00	Executive organ and Legislative organs
	22020202	70111	TELEPHONE CHARGES		10,000,000.00	
	220203		MATERIALS & SUPPLIES- GENERAL			
	22020301	70111	OFFICE STATIONARIES/COMPUTER CONSUMABLES	20,000,000.00	20,500,000.0	Executive organ and Legislative organ
	22020304	70111	MAGAZINES AND PERIODICALS		15,000,000.0	
	22020305	70111	PRINTING OF NON- SECURITY DOCUMENTS	33,250,000.00	35,000,000.0	Executive organ an Legislative organ
	22020309	70111	UNIFORMS & OTHER CLOTHING	24,550,000.00	50,000,000.0	Executive organ and Legislative organ
	220204		MAINTENANCE SERVICES- GENERAL			

22020401	70111	MAINTENANCE OF MOTOR	20,416,447,00		Executive organ and
22020401	70111	VEHICLE/TRANSPORT EQUIPMENT	28,416,447.00	38,648,976.0	Legislative organs
22020402	70111	MAINTENANCE OF OFFICE FURNITURE		15,000,000.0	
22020403	70111	MAINTENANCE OF OFFICE BUILDING /RESIDENTIAL QUARTERS		27,500,000.0	
					Executive organ and
22020406	70111	OTHER MAINTENANCE SERVICES	47,393,065.75	89,000,000.0	Legislative organs
220205		TRAINING- GENERAL			
					Executive organ and
22020501	70111	LOCAL TRAINING	183,144,000.00	200,000,000.0	Legislative organs
					Executive organ and
22020502	70111	INTERNATIONAL TRANNING	347,000,000.00	400,000,000.0	Legislative organs
220206	70111	OTHER SERVICE GENERAL			
22020605	70111	CLEANING/FURMIGATION SERVICES		10,000,000.0	
					Executive organ and
22020709	70111	CONSULTANCY SERVICES/FEES	104,000,000.00	130,000,000.0	Legislative organs
		MISCELLANEOUS EXPENSES			
 220210	70111	GENERAL			
					Executive organ and
22021001	70111	REFRESHMENT & MEALS	10,000,000.00	30,250,000.0	Legislative organs
		HONORARIUM & SITTING			Executive organ and
 22021002	70111	ALLOWANCE	89,000,000.00	96,500,000.0	Legislative organs
					Executive organ and
 22021003	70111	PUBLICITY & ADVERTISEMENTS	47,000,000.00	66,000,000.0	Legislative organs
22021005	70111			1 000 000 0	
22021006	70111	POSTAGES AND COURIER SERVICES	-	1,800,000.0	
22021007	70111	WELEADE DACKACES	106 000 000 00	120,000,000,0	Executive organ and
 22021007	70111	WELFARE PACKAGES	106,000,000.00	120,000,000.0	Legislative organs
22021021	70111	SDECIAL DAVS/CELEDDATIONS	12 000 000 00	50,000,000,0	Executive organ and
 22021021	/0111	SPECIAL DAYS/CELEBRATIONS	42,000,000.00	50,000,000.0	Legislative organs
22021022	70111	PLANNING, MONITORING AND EVALUATION	46 500 000 00	60,000,000.00	Executive organ and Legislative organs
22021022	/0111	EVALUATION	46,500,000.00	00,000,000.00	Legislative organs

22021030	70111	PUBLIC ENLIGHTENMENT PROGRAMME	42,000,000.00	70,000,000.00	Executive organ and Legislative organs
		CONTINGENCIES-OTHER RECURRENT			Executive organ and
22021033	70111	COST	160,432,900.00	167,250,000.00	Legislative organs
			1,409,548,171.09		
		TOTAL OVERHEAD COST		1,802,350,000.00	
		<b>RECURRENT COST FOR CODE:</b>			
TOTAL		011200300100	1,587,589,998.29	2,048,330,279.12	

NOTE NO.52B	Agency Code: 011200300100	Function Code	Agency Name: Oyo State House of Assembly	Actual 2021	Budget 2021	Function
	Economic Code					
	23		CAPITAL EXPENDITURE			
	230101		PURCHASE OF FIXED ASSETS :GENERAL			
	23010105	70111	PURCHASE OF MOTOR VEHICLES	0.00	370,000,000.00	Executive Organ and Legislative Organs
	23010112	70111	PURCHASE OF OFFICE FURNITURE AND FITTINGS	4,565,463.00	20,000,000.00	Executive Organ and Legislative Organs
	23010123	70111	PURCHASE OF FIRE FIGHTING EQUIPMENT	1,214,800.00	3,000,000.00	Executive Organ and Legislative Organs
	23010128	70111	PURCHASE OF SECURITY EQUIPMENT	0.00	12,000,000.00	Executive Organ and Legislative Organs
	23010129	70111	PURCHASE OF INDUSTRIAL EQUIPMENT	0.00	50,000,000.00	Executive Organ and Legislative Organs
	23010146	70111	PURCHASE OF OTHER EQUIPMENT	0.00	15,000,000.00	Executive Organ and Legislative Organs
	230201		CONSTRUCTION / PROVISION OF FIXED ASSETS-GENERAL			
	23020118	70111	CONSTRUCTION /PROVISION OF			Executive Organ and

		INFRASTRUCTURES	550,000.00	15,000,000.00	Legislative Organs
		CONSTRUCTION OF MARKETS / PARKS			Executive Organ and
23020124	70111		0.00	5,000,000.00	Legislative Organs
		CONSTRUCTION OF ICT			Executive Organ and
23020127	70111	INFRASTRUCTURES	0.00	30,000,000.00	Legislative Organs
		<b>REHABILITATION/REPAIRS OF</b>			
230301		FIXED ASSETS-GENERAL			
		<b>REHABILITATION/REPAIRS OF</b>			Executive Organ and
23030101	70111	RESIDENTIAL BUILDING	0.00	25,000,000.00	Legislative Organs
		REHABILITATION/REPAIRS-HOUSING			Executive Organ and
23030103	70111		0.00	10,000,000.00	Legislative Organs
		REHABILITATION/REPAIRS OF OFFICE			Executive Organ and
23030121	70111	BUILDINGS	0.00	30,000,000.00	Legislative Organs
		COSTITUENCY PROJECTS /			Executive Organ and
23050111	70111	EMPOWERMENT PROGRAMME	336,297,117.00	1,920,000,000.00	Legislative Organs
TOTAL			342,627,380.00	2,505,000,000.00	

NOTE NO.53	Agency Code: 011200400100	Function Code	Agency Name: House of Assembly Service Commission	Actual 2021	Budget 2021	Function
	Economic Code					
	21		PERSONNEL COST			
	2101		SALARY			
	210101		SALARIES AND WAGES			
	21010101	70111	SALARY	25,204,261.02	71,639,406.62	Executive Organ and Legislative Organs
	Sub Total			25,204,261.02	71,639,406.62	
	2202		OVERHEAD COST			

220201		TRAVEL AND TRANSPORT - GENERAL			
220201		LOCAL TRAVEL & TRANSPORT:			Executive Organ and
22020102	70111	OTHERS	2,868,048.41	4,000,000.00	Legislative Organs
220202	,,,,,,	UTILITIES - GENERAL		.,	
					Executive Organ and
22020203	70111	INTERNET ACCESS CHARGES		500,000.00	Legislative Organs
220203		MATERIALS & SUPPLIES - GENERAL			
		OFFICE STATIONARIES/COMPUTER			Executive Organ and
22020301	70111	CONSUMABLES	476,925.00	2,000,000.00	Legislative Organs
		PRINTING OF NON SECURITY			Executive Organ and
 22020305	70111	DOCUMENTS	1,576,835.00	3,000,000.00	Legislative Organs
					Executive Organ and
 22020309	70111	UNIFORM & OTHER CLOTHING	3,215,000.00	3,500,000.00	Legislative Organs
220204		MAINTAINANCE SERVICES - GENERAL			
		MAINTAINANCE OF MOTOR			Executive Organ and
 22020401	70111	VEHICLE/TRANSPORT EQUIPMENTS	1,127,375.00	2,500,000.00	Legislative Organs
		MAINTAINANCE OF OFFICE			Executive Organ and
 22020402	70111	FURNITURE	240,000.00	2,000,000.00	Legislative Organs
22020402	70111	MAINTAINANCE OF OFFICE		2 000 000 00	Executive Organ and
 22020403	70111	BUILDING/RESIDENTIAL QRTS		3,000,000.00	Legislative Organs
22020404	70111	MAINTAINANCE OF OFFICE/IT EQUIPMENTS	164,000.00	1,000,000.00	Executive Organ and Legislative Organs
22020404	/0111	EQUITMENTS	104,000.00	1,000,000.00	Executive Organ and
22020406	70111	OTHER MAINTAINANCE SERVICES	735,000.00	8,000,000.00	Legislative Organs
220205		TRAINING - GENERAL			<u> </u>
					Executive Organ and
22020501	70111	LOCAL TRAINING	3,261,000.00	11,000,000.00	Legislative Organs
220207		CONSULTING AND PROFESSIONAL SERVICES - GENERAL			
 220201					Executive Organ and
22020711	70111	PROFESSIONAL FEES	1,000,000.00	1,000,000.00	Legislative Organs
22020803	70111	PLANT/GENERATOR FUEL COST			Executive Organ and

 22021033	70111	CONTINGENCIES - OTHER RECURRENT COSTS	570,000.00	4,500,000.00	Legislative Organs
 22021029	70111	OTHER EXPENSES CONTINGENCIES - OTHER RECURRENT	14,692,000.00	15,000,000.00	Executive Organ and Legislative Organs Executive Organ and
 22021013	70111	PROMOTION SERVICE WIDE	332,468.75	500,000.00	Executive Organ and Legislative Organs
22021007	70111	WELFARE PACKAGES	4,430,000.00	4,500,000.00	Executive Organ and Legislative Organs
22021003	70111	PUBLICITY & ADVERTISEMENT	325,000.00	500,000.00	Executive Organ and Legislative Organs
22021002	70111	HONORARIUM & SITTING ALLOWANCE	798,500.00	1,000,000.00	Executive Organ and Legislative Organs
22021001	70111	REFRESHMENT & MEALS	700,000.00	2,000,000.00	Executive Organ and Legislative Organs
220210		MISCELLANEOUS EXPENSES GENERAL			
			176,000.00	500,000.00	Legislative Organs

NOTE NO.53B	Agency Code: 011200400100	Function Code	Agency Name: House of Assembly Service Commission	Actual 2021	Budget 2021	Function
	Economic Code					
	23		CAPITAL EXPENDITURE			
	230101		PURCHASE OF FIXED ASSETS - GENERAL			
	23010105	70111	PURCHASE OF MOTOR VEHICLES	0.00	12,000,000.00	Executive Organ and

					Legislative Organs
					Executive Organ and
23010112	70111	PURCHASE OF OFFICE FURNITURE	1,021,900.00	8,000,000.00	Legislative Organs
					Executive Organ and
23010114	70111	PURCHASE OF COMPUTERS PRINTERS	0.00	2,000,000.00	Legislative Organs
		PURCHASE OF FIRE FIGHTING			Executive Organ and
23010123	70111	EQUIPMENT	0.00	2,000,000.00	Legislative Organs
					Executive Organ and
23010128	70111	PURCHASE OF SECURITY EQUIPMENT	0.00	2,000,000.00	Legislative Organs
		PURCHASE OF			
		ELECTRONIC/ELECTRICAL			Executive Organ and
23010144	70111	EQUIPMENT	4,730,000.00	5,000,000.00	Legislative Organs
					Executive Organ and
 23010145	70111	PURCHASE OF PROJECTORS	0.00	1,000,000.00	Legislative Organs
					Executive Organ and
 23010146	70111	PURCHASE OF OTHER EQUIPMENT	5,104,175.80	10,000,000.00	Legislative Organs
		<b>REHABILITATION/REPAIRS OF</b>			
 230301		FIXED ASSETS-GENERAL			
		REHABILITATION/REPAIRS OF OFFICE			Executive Organ and
 23030121	70111	BUILDING	0.00	5,000,000.00	Legislative Organs
		REHABILITATION/REPAIRS OF OFFICE			Executive Organ and
 23030121	70111	EQUIPMENT	0.00	5,000,000.00	Legislative Organs
		REHABILITATION/REPAIRS OF ICT			Executive Organ and
 23030121	70111	EQUIPMENT	3,971,208.00	2,000,000.00	Legislative Organs
		ACQUISITION OF NON TANGIBLE			
 230501		ASSETS			<b>D</b>
22050100	50111			1 000 000 00	Executive Organ and
 23050102	70111	PURCHASE OF COMPUTER SOFTWARE	0.00	1,000,000.00	Legislative Organs
22050110	50111			10,000,000,000	Executive Organ and
 23050119	70111	CONTINGENCIES - CAPITAL	4,637,508.00	10,000,000.00	Legislative Organs
TOTAL			19,464,791.80	65,000,000.00	

NOTE NO.54	Agency Code: 011103500100	Function Code	Agency Name: Oyo State Pensions Board	Actual 2021	Budget 2021	Function
	Economic Code					
	21		PERSONNEL COST			
	2101		SALARY			
	210101	70111	SALARIES AND WAGES			
	21010101	70111	SALARY	23,837,424.91	24,861,804.01	Executive Organ & legislative Organs
	Sub- Total			23,837,424.91	24,861,804.01	
	2202		OVERHEAD COST			
	220201		TRAVEL & TRANSPORT - GENERAL			
	22020102	70111	LOCAL TRAVEL & TRANSPORT : OTHERS	1,536,620.45	3,000,000.00	Executive Organ & legislative Organs
	220202	70111	UTILITIES-GENERAL	1,330,020.13	3,000,000.00	legislative organis
	22020201	70111	ELECTRICITY CHARGES	0.00	100,000.00	Executive Organ & legislative Organs
	22020202	70111	TELEPHONE CHARGES	100,000.00	100,000.00	Executive Organ & legislative Organs
	22020203	70111	INTERNET ACCESS CHARGES	80,000.00	150,000.00	Executive Organ & legislative Organs
	220203		MATERIALS & SUPPLIES - GENERAL			
	22020301	70111	OFFICE STATIONERIES/COMPUTER CONSUMABLES	945,675.00	1,000,000.00	Executive Organ & legislative Organs
	22020304	70111	MAGAZINES & PERIODICALS	100,000.00	100,000.00	Executive Organ & legislative Organs
	220204		MAINTENANCE SERVICES - GENERAL			
	22020401	70111	MAINTENANCE OF MOTOR VEHICLE/TRANSORT EQUIPMENT	240,000.00	1,200,000.00	Executive Organ & legislative Organs
	22020401	70111	MAINTENANCE OF OFFICE FUNITURE	185,000.00	200,000.00	Executive Organ &

					legislative Organs
		MAINTENANCE OF OFFICE			Executive Organ &
 22020403	70111	BUILDING/RESIDENTIAL QUARTERS	150,000.00	200,000.00	legislative Organs
		MAINTENANCE OF OFFICE I T			Executive Organ &
 22020404	70111	EQUIPMENT	188,200.00	200,000.00	legislative Organs
220205		TRAINING - GENERAL			
					Executive Organ &
22020501	70111	LOCAL TRAINING	995,000.00	1,500,000.00	legislative Organs
220207		CONSULTING & PROFFESSIONAL SERVICE - GENERAL			
					Executive Organ &
22020709	70111	CONSULTANCY SERVICES/FEES	370,000.00	500,000.00	legislative Organs
220208		FUEL & LUBRICANTS - GENERAL			
					Executive Organ &
22020803	70111	PLANT/GENERATOR FUEL COST	370,000.00	650,000.00	legislative Organs
		MISCELLANEOUS EXPENSES			
220210		GENERAL			
					Executive Organ &
22021007	70111	WELFARE PACKAGES	330,000.00	500,000.00	legislative Organs
					Executive Organ &
22021029	70111	OTHER EXPENSES	518,625.00	600,000.00	legislative Organs
		TOTAL OVERHEAD COST	6,109,120.45	10,000,000.00	
		<b>RECURRENT COST FOR CODE:</b>			
TOTAL		011103500100	29,946,545.36	34,861,804.01	
22010102		PENSION	11,846,606,414.66	12,500,000,000.00	

NOTE NO.54B	Agency Code: 011103500100	Function Code	Agency Name: Oyo State Pensions Board	Actual 2021	Budget 2021	Function
	Economic Code					

23		CAPITAL EXPENDITURE			
		PURCHASE OF FIXED ASSETS-			
230101		GENERAL			
	70111		0.00	5,500,000.00	Executive Organ &
23010105		PURCHASE OF MOTOR VEHICLES			legislative Organs
	70111	PURCHASE OF OFFICE	0.00	2,000,000.00	Executive Organ &
23010112		FURNITURE/FITTINGS			legislative Organs
	70111	PURCHASE OF PHOTOCOPYING	0.00	700,000.00	Executive Organ &
23010115		MARCHINES			legislative Organs
	70111	PURCHASE OF NETWORKING	0.00	200,000.00	Executive Organ &
23010142		DEVICES/PERIPHERALS			legislative Organs
	70111		0.00	100,000.00	Executive Organ &
23010143		PURCHASE OF CAMERAS			legislative Organs
	70111		0.00	500,000.00	Executive Organ &
23010146		PURCHASE OF OTHER EQUIPMENT			legislative Organs
		CONSTRUCTION/PROVISIONOF			
230201		FIXED ASSET GENERAL			
	70111	CONSTRUCTION/PROVISION OF	0.00	300,000.00	Executive Organ &
23020101		OFFICE BUILDINGS			legislative Organs
		<b>REHABILITATION/REPAIR OF FIXED</b>			
230301		ASSET GENERAL			
	70111	REHABILITATION/REPAIR OF OFFICE	0.00	700,000.00	Executive Organ &
23030121		BUILDING			legislative Organs
TOTAL			0.00	10,000,000.00	

### ADMINISTRATION SECTOR- CONTD

NOTE NO.55	Agency Code: 012300100100	Function Code	Agency Name : Ministry of Information, Culture and Mass Mobilization	Actual 2021	Budget 2021	Function
	Economic					
	Code					
	21		PERSONNEL COST			

2101		SALARY			
210101		SALARY AND WAGES			
21010101	70821	SALARY	93,904,187.23	105,200,606.50	Cultural services
Sub - Total			93,904,187.23	105,200,606.50	
2202		OVERHEAD COST			
220201		TRAVEL & TRANSPORT - GENERAL			
22020101	70821	LOCAL TRAVEL & TRANSPORT; TRAINING	0.00	700,000.00	Cultural services
22020102	70821	LOCAL TRAVEL & TRANSPORT: OTHERS	6,947,696.83	7,000,000.00	Cultural services
220202		UTILITIES - GENERAL			
22020201	70821	ELECTRICY CHARGES	0.00	400,000.00	
22020202	70821	TELEPHONE CHARGES	0.00	400,000.00	Cultural services
22020203	70821	INTERNET ACCESS CHARGES	0.00	1,000,000.00	Cultural services
220203		MATERIALS & SUPPLIES - GENERAL			
22020301	70821	OFFICE STATIONARIES/COMPUTER CONSUMABLES	706,310.38	800,000.00	Cultural services
22020303	70821	NEWSPAPERS	0.00	400,000.00	Cultural services
22020304	70821	MAGAZINES & PERIODICALS	0.00	500,000.00	Cultural services
22020401	70821	MAINTENANCE OF MOTOR VEHICLES/TRANSPORT EQUIPMENT	1,266,400.00	1,500,000.00	Cultural services
22020402	70821	MAINTENANCE OF OFFICE FURNITURE	677,157.75	800,000.00	Cultural services
 22020403	70821	MAINTENANCE OF OFFICE BUILDING / RESIDENTIAL QUARTERS	1,251,705.50	1,500,000.00	Cultural services
 22020404	70821	MAINTENANACE OF OFFICE / IT EQUIPMENT	997,208.20	1,000,000.00	Cultural services
22020405	70821	MAINTENANACE OF PLANT / GENERATOR	371,408.75	800,000.00	Cultural services
22020406	70821	OTHER MAINTENANCE SERVICES	704,645.50	800,000.00	Cultural services
220205		TRAINING - GENERAL			
22020501	70821	LOCAL TRAINING	925,600.00	3,000,000.00	Cultural services

220206		OTHER SERVICES - GENERAL			
22020601	70821	SECURITY SERVICES	284,992.50	800,000.00	Cultural services
22020605	70821	CLEANING & FUMIGATION SRVICE	290,000.00	800,000.00	Cultural services
220207		CONSULTING & PROFESSIONAL SERVICES - GENERAL			
22020709	70821	CONSULTANCY SERVICES/FEES	0.00	400,000.00	Cultural services
220208		FUEL AND LUBRICANT - GENERAL			
22020801	70821	MOTOR VEHICLE FUEL COST	300,000.00	1,000,000.00	Cultural services
		OTHER TRANSPORT EQUIPMENT FUEL			
 22020802	70821	COST	200,000.00	400,000.00	Cultural services
22020803	70821	PLANT/GENERATOR FUEL COST	728,000.00	800,000.00	Cultural services
		MISCELLANEOUS EXPENSES -			
 220210		GENERAL			
 22021001	70821	REFRESHMENT & MEALS	180,000.00	400,000.00	Cultural services
22021003	70821	PUBLICITY & ADVERTISEMENT	9,988,500.00	10,000,000.00	Cultural services
22021007	70821	WELFARE PACKAGES	0.00	800,000.00	Cultural services
22021008	70821	SUBSCRIPTION TO PROFESSIONAL BODIES	0.00	400,000.00	Cultural services
22021022	70821	PLANNING, MONITORING AND EVALUATION	0.00	800,000.00	Cultural services
22021023	70821	RESEARCH AND DOCUMENTATION	139,000.00	1,000,000.00	Cultural services
22021029	70821	OTHER EXPENSES	2,216,011.25	4,800,000.00	Cultural services
22021030	70821	PUBLIC ENLIGHTENMENT PROGRAM	502,000.00	5,000,000.00	Cultural services
22021032	70821	FAIR, FESTIVAL, EXPO AND SUMMIT	3,885,000.00	7,000,000.00	Cultural services
		TOTAL OVERHEAD COST	32,561,636.66	55,000,000.00	
	TOTAL	RECURRENT COST FOR CODE: 012500100100	126,465,823.89	160,200,606.50	

#### NOTES TO THE GENERAL PURPOSE FINANCIAL STATEMENTS FOR THE YEAR ENDED 31ST DECEMBER, 2021 - CONTD DETAILS OF CAPITAL EXPENDITURE

NOTE NO.55B	Agency Code:	Function	Agency Name : Ministry of Information,			
NO.55D	012300100100	Code	Culture and Mass Mobilization	Actual 2021	Budget 2021	Function
	Economic					
	Code					
	23		CAPITAL EXPENDITURE			
			PURCHASE OF FIXED ASSETS -			
	230101		GENERAL			
	23010105	70821	PURCHASE OF MOTOR VEHICLES	0.00	500,000.00	Cultural services
			PURCHASE OF OFFICE FURNITURE			
	23010112	70821	AND FITTINGS	1,189,298.00	1,500,000.00	Cultural services
			PURCHASE OF POWER GENERATING			
	23010119	70821	SETS	0.00	250,000.00	Cultural services
			PURCHASE OF FIRE FIGHTING			
	23010123	70821	EQUIPMENT	156,735.00	500,000.00	Cultural services
	23010128	70821	PURCHASE OF SECURITY EQUIPMENT	200,000.00	250,000.00	Cultural services
			PURCHASE OF NETWORKING			
	23010142	70821	DEVICE/PERIPHERALS	0.00	1,500,000.00	Cultural services
			PURCHASE OF			
			ELECTRONICS/ELECTRICAL			
	23010144	70821	EQUIPMENT	192,425.00	1,000,000.00	Cultural services
	23010145	70821	PURCHASE OF PROJECTORS	0.00	500,000.00	Cultural services
	23010146	70821	PURCHASE OF OTHER EQUIPMENTS	10,766,832.50	20,000,000.00	Cultural services
			CONSTRUCTION/PROVISION OF FIXED			
	230201		ASSETS - GENERAL			
			CONSRUCTION/PROVITION OF OFFICE			
	23020101	70821	BUILDINGS	0.00	10,000,000.00	Cultural services
			CONSRUCTION/PROVITION OF			
	23020118	70821	INFRASTRUCTURE	0.00	10,000,000.00	Cultural services
			CONSTRUCTION OF			
	23020124	70821	MARKETING/THEME PARK (ASO OFI)	0.00	500,000.00	Cultural services
			REHABILITATION/REPAIRS-			
	23030118	70821	RECEATION FACILITIES	180,815.00	500,000.00	Cultural services
			REHABILITATION/REPAIR OF OFFICE			~
	23030121	70821	BUILDINGS	379,088.00	500,000.00	Cultural services

		REHABILITATION/REPAIRS OF ICT			
23030127	70821	EQUIPMENTS	0.00	10,000,000.00	Cultural services
		ACQUISITION OF NON TANGIBLE			
230501		ASSETS			
		PURCHASE OF COMPUTER SOFTWARE			
23050102	70821	ACQUISITION	0.00	2,500,000.00	Cultural services
		SPECIAL PROJECTS AND			
		ASSIGNMENT: DIARIES, CALENDARS,			
		INTER- MINISTERIAL BRIEFING &			
		STATE PROGRAMS ON CULTURE &			
23050109	70821	TOURISM	9,750,000.00	15,000,000.00	Cultural services
TOTAL		BUDGET TOTAL	22,815,193.50	75,000,000.00	

#### ADMINISTRATION SECTOR-CONTD

NOTE N0.56	Agency code: 012301300100	Function Code	Agency Name: Government Printing Press	Actual 2021	Budget 2021	Function
	Economic					
	Code					
	21		PERSONNEL COST			
	2101		SALARY			
	210101		SALARIES AND WAGES			
						Broadcasting and
	21010101	70831	SALARY	13,707,709.22	16,153,886.10	Publishing Services
	Sub-Total			13,707,709.22	16,153,886.10	
	2202		OVERHEAD COST			
	220201		TRAVEL& TRANSPORT -GENERAL			
			LOCAL TRAVEL & TRANSPORT:			Broadcasting and
	22020102	70831	OTHERS	1,460,009.55	1,500,000.00	Publishing Services
	220203		MATERIALS & SUPPLIES-GENERAL			

22020201	70024	OFFICE STATIONERIES/COMPUTER	284 450 00	200,000,00	Broadcasting and
 22020301	70831	CONSUMABLES	284,450.00	300,000.00	Publishing Services
22020305	70831	PRINTING OF NON-SECURITY DOCUMENTS	0.00	200,000.00	Broadcasting and
22020303	70831		0.00	200,000.00	Publishing Services
220204		MAINTENANCE OF SERVICES - GENERAL			
		MAINTENANCE OF MOTOR			Broadcasting and
22020401	70831	VEHICLE/TRANSPORT EQUIPMENT	408,796.50	500,000.00	Publishing Services
					Broadcasting and
22020402	70831	MAINTENANCE OF OFFICE FURNITURE	170,887.50	500,000.00	Publishing Services
		MAINTENANCE OF OFFICE			Broadcasting and
22020403	70831	BUILDING/RESIDENTIAL QUARTERS	0.00	500,000.00	Publishing Services
		MAINTENANCE OF OFFICE /IT			Broadcasting and
22020404	70831	EQUIPMENT	179,025.00	500,000.00	Publishing Services
220205		TRAINING -GENERAL			
					Broadcasting and
22020501	70831	LOCAL TRAINING	539,000.00	600,000.00	Publishing Services
 220206		OTHER SERVICES- GENERAL			
22020 605			100.000.00		Broadcasting and
22020605	70831	CLEANING/FUNMIGATION SERVICES	180,000.00	500,000.00	Publishing Services
220207		CONSULTING & PROFESSIONAL SERVICES - GENERAL			
					Broadcasting and
22020709	70831	CONSULTANCY SERVICES/FEES	126,000.00	800,000.00	Publishing Services
		MISCELLANEOUS EXPENSES			
220210		GENERAL			
			0.00		Broadcasting and
 22021029	70831	OTHER EXPENSES	0.00	100,000.00	Publishing Services
		TOTAL OVERHEAD COST	3,348,168.55	6,000,000.00	
		<b>RECURRENT COST FOR</b>	17,055,877.77	22,153,886.10	
TOTAL		CODE:012301300100			

#### DETAILS OF CAPITAL EXPENDITURE

NOTE NO.56B	Agency code: 012301300100	Function Code	Agency Name: Government Printing Press	Actual 2021	Budget 2021	Function
	Economic					
	Code					
	23		CAPITAL EXPENDITURE			
			PURCHASE OF FIXED ASSETS -			
	230101		GENERAL			
	23010113	70831	PURCHASE OF COMPUTERS	0.00	1,000,000.00	Broadcasting and Publishing Services
			PURCHASE OF INDUSTRIAL			Broadcasting and
	23010129	70831	EQUIPMENTS	0.00	74,000,000.00	Publishing Services
	230301		REHABILITATION/ REPAIRS OF FIXED ASSETS- GENERAL			
			REHABILITATION/REPAIRS OF			Broadcasting and
	23030121	70831	OFFICE BUILDINGS	0.00	5,000,000.00	Publishing Services
	TOTAL		TOTAL	0.00	80,000,000.00	

## NOTES TO THE GENERAL PURPOSE FINANCIAL STATEMENTS FOR THE YEAR ENDED 31ST DECEMBER, 2021 - CONTD

#### **ADMINISTRATION SECTOR -CONTD**

NOTE NO.57	Agency code: 014000100100	Function Code	Agency Name: Office of the Auditor- General (State)	Actual 2021	Budget 2021	Function
	Economic Code					
	21		PERSONNEL COST			
	2101		SALARY			
	210101		SALARIES AND WAGES			

21010101	70111	SALARY	152,736,469.34	158,895,191.98	Executive Organ and Legislative Organs
			152,736,469.34		
 Sub-Total				158,895,191.98	
2202		OVERHEAD COST			
220201		TRAVEL & TRANSPORT-GENERAL			
22020101	70111	Local travel & Transport:- Training	100,000.00	8,750,700.00	Executive Organ and Legislative Organs
22020102	70111	Local travel & Transport:- Others	9,740,526.93	4,375,000.00	Executive Organ and Legislative Organs
220203	70111	MATERIAL & SUPPLIES GENERAL			
22020301	70111	Office Stationeries / Computer Consumables	2,253,713.28	2,187,500.00	Executive Organ and Legislative Organs
22020305	70111	Printing of Non Security Documents	0.00	3,500,000.00	Executive Organ and Legislative Organs
220204		MAINTENANCE OF SERVICE- GENERAL			
22020401	70111	Maint. Of Motor Vechicle/Trans Equip	1,020,471.25	2,187,500.00	Executive Organ and Legislative Organs
22020402	70111	Maintenance of Office furniture	372,585.00	2,187,500.00	Executive Organ and Legislative Organs
22020403	70111	Maint. of Office Building/Residential Quarter	625,975.00	2,625,000.00	Executive Organ and Legislative Organs
22020404	70111	Maint.of Office/IT Equipment	979,039.83	656,250.00	Executive Organ and Legislative Organs
22020405	70111	Maint. of Office Plant/Generators		700,175.00	Executive Organ and Legislative Organs
220205		TRAINING GENERAL			
22020501	70111	Local Trainning	1,362,000.00	4,375,000.00	Executive Organ and Legislative Organs
22020605	70111	Clearning / Furmigation service	0.00	350,000.00	Executive Organ and Legislative Organs
220201		MISCELLANEOU & EXPENSES- GENERAL			
22021002	70111	Honourarium & Sitting Allowance	0.00	350,000.00	Executive Organ and Legislative Organs
22021006	70111	Postage and Counter Service			Executive Organ and Legislative Organs
22021007	70111	Welfare Package	0.00	875,000.00	Executive Organ and

						Legislative Organs
	22021008	70111	Subscription to Professonal Bodies			Executive Organ and Legislative Organs
	220210033	70111	Contigencies-Other Recurrent Cost	0.00	1,880,375.00	Executive Organ and Legislative Organs
	SUB-TOTAL			16,454,311.29	35,000,000.00	
			TOTAL RECCURENT COSTFOR	169,190,780.63	193,895,191.98	
	TOTAL		CODE:014000100100			

### DETAILS OF CAPITAL EXPENDITURE

NOTE NO.57B	Agency Code: 014000100100	Function Code	Agency Name: Office of the Auditor- General (State)	Actual 2021	Budget 2021	Function
	Economic Code					
	23		CAPITAL EXPENDITURE			
	230101		PURCHASE OF FIXED ASSETS- GENERAL			
	23010105	70111	Purchase of Motor Vehicle/Cycles	0.00	15,000,000.00	Executive Organ and Legislative Organs
	23010112	70111	Purchase pf Furniture & Fittings	365,500.00	1,300,000.00	Executive Organ and Legislative Organs
	23010113	70111	Purchase of Computer	0.00	1,300,000.00	Executive Organ and Legislative Organs
	23010114	70111	Purchase of Printing	0.00	600,000.00	Executive Organ and Legislative Organs
	23010142	70111	Purchase of Networking Devices/Peripheral	0.00	600,000.00	Executive Organ and Legislative Organs
	23010144	70111	Electronics/Electrical Equipment	517,125.00	600,000.00	Executive Organ and Legislative Organs
	230301		REHABILITETION/REPAIRS OF FIXED ASSET- GENERAL			
	23030121	70111	Rehabilitation/Repair of Office building	364,640.00	10,000,000.00	Executive Organ and Legislative Organs
	23050102	70111	Purchase of Computer soft ware	0.00	600,000.00	Executive Organ and Legislative Organs

	TOTAL		1,247,265.00	30,000,000.00	
--	-------	--	--------------	---------------	--

## **ADMINISTRATION SECTOR -CONTD**

NOTE NO.58	AGENCY CODE: 014000100200	Function Code	Agency Name: Office of the Auditor General (Local Government)	Actual 2021	Budget 2021	Function
	21		PERSONNEL COST			
	2101		SALARY			
	210101		SALARY AND WAGES			
	21010101	70111	SALARY	99,024,806.30	102,845,949.86	Executive Organ and Legislative Organs
	Sub-Total			99,024,806.30	102,845,949.86	
	2202		OVERHEAD COST			
	220201		TRAVEL & TRANSPORT- GENERAL			
	22020101	70111	LOCAL TRAVEL & TRANSPORT TRAINING	375,000.00	500,000.00	Executive Organ and Legislative Organs
	22020102	70111	LOCAL TRAVEL & TRANSPORT OTHERS	1,457,000.00	5,000,000.00	Executive Organ and Legislative Organs
	220203		MATERIAL & SUPPLY – GENERAL			
	22020301	70111	OFFICE STATIONERIES/COMPUTER CONSUMABLES	849,322.50	1,000,000.00	Executive Organ and Legislative Organs
	22020305	70111	PRINTING OF NON SECURITY DOCUMENTS	875,000.00	1,000,000.00	Executive Organ and Legislative Organs
	220204		MAINTENANCE OF SERVICES – GENERAL			
	22020401	70111	MAINTENANCE OF MOTOR VEHICLE/TRANSPORT EQUIPMENT	675,287.50	1,000,000.00	Executive Organ and Legislative Organs
	22020402	70111	MAINTENANCE OF OFFICE FURNITURE	363,790.00	1,000,000.00	Executive Organ and Legislative Organs

22020404	70111	MAINTENANCE OF OFFICE /IT EQUIPMENT	350,000.00	500,000.00	Executive Organ and Legislative Organs
22020405	70111	MAINTENANCE OF PLANT/GENERATOR	1,178,482.50	1,500,000.00	Executive Organ and Legislative Organs
22020406	70111	OTHER MAINTENANCE SERVICES	1,120,171.00	1,500,000.00	Executive Organ and Legislative Organs
220205		TRAINING GENERAL			
22020501	70111	LOCAL TRAINING	985,000.00	1,000,000.00	Executive Organ and Legislative Organs
220210		MISCELLENEOUS EXPENSES GENERAL			
22021029	70111	OTHER EXPENSES	446,740.00	1,000,000.00	Executive Organ and Legislative Organs
TOTAL		TOTAL OVERHEAD COST	8,675,793.50	15,000,000.00	
		TOTAL RECURRENT COST FOR CODE: 014000100200	107,700,599.80	117,845,949.86	

NOTES TO THE GENERAL PURPOSE FINANCIAL STATEMENTS FOR THE YEAR ENDED 31ST DECEMBER, 2021 - CONTD		
DETAILS OF CAPITAL EXPENDITURE		

DETAILS C	<b>OF CAPITAL</b>	EXPENDITURE
-----------	-------------------	-------------

NOTE NO.58B	Agency Code: 014000100200	Function Code	Agency Name; Office of the Auditor General (Local Government)	Actual 2021	Budget 2021	Function
	230101		PURCHASE OF FIXED ASSETS- GENERAL			
			Purchase of fixed Assets-General			
	23010105	70111	Purchase of Motor Vehicle	0.00	15,000,000.00	Executive Organ and Legislative Organs
	23010112	70111	Purchase of office furniture and fittings	190,000.00	5,000,000.00	Executive Organ and Legislative Organs
	23010113	70111	Purchase of computers	0.00	2,000,000.00	Executive Organ and Legislative Organs

23010114	70111	Purchase of computers printers	0.00	1,000,000.00	Executive Organ and Legislative Organs
23010123	70111	Purchase of fire fighting Equipments	0.00	500,000.00	Executive Organ and Legislative Organs
23010144	70111	Purchase of Electronics/Electrical Equipment	179,525.00	1,500,000.00	Executive Organ and Legislative Organs
23010146	70111	Purchase of other Equipment	382,750.00	3,000,000.00	Executive Organ and Legislative Organs
230201		Construction/Provision OF Fixed Asset			
23020101	70111	Construction/ Provision of Office Buildings	0.00	15,000,000.00	Executive Organ and Legislative Organs
23020118	70111	Construction of Infrastructure	0.00	2,000,000.00	Executive Organ and Legislative Organs
230301		Rehabilitation/Repairs of Fixed Assets- General			
23030121	70111	Rehabilitation/Repairs of Office Buildings	749,597.00	5,000,000.00	Executive Organ and Legislative Organs
TOTAL			1,501,872.00	50,000,000.00	

### ADMINISTRATION SECTOR- CONTD

-

			ADMINISTRATION SECTOR- CONTD	-		
NOTE NO.59	Agency Code: 014700100100	Function Code	Agency Name: Civil Service Commission	Actual 2021	Budget 2021	Function
	Economic					
	Code					
	21		PERSONNEL COST			
	2101		SALARY			
	210101		SALARIES AND WAGES			
		70111		43,744,927.95	35,860,000.04	Executive Organ &
	21010101		SALARY			Legislative Organs

Sub-Total			43,744,927.95	35,860,000.04	Executive Organ & Legislative Organs
2202		OVERHEAD COST			
220201		TRAVEL & TRANSPORT-GENERAL			
22020102	70111	LOCAL TRAVEL & TRANSPORT: OTHERS	4,513,752.94	10,300,000.00	Executive Organ & Legislative Organs
220202		UTILITIES-GENERAL			
22020203	70111	INTERNET ACCESS CHARGES	0.00	100,000.00	Executive Organ & Legislative Organs
220203		MATERIALS & SUPPLIES-GENERAL			
22020301	70111	OFFICE STATIONERIES/COMPUTER CONSUMABLES	267,272.75	2,600,000.00	Executive Organ & Legislative Organs
22020306	70111	PRINTING OF SECURITY DOCUMENTS	706,705.15	1,500,000.00	Executive Organ & Legislative Organs
220204		MAINTENANCE SERVICES-GENERAL			
22020401	70111	MAINTENANCE OF MOTOR VEHICLE/TRANSPORT EQUIPMENT	963,527.15	2,500,000.00	Executive Organ & Legislative Organs
22020402	70111	MAINTENANCE OF OFFICE FURNITURE	0.00	2,500,000.00	Executive Organ & Legislative Organs
22020405	70111	MAINTENANCE OF PLANTS/GENERATORS	0.00	500,000.00	Executive Organ & Legislative Organs
220205		TRAINING - GENERAL			
22020501	70111	LOCAL TRAINING	495,000.00	7,500,000.00	Executive Organ & Legislative Organs
220207		CONSULTING & PROFESSIONAL SERVICES-GENERAL			
22020709	70111	CONSULTANCY SERVICES/FEES	0.00	4,000,000.00	Executive Organ & Legislative Organs
220210		MISCELLANEOUS EXPENSES GENERAL			
22021006	70111	POSTAGES & COURIER SERVICES	0.00	500,000.00	Executive Organ & Legislative Organs
22021007	70111	WELFARE PACKAGES	1,300,000.00	4,000,000.00	Executive Organ &

						Legislative Organs
		70111	EXAMINATION EXPENSES	8,865,698.00	18,000,000.00	Executive Organ &
	22021026					Legislative Organs
ſ			TOTAL OVERHEAD COST	17,111,955.99	54,000,000.00	
Ī			<b>RECURRENT COST FOR CODE:</b>	60,856,883.94	89,860,000.04	
	TOTAL		014700100100			

#### NOTES TO THE GENERAL PURPOSE FINANCIAL STATEMENTS FOR THE YEAR ENDED 31ST DECEMBER, 2021 - CONTD. DETAILS OF CAPITAL EXPENDITURE

NOTE NO.59B	Agency Code: 014700100100	Function Code	Agency Name: Civil Service Commission	Actual 2021	Budget 2021	Function
	Economic Code					
	230101		PURCHASE OF FIXED ASSETS- GENERAL			
	23010104	70111	PURCHASE OF MOTOR CYCLES	0.00	700,000.00	Executive Organ & Legistlative Organs
	23010105	70111	PURCHASE OF MOTOR VEHICLES	0.00	4,000,000.00	Executive Organ & Legistlative Organs
	23010112	70111	PURCHASE OF OFFICE FURNITURE & FITTINGS	378,630.00	7,000,000.00	Executive Organ & Legistlative Organs
	23010125	70111	PURCHASE OF LIBRARY BOOKS & EQUIPMENT	0.00	800,000.00	Executive Organ & Legistlative Organs
	23010128	70111	PURCHASE OF OTHER EQUIPMENT	0.00	500,000.00	Executive Organ & Legistlative Organs
	23010142	70111	PURCHASE OF NETWORKING DEVICES/PHERIPHERALS	0.00	1,500,000.00	Executive Organ & Legistlative Organs
	23010144	70111	PURCHASE OF ELECTRIC/ ELECTRONIC EQUIPMENT	382,610.25	2,000,000.00	Executive Organ & Legistlative Organs
	23010146	70111	PURCHASE OF OTHER EQUIPMENT	177,940.00	5,000,000.00	Executive Organ & Legistlative Organs

230301		REHABILITATION/REPAIRS OF FIXED ASSETS-GENERAL			
		REHABILITATION/ REPAIRS OF OFFICE			Executive Organ &
23030121	70111	BUILDINGS	5,056,317.00	7,000,000.00	Legistlative Organs
		REHABILITATION/REPAIR OF OFFICE			Executive Organ &
23030121	70111	EQUIPMENT	0.00	1,500,000.00	Legistlative Organs
TOTAL			5,995,497.25	30,000,000.00	

**ADMINISTRATION SECTOR- CONTD** 

NOTE NO.60	Agency Code: 055100100100	Function Code	Agency Name:Ministry Of Local Government And Chieftaincy Matters	Actual 2021	Budget 2021	Function
	Economic Code					
	21		PERSONNEL COST			
	2101		SALARY			
	210101		SALARIES AND WAGES			
	21010101	70133	SALARY	170,039,659.48	172,158,031.30	Other General Services
	SUB - TOTAL			170,039,659.48	172,158,031.30	
	2202		OVER HEAD COST			
	220201		TRAVEL & TRANSPORT- GENERAL			
	22020102	70133	LOCAL TRAVEL & TRANSPORT- OTHERS	3,572,782.66	7,500,000.00	Other General Services
	220202		UTILITIES - GENERAL			
	22020202	70133	TELEPHONE CHARGES	0.00	100,000.00	Other General Services
		70133		0.00	100,000.00	Other General
	22020203		INTERNET ACCESS CHARGES			Services
	220203		MATERIALS & SUPPLIES - GENERAL			
	22020301	70133	OFFICE STATIONERIES/ COMPUTER	1,927,049.25	3,950,000.00	Other General

			CONSUMABLES			Services
		70133	PRINTING OF NON SECURITY	387,600.00	500,000.00	Other General
2	2020305		DOCUMENTS			Services
			MAINTENANCE SERVICES -			
	220204		GENERAL			
2	2020401	70133	MAINTENANCE OF MOTOR VEHICLE/ TRANSPORT EQUIPMENT	663,450.00	2,400,000.00	Other General Services
		70133		47,500.00	250,000.00	Other General
2	2020402		MAINTENANCE OF OFFICE FURNITURE			Services
			MAINTENANCE OF OFFICE BUILDING/			Other General
2	2020403	70133	RESIDENTIAL QUARTERS	912,323.50	1,000,000.00	Services
	220205		TRAINING - GENERAL			
		70133		1,338,000.00	3,500,000.00	Other General
2	2020501		LOCAL TRAINING			Services
	220208		FUEL & LUBRICANTS - GENERAL			
		70133	PLANT/GENERATOR FUEL COST	570,000.00	700,000.00	Other General
2	2020803					Services
	220210		MISCELLANEOUS EXPENSES - GENERAL			
		70133	WELFARE PACKAGES	190,000.00	6,050,000.00	Other General
2	2021007					Services
		70133	OTHER EXPENSES	189,200.00	2,000,000.00	Other General
2	2021029					Services
			TOTAL OVER HEAD COST	9,797,905.41	28,050,000.00	
			<b>RECURRENT COST FOR CODE:</b>	179,837,564.89		
	TOTAL		055100100100		200,208,031.30	

NOTES TO THE GENERAL PURPOSE FINANCIAL STATEMENTS FOR THE YEAR ENDED 31ST DECEMBER, 2021 - CONTD ADMINISTRATION SECTOR- CONTD DETAILS OF CAPITAL EXPENDITURE

NOTE NO.60B	Agency Code: 055100100100	Function Code	Agency Name:Ministry Of Local Government And Chieftaincy Matters	Actual 2021	Budget 2021	Function
	Economic Code					
	23		CAPITAL EXPENDITURE			
	230101		PURCHASE OF FIXED ASSETS - GENERAL			
	23010105	70133	PURCHASE OF MOTOR VEHICLES	0.00	12,500,000.00	
	23010112	70133	PURCHASE OF OFFICE FURNITURE AND FITTING	699,825.00	5,000,000.00	Other Genera Service
	23010115	70133	PURCHASEOF PHOTOCOPY MACHINES	0.00	2,000,000.00	Other Genera Service
	23010146	70133	PURCHASE OF OTHER EQUIPMENT	1,088,324.50	3,000,000.00	Other Genera Services
	230301		REHABILITATION/ REPAIRS OF FIXED ASSETS - GENERAL			
	23030121	70133	REHABILITATION/ REPAIRS OF OFFICE BUILDINGS	378,231.00	7,500,000.00	Other Genera Services
			TOTAL	2,166,380.50	30,000,000.00	

### ADMINISTRATION SECTOR- CONTD.

NOTE NO.61	Agency Code:	Function	Agency Name : Simeon Adebo Staff		D. I. ( 2021	
110.01	012500600100	Code	Development Centre	Actual 2021	Budget 2021	Function
	220201		TRAVEL & TRANSPORT-GENERAL			
						GENERAL
			LOCAL TRAVEL & TRANSPORT:			PERSONEL
	22020102	70131	OTHERS	0.00	200,000.00	SERVIVCE
	220203		MATERIALS & SUPPLIES - GENERAL			
	22020301	70131	OFFICE STATIONERIES/ COMPUTER	746,645.50	1,300,000.00	GENERAL

		CONSUMABLES			PERSONEL
					SERVIVCE
					GENERAL
					PERSONEL
22020303	70131	NEWSPAPERS	84,000.00	100,000.00	SERVIVCE
		MAINTENANCE SERVICES-			
220204	70131	GENERAL			
					GENERAL
					PERSONEL
 22020402	70131	MAINTENANCE OF OFFICE FURNITURE	100,000.00	100,000.00	SERVIVCE
					GENERAL
		MAINTENANCE OF OFFICE/IT			PERSONEL
22020404	70131	EQUIPMENT	100,000.00	100,000.00	SERVIVCE
					GENERAL
		MAINTANANCE OF			PERSONEL
22020405	70131	PLANT/GENERATORS	0.00	250,000.00	SERVIVCE
					GENERAL
					PERSONEL
22020406	70131	OTHER MAINTENANCE SERVICES	524,706.00	750,000.00	SERVIVCE
220205		TRAINING -GENERAL			
					GENERAL
					PERSONEL
22020501	70131	LOCAL TRAINING	3,102,500.00	5,000,000.00	SERVIVCE
					GENERAL
					PERSONEL
22020601	70131	SECURITY SERVICES	100,000.00	100,000.00	SERVIVCE
					GENERAL
					PERSONEL
22020603	70131	CLEANING/FUNMIGATION	89,225.00	100,000.00	SERVIVCE
		CONSULTING & PROFESSIONAL			
220207		SERVICES- GENERAL			
					GENERAL
					PERSONEL
22020709	70131	CONSULTANCY SERVICES/FEES	0.00	500,000.00	SERVIVCE

	7				GENERAL
					PERSONEL
22020711	70121	DDODESSIONAL EEE	0.00	100 000 00	
 22020711	70131	PROFESSIONAL FEE	0.00	100,000.00	SERVIVCE
220208		FUEL & LUBRICANTS- GENERAL			
					GENERAL
					PERSONEL
22020803	70131	PLANT/ GENERATOR FUEL COST	50,000.00	100,000.00	SERVIVCE
		MISCELLANEOUS EXPENSES-			
220210		GENERAL			
					GENERAL
		SUBSCRIPTION TO PROFESSIONAL			PERSONEL
22021008	70131	BODIES	0.00	100,000.00	SERVIVCE
					GENERAL
					PERSONEL
22021029	70131	OTHER EXPENSES	899,032.00	1,200,000.00	SERVIVCE
		TOTAL OVERHEAD COST	5,796,108.50	10,000,000.00	
		RECURRENT COST FOR CODE			
TOTAL		012300100100	5,796,108.50	10,000,000.00	

#### NOTES TO THE GENERAL PURPOSE FINANCIAL STATEMENTS FOR THE YEAR ENDED 31ST DECEMBER, 2021 - CONTD DETAILS OF CAPITAL EXPENDITURE

NOTE NO.61B	Agency Code: 012500600100	Function Code	Agency Name : Simeon Adebo Staff Development Centre	Actual 2021	Budget 2021	Function
	Economic					
	Code					
	23		CAPITAL EXPENDITURE			
			PURCHASE OF FIXED ASSETS-			
	230101		GENERAL			
		70131		894,037.50	1,000,000.00	GENERAL
			PURCHASE OF OFFICE FURNITURE			PERSONEL
	23010112		AND FITTINGS			SERVIVCE

	70131		911,420.00	1,000,000.00	GENERAL
					PERSONEL
23010146		PURCHASE OF OTHER EQUIPMENTS			SERVIVCE
		CONSTRUCTION/PROVISION OF FIXED			
230201		ASSETS-GENERAL			
	70131		0.00	18,000,000.00	GENERAL
		CONSTRUCTION/PROVISION OF			PERSONEL
23020101		OFFICE BUILDINGS			SERVIVCE
TOTAL			1,805,457.50	20,000,000.00	

**ADMINISTRATION SECTOR - CONTD** 

NOTE NO.62	Agency Code: 014800100100	Function Code	Agency Name: Oyo State Independent Electoral Commission	Actual 2021	Budget 2021	Function
	21		PERSONNEL COST			
	2101		SALARY			
	210101		SALARIES AND WAGES			
	21010101	70111	SALARY	19,188,973.85	18,558,420.15	Executive Organ and Legislative Organs
	Sub-Total			19,188,973.85	18,558,420.15	
	2202		OVERHEAD COST			
	220201		TRAVEL & TRANSPORT - GENERAL			
	22020101	70111	LOCAL TRAVEL & TRANSPORT:TRAINING	3,743,400.00	15,500,000.00	Executive Organ and Legislative Organs
	22020102	70111	LOCAL TRAVEL & TRANSPORT: OTHERS	5,859,956.52	20,000,000.00	Executive Organ and Legislative Organs
	22020104	70111	INTERNATIONAL TRAVEL & TRANSPORT: OTHERS	0.00	20,000,000.00	Executive Organ and Legislative Organs
	220202		UTILITY GENERAL			
	22020201	70111	ELECTRICITY CHARGES	0.00	500,000.00	Executive Organ and Legislative Organs

22020202	70111	TELEPHONE CHARGES			Executive Organ and Legislative Organs
22020203	70111	INTERNET ACCESS CHARGES	277,400.00	1,000,000.00	Executive Organ and Legislative Organs
220203		MATERIALS AND SUPPLIES- GENERAL			
22020301	70111	OFFICE STATIONERIES/COMPUTER CONSUMABLES	1,247,050.00	2,500,000.00	Executive Organ and Legislative Organs
22020303	70111	NEWS PAPERS	0.00	500,000.00	Executive Organ and Legislative Organs
22020305	70111	PRINTING OF NON SECURITY DOCUMENTS	90,000,000.00	145,500,000.00	Executive Organ and Legislative Organs
22020306	70111	PRINTING OF SECURITY DOCUMENTS	279,500,000.00	300,000,000.00	Executive Organ and Legislative Organs
220204		MAINTENANCE SERVICES - GENERAL			
22020401	70111	MAITENANCE OF MOTOR VEHICLE/TRANSPORT EQUIPMENT	450,130.00	2,500,000.00	Executive Organ and Legislative Organs
22020402	70111	MAINTENANCE OF OFFICE FURNITURE	980,000.00	2,500,000.00	Executive Organ and Legislative Organs
22020403	70111	MAINTENANCE OF OFFICE BUILDING/RESIDENCE	2,759,900.00	15,000,000.00	Executive Organ and Legislative Organs
22020404	70111	MAINTENANCE OF OFFICE/ IT EQUIPMENT	2,023,500.00	5,000,000.00	Executive Organ and Legislative Organs
22020405	70111	MAINTENANCE OF PLANT/GENERATORS	1,997,000.00	5,000,000.00	Executive Organ and Legislative Organs
22020406	70111	OTHER MAINTENANCE SERVICES	415,000.00	1,000,000.00	Executive Organ and Legislative Organs
220205		TRAINING-GENERAL			
22020501	70111	LOCAL TRAINING	145,000,000.00	153,000,000.00	Executive Organ and Legislative Organs
22020502	70111	INTERNATIONAL TRAINING	0.00	15,000,000.00	Executive Organ and Legislative Organs
220206		OTHER SERVICE-GENERAL			

22020 601	70111		70 000 000 00		Executive Organ and
 22020601	70111	SECURITY SERVICES	70,000,000.00	80,000,000.00	Legislative Organs
22020605	70111	CLEANING FORMIGATION SERVICES	986,500.00	2,000,000.00	Executive Organ and Legislative Organs
		CONSULTING & PROFESSIONAL	,	, ,	Executive Organ and
220207		SERVICES-GENERAL			Legislative Organs
		INFORMATION TECHNOLOGY			Executive Organ and
22020702	70111	CONSULTING	0.00	10,000,000.00	Legislative Organs
					Executive Organ and
 22020703	70111	LEGAL SERVICES	70,000,000.00	80,000,000.00	Legislative Organs
	70444				Executive Organ and
22020709	70111	CONSULTANCY SERVICES/FEES	0.00	2,000,000.00	Legislative Organs
220208		FUEL & LUBRICANTS-GENERAL			
		OTHER TRANSPORT EQUIPMENT FUEL			Executive Organ and
22020802	70111	COST	670,800.00	1,000,000.00	Legislative Organs
					Executive Organ and
22020803	70111	PLANT/GENERATOR FUEL COST	292,700.00	1,000,000.00	Legislative Organs
		MISCELLANEOUS EXPENSES			
220210		GENERAL			
					Executive Organ and
22021001	70111	REFRESHMENT & MEALS	1,672,470.00	5,000,000.00	Legislative Organs
		HONOURARIUM AND SITTING			Executive Organ and
22021002	70111	ALLOWANCE	1,750,000.00	50,000,000.00	Legislative Organs
					Executive Organ and
22021003	70111	PUBLICITY & ADVERTISEMENT	30,000,000.00	30,000,000.00	Legislative Organs
					Executive Organ and
22021006	70111	POSTAGE AND COURIER SERVICES	0.00	500,000.00	Legislative Organs
		SUBSCRIPTION TO PROFESSIONAL			Executive Organ and
22021008	70111	BODIES	0.00	5,000,000.00	Legislative Organs
		PLANNING, MONITORING &			Executive Organ and
22021022	70111	EVALUATION	2,063,000.00	7,500,000.00	Legislative Organs
					Executive Organ and
 22021023	70111	RESEARCH AND DOCUMENTATION	0.00	4,000,000.00	Legislative Organs
00001000	70444			<b>a f a a a a a a</b>	Executive Organ and
22021029	70111	OTHER EXPENSES	0.00	2,500,000.00	Legislative Organs

	22021030	70111	PUBLIC ENLIGHTENMENT PROGRAMME	5,000,000.00	40,000,000.00	Executive Organ and Legislative Organs
			TOTAL OVERHEAD COST	716,688,806.52	1,025,000,000.00	
	TOTAL		RECURRENT COST FOR CODE 014800100100	735,877,780.37	1,043,558,420.15	

EXPENDITURE

NOTE NO.62B	Agency Code: 014800100100	Function Code	Agency Name: Oyo State Independent Electoral Commission	Actual 2021	Budget 2021	Function
	Economic				Duugov 2021	
	Code					
	23		CAPITAL EXPENDITURE			
			PURCHASE OF FIXED			
	230101		ASSETS:GENERAL			
		_		0.00	2,000,000.00	Executive Organ and
	23010104	70111	PURCHASE OF MOTOR CYCLES			Legislative Organs
			PURCHASE OF OFFICE FURNITURE	0.00	5,000,000.00	Executive Organ and
	23010112	70111	AND FITTINGS			Legislative Organs
				0.00	5,000,000.00	Executive Organ and
	23010113	70111	PURCHASE OF COMPUTERS			Legislative Organs
			PURCHASE OF POWER GENERATING	0.00	2,000,000.00	Executive Organ and
	23010119	70111	SET			Legislative Organs
			PURCHASE OF	0.00	1,000,000.00	
			ELECTRONICS/ELECTRICAL			Executive Organ and
	23010144	70111	EQUIPMENTS			Legislative Organs
				0.00	2,000,000.00	Executive Organ and
	23010146	70111	PURCHASE OF OTHER EQUIPMENT			Legislative Organs
			CONSTRUCTION/PROVISION OF			
	230201		FIXED ASSETS - GENERAL			
			CONSTRUCTION OF ICT	0.00	10,000,000.00	Executive Organ and
	23020118	70111	INFRASTRUCTURES			Legislative Organs

	23020127	70111	CONSTRUCTION/PROVISION OF INFRASTRUCTURE	0.00	10,000,000.00	Executive Organ and Legislative Organs
	25020127	,0111	REHABILITATION/PROVISION OF			
	230301		FIXED ASSETS - GENERAL			
			REHABILITATION/ REPAIRS OF OFFICE	0.00	1,000,000.00	Executive Organ and
	23030121	70111	BUILDING			Legislative Organs
			REHABILITATION/ REPAIRS OF OFFICE	0.00	1,000,000.00	Executive Organ and
	23030127	70111	EQUIPMENT			Legislative Organs
			ACQUISITION OF NON TANGIBLE			
	230501		ASSETS			
				0.00	10,000,000.00	Executive Organ and
	23050102	70111	PURCHASE OF COMPUTER SOFTWARE			Legislative Organs
			SPECIAL PROJECTS AND	301,000,000.00	301,000,000.00	Executive Organ and
	23050109	70111	ASSIGNMENTS			Legislative Organs
	TOTAL			301,000,000.00	350,000,000.00	
-			,			

### **ECONOMIC SECTOR-CONTD**

NOTE NO.63	Agency Code: 011111100100	Function Code	Agency Name:Oyo State Investment and Public Private Partnerships Agency	Actual 2021	Budget 2021	Function
	Economic					
	Code					
	21		PERSONNEL COST			
	2101		SALARY			
	210101		SALARIES AND WAGES			
						General Economic and
	21010101	70111	SALARY	15,519,822.32	16,000,000.00	<b>Commercial Affairs</b>
	SUB TOTAL			15,519,822.32	16,000,000.00	
	2202		OVERHEAD COST			
	220201		TRAVEL & TRANSPORT - GENERAL			
			LOCAL TRAVEL & TRANSPORT :			General Economic and
	22020102	70111	OTHERS	4,009,307.08	10,000,000.00	<b>Commercial Affairs</b>

220202	70111	UTILITIES-GENERAL			
22020201	70111	Electricity Charges	60,000.00	500,000.00	General Economic and Commercial Affairs
22020203	70111	INTERNET ACCESS CHARGES	0.00	500,000.00	General Economic and Commercial Affairs
220203		MATERIALS & SUPPLIES - GENERAL		,	
22020301	70111	OFFICE STATIONERIES / COMPUTER CONSUMABLES	1,387,317.25	1,500,000.00	General Economic and Commercial Affairs
22020304	70111	MAGAZINES AND PERIODICALS	173,075.00	500,000.00	General Economic and Commercial Affairs
220204		MAINTENANCE SERVICES - GENERAL			
22020401	70111	MAINTENANCE OF MOTOR VEHICLE/TRANSPORT EQUIPMENT	1,027,258.76	2,000,000.00	General Economic and Commercial Affairs
22020402	70111	MAINTENANCE OF OFFICE FURNITURE	153,697.50	1,000,000.00	General Economic and Commercial Affairs
22020403	70111	MAINTENANCE OF OFFICE BUILDING/RESIDENTIAL QUARTERS	375,000.00	2,000,000.00	General Economic and Commercial Affairs
22020404	70111	MAINTENANCE OF OFFICE/IT EQUIPMENT	250,000.00	500,000.00	General Economic and Commercial Affairs
22020405	70111	MAINTENANCE OF PLANTS/GENERATORS	595,445.13	1,000,000.00	General Economic and Commercial Affairs
22020406	70111	OTHER MAINTENANCE SERVICES	214,700.00	800,000.00	General Economic and Commercial Affairs
 220205		TRAINING - GENERAL			
22020501	70111	LOCAL TRAINING	3,225,375.00	5,000,000.00	General Economic and Commercial Affairs
22020502	70111	INTERNATIONAL TRAINING	0.00	6,000,000.00	General Economic and Commercial Affairs
220207		CONSULTING & PROFESSIONAL SERVICES - GENERAL			
22020703	70111	LEGAL SERVICES	0.00	10,000,000.00	General Economic and Commercial Affairs

		CONSULTANCY SERVICES/FEES			General Economic and
22020709	70111		0.00	5,000,000.00	<b>Commercial Affairs</b>
220208	70111	FUEL & LUBRICANTS - GENERAL			
		MOTOR VEHICLE FUEL COST			General Economic and
22020801	70111			500,000.00	Commercial Affairs
		PLANT/GENERATOR FUEL COST			General Economic and
 22020803	70111		1,227,225.00	1,500,000.00	Commercial Affairs
220210		MISCELLANEOUS EXPENSES GENERAL			
		REFRESHMENTS & MEALS			General Economic and
22021001	70111		220,000.00	500,000.00	<b>Commercial Affairs</b>
		PUBLICITY AND ADVERTISEMENT			General Economic and
22021003	70111		2,462,000.00	3,500,000.00	Commercial Affairs
		POSTAGES AND COURIER SERVICES			General Economic and
 22021006	70111		75,000.00	1,000,000.00	Commercial Affairs
		WELFARE PACKAGES			General Economic and
22021007	70111		0.00	0.00	Commercial Affairs
		PLANNING, MONITORING &			General Economic and
22021022	70111	EVALUATION	0.00	0.00	Commercial Affairs
22021029	70111	OTHER EXPENSES	594,750.00	58,500,000.00	General Economic and Commercial Affairs
22021032	70111	INVESTMENT SUMMIT/INVESTMENT PROMOTION ACTIVITIES	0.00	38,200,000.00	General Economic and Commercial Affairs
		TOTAL OVERHEAD COST	16,050,150.72	150,000,000.00	
TOTAL		RECURRENT COST FOR CODE: 011111100100	31,569,973.04	166,000,000.00	

#### NOTES TO THE GENERAL PURPOSE FINANCIAL STATEMENTS FOR THE YEAR ENDED 31ST DECEMBER, 2021 - CONTD DETAILS OF CAPITAL EXPENDITURE

NOTE NO.63B	Agency Code: 011111100100	Function Code	Agency Name: Oyo State Investment and Public Private Partnerships Agency	Actual 2021	Budget 2021	Function
	Economic					

Code					
23		CAPITAL EXPENDITURE			
230101		PURCHASE OF FIXED ASSETS- GENERAL			
23010112	70111	PURCHASE OF OFFICE FURNITURE & FITTINGS	0.00	2,000,000.00	General Economic and Commercial Affairs
23010123	70111	PURCHASE OF FIRE FIGHTING EQUIPMENT	0.00	250,000.00	General Economic and Commercial Affair
23010146	70111	PURCHASE OF OTHER EQUIPMENT	0.00	1,000,000.00	General Economic and Commercial Affairs
230201		CONSTRUCTION /PROVISION OF FIXED ASSETS GENERAL			
23020118	70111	CONSTRUCTION/PROVISION OF INFRASTRUCTURES	0.00	55,250,000.00	General Economic and Commercial Affairs
23020127	70111	CONSTRUCTION OF ICT INFRASTRUCTURES	0.00	10,000,000.00	General Economic and Commercial Affairs
230301		REHABILITATION /REPAIRS OF FIXED ASSETS-GENERAL			
23030121	70111	REHABILITATION /REPAIRS OF OFFICE BUILDINDS	0.00	5,000,000.00	General Economic and Commercial Affair
230501		ACQUISITION OF NON TANGIBLE ASSETS			
23050109	70111	SPECIAL PROJECTS & ASSIGNMENTS	663,604,428.67	3,100,000,000.00	General Economic an Commercial Affair
23050112	70111	COUNTERPART FUNDING	500,000,000.00	500,000,000.00	General Economic and Commercial Affair
23050119	70111	CONTIGENCIES - CAPITAL	2,096,000.00	1,111,500,000.00	General Economic and Commercial Affair
TOTAL			1,165,700,428.67	4,785,000,000.00	

NOTE NO.64	Agency Code: 023100100100	Function Code	Agency Name: Oyo State Rural Electrification Board	Actual 2021	Budget 2021	Function
	Economic Code					
	21		PERSONNEL COST			
	2101		SALARY			
	210101		SALARIES AND WAGES			
	21010101	70435	SALARY	17,169,362.03	20,335,646.16	Electricity
	Sub-Total			17,169,362.03	20,335,646.16	
	2202		OVERHEAD COST			
	220201		TRAVEL & TRANSPORT-GENERAL			
	22020102	70435	LOCAL TRAVEL & TRANSPORT: OTHERS	1,150,989.46	1,200,000.00	Electricity
	220203		MATERIALS & SUPPLIES - GENERAL			
	22020301	70435	OFFICE STATIONERIES/COMPUTER CONSUMABLES	1,420,675.00	1,500,000.00	Electricity
	22020304	70435	MAGAZINES & PERIODICALS	0.00	100,000.00	Electricity
	22020305	70435	PRINTING OF NON SECURITY DOCUMENTS	172,000.00	500,000.00	Electricity
	220204		MAINTENANCE SERVICES-GENERAL			
	22020401	70435	MAINTENANCE OF MOTOR VEHICLE/ TRANSPORT EQUIPMENT	0.00	1,000,000.00	Electricity
	22020402	70435	MAINTENANCE OF OFFICE FURNITURE	150,000.00	250,000.00	Electricity
	22020403	70435	MAINTENANCE OF OFFICE BUILDING/ RESIDENTAL QUARTERS.	379,685.00	500,000.00	Electricity
	22020404	70435	MAINTENANCE OF OFFICE/ICT EQUIPMENTS	434,911.00	500,000.00	Electricity
	220205		TRAINING-GENERAL			
	22020501	70435	LOCAL - TRAINING	230,000.00	2,000,000.00	Electricity

#### **ECONOMIC SECTOR-CONTD**

TOTAL		RECURRENT COST FOR CODE: 023100100100	22,007,622.49	30,335,646.16	
		TOTAL OVERHEAD COST	4,838,260.46	10,000,000.00	
22021030	70435	PUBLIC ENLIGHTENMENT PROGRAMME	0.00	200,000.00	Electricity
22021007	70435	WELFARE PACKAGES	0.00	150,000.00	Electricity
22021001	70435	REFRESHMENT & MEALS	0.00	150,000.00	Electricity
220210		MISCELLANEOUS EXPENSES-GENERAL			
22020803	70435	PLANTS/GENERATOR FUEL COST	400,000.00	400,000.00	Electricity
220208		FUEL & LUBRICANTS -GENERAL			
22020703	70435	LEGAL SERVICES	0.00	250,000.00	Electricity
220207		CONSULTING & PROFESSIONAL SERVICES-GENERAL			
22020601	70435	SECURITY SERVICES	500,000.00	1,300,000.00	Electricity

DETAILS	OF	CAPITAL	EXPENDITURE
DLIMLO		CI IIIII	

NOTE NO.64B	Agency code: 023100100100	Function Code	Agency Name: Oyo State Rural Electrification Board	Actual 2021	Budget 2021	Function
	Economic					
	Code					
	23		CAPITAL EXPENDITURE			
	230101		PURCHASE OF FIXED ASSETS- GENERAL			
	23010105	70435	PURCHASE OF MOTOR VEHICLES	0.00	23,000,000.00	Electricity
	23010144	70435	PURCHASE OF ELECTRONICS/ELECTRICAL EQUIPMENTS	29,893,333.33	50,000,000.00	Electricity
	23020101	70435	CONSTRUCTION/PROVISION OF OFFICE BUILDING	0.00	24,700,000.00	Electricity

23020103	70435	CONSTRUCTION/PROVISION OF ELECTRICITY	0.00	85,300,000.00	Electricity
23050109	70435	SPECIAL PROJECT/ASSIGNMENTS	13,997,125.20	270,000,000.00	Electricity
TOTAL			43,890,458.53	453,000,000.00	

### **ECONOMIC SECTOR-CONTD**

NOTE NO.64Ci	Agency Code: 023100100200	Function Code	Agency Name: Ministry of Energy and Mineral Resources	Actual 2021	Budget 2021	Function
	21		PERSONNEL COST			
	2101		SALARY			
	210101		SALARIES AND WAGES			
						R&D Fuel and
	21010101	70483	SALARY	43,253,866.87	191,386,081.52	Energy
	SUB-TOTAL			43,253,866.87	191,386,081.52	
	220201		TRAVEL & TRANSPORT - GENERAL			
	22020102	70483	LOCAL TRAVEL & TRANSPORT:- OTHERS	3,051,402.47	4,000,000.00	R&D Fuel and Energy
	220202		UTILITIES GENERAL			
						R&D Fuel and
	22020201	70483	ELECTRICITY CHARGES (IBEDC)	180,000,000.00	180,000,000.00	Energy
						R&D Fuel and
	22020203	70483	INTERNET ACCESS CHARGES	0.00	50,000.00	Energy
						R&D Fuel and
	220203		MATERIALS & SUPPLIES - GENERAL			Energy
			OFFICE STATIONARIES/ COMPUTER			R&D Fuel and
	22020301	70483	CONSUMABLES	550,534.00	1,500,000.00	Energy
	22020304	70483	MAGAXINE & PERIODICALS	0.00	50,000.00	R&D Fuel and

						Energy
	220204		MAINTENANCE SERVICE - GENERAL			
						R&D Fuel and
22	2020401	70483	MAINTENANCE OF MOTOR VEHICLES	0.00	1,000,000.00	Energy
						R&D Fuel and
22	2020406	70483	OTHER MAINTENANCE SERVICES	765,000.00	7,000,000.00	Energy
			CONTIGENCES- OTHER RECURRENT			R&D Fuel and
22	2021033	70483	COST	65,657,000.00	140,000,000.00	Energy
	220205		TRAINING GENERAL			
						R&D Fuel and
22	2020501	70483	LOCAL TRAINING	1,577,000.00	4,000,000.00	Energy
	220207		CONSULTING & PROFESSIONAL SERVICES- GENERAL			
						R&D Fuel and
22	2020709	70483	CONSULTANCY SERVICES/FEES	0.00	50,000,000.00	Energy
	220210		MISCELLENEOUS EXPENSES GENERAL			
						R&D Fuel and
22	2021001	70483	REFRSHMENT & MEAL	0.00	100,000.00	Energy
						R&D Fuel and
22	2021003	70483	PUBLICITY & ADVERTISEMENT	190,000.00	900,000.00	Energy
						R&D Fuel and
22	2021007	70483	WELFARE PACKAGE	0.00	100,000.00	Energy
			SUBSCRIPTION TO PROFESSIONAL			R&D Fuel and
22	2021008	70483	BODY	0.00	300,000.00	Energy
			PLANNING, MONITORING &			R&D Fuel and
22	2021022	70483	EVALUATION	120,000.00	1,000,000.00	Energy
			TOTAL OVERHEAD COST	251,910,936.47	390,000,000.00	
			TOTAL RECURRENT COST FOR CODE 023100100200	295,164,803.34	581,386,081.52	

DETAILS OF CAPITAL EXPENDITURE

	Agency Code: 023100100200	Function Code	Agency Name: Ministry of Energy and Mineral Resources	Actual 2021	Budget 2021	Function
NOTE NO.64Cii	23		CAPITAL EXPENDITURE			
	230101		PURCHASE OF FIXED ASSETS - GENERAL			
						R&D Fuel and
	23010105	70483	PURCHASEOF MOTOR VEHICLES	14,755,000.00	25,000,000.00	Energy
	23010112	70483	PURCHASE OF OFFICE FURNITURE & FITTING	0.00	6,200,000.00	R&D Fuel and Energy
	23010113	70483	PURCHASE OF COMPUTERS	0.00	2,000,000.00	R&D Fuel and Energy
	23010119	70483	PURCHASE OF POWER GENERATING SET	0.00	50,000,000.00	
	23010142	70483	PURCHASE OF NETWORKING DEVICES	0.00	200,000.00	R&D Fuel and Energy
		70483	PURCHASE OF ELECTRONIC/			R&D Fuel and
	23010144	70465	ELECTRICAL EQUIPMENT	3,215,264.39	50,000,000.00	Energy R&D Fuel and
	23010146	70483	PURCHASE OF OTHER EQUIPMENT CONSTRUCTION/ PROVISION OF	0.00	10,000,000.00	Energy
			FIXED ASSETS - GENERAL			
	23020118	70483	CONSTRUCTION/ PROVISION OF INFRASTRUCTURE	742,603,167.44	1,000,000,000.00	R&D Fuel and Energy
	23020127	70483	CONSTRUCTION OF ICT INFRASTRUCTURE	0.00	1,500,000,000.00	R&D Fuel and Energy
			REHABILITATION/ REPAIR OF FIXED			

		ASSETS - GENERAL			
		REHABILITATION / REPAIR OF			R&D Fuel and
23030118	70483	RECREATIONAL FACILITIES (ELECTRICITY)	0.00	50,000,000.00	Energy
23030110	70105	REHABILITATION & REPAIR OF	0.00	50,000,000.00	R&D Fuel and
23030121		OFFICE BUILDING	189,875.00	6,500,000.00	Energy
		REHABILITATION / REPAIR OF ICT			R&D Fuel and
23030127	70483	INFRASTRUCTURE	0.00	100,000,000.00	Energy
230501		ACQUISITION OF NON-TANGIBLE ASSETS			
					R&D Fuel and
23050102	70483	COMPUTER SOFTWARE ACQUISITION	0.00	100,000.00	Energy
					R&D Fuel and
23050109	70483	SPECIAL PROJECT/ ASSIGNMENT	736,961,317.26	1,200,000,000.00	Energy
TOTAL			1,497,724,624.09	4,000,000,000.00	

ECONOMIC SECTOR :- CONTD

NOTE NO.65	Agency Code: 022905500100	Function Code	Agency Name: Oyo State Road Traffic Management Authority	Actual 2021	Budget 2021	Function
	Economic Code					
	21		PERSONNEL COST			
	2101		SALARY			
	210101		SALARY AND WAGES			
	21010101	70451	SALARY	158,589,018.30	344,985,939.38	Road Transport
	Sub - Total			158,589,018.30	344,985,939.38	
	2202		OVERHEAD COST			
	220201		TRAVEL & TRANSPORT - GENERAL			
	22020102	70451	LOCAL TRAVEL & TRANSPORT:			Road Transport

		OTHERS	8,772,743.03	15,000,000.00	
		INTERNATIONAL TRAVEL &			
22020103	70451	TRANSPORT TRAINING	0.00	2,000,000.00	Road Transport
 220202		UTILITIES - GENERAL			
22020202	70451		0.00	500.000.00	Deed Treesenset
 22020202	70451	TELEPHONE CHARGES	0.00	500,000.00	Road Transport
22020203	70451	INTERNET ACCESS CHARGES	450,000.00	1,000,000.00	Road Transport
220203		MATERIALS & SUPPLIES - GENERAL			
		OFFICE STATIONARIES/COMPUTER			
22020301	70451	CONSUMABLES	1,964,575.00	2,000,000.00	Road Transport
22020202	70451	DOOVS	0.00	500.000.00	
22020302	70451	BOOKS	0.00	500,000.00	Road Transport
22020303	70451	NEWSPAPERS	0.00	500,000.00	Road Transport
		PRINTING OF NON SECURITY			2
22020305	70451	DOCUMENTS	0.00	100,000.00	Road Transport
		MAINTENANCE SERVICES -			
220204		GENERAL			
22020401	70451	MAINTENANCE OF MOTOR VEHICLES/TRANSPORT EQUIPMENT	3,888,400.00	5,000,000.00	Road Transport
22020401	70431	VEHICLES/TRANSFORT EQUITMENT	3,888,400.00	3,000,000.00	
22020402	70451	MAINTENANCE OF OFFICE FURNITURE	0.00	1,000,000.00	Road Transport
220205		TRAINING - GENERAL			
22020501	70451	LOCAL TRAINING (SERVICE POVIDER)	500,000.00	15,000,000.00	Road Transport
22020502	70451	INTERNATIONAL TRAINING	0.00	1,500,000.00	Road Transport
220206	/0101	OTHER SERVICES - GENERAL	0.00	1,200,000.00	rioud manoport
220200					
22020601	70451	SECURITY SERVICES	6,945,560.00	7,000,000.00	Road Transport
		CONSULTING & PROFESSIONAL			
220207		SERVICES - GENERAL			

 22020703	70451	LEGAL SERVICES	0.00	2,000,000.00	Road Transport
22020709	70451	CONSULTANCY SERVICES/FEES	0.00	6,000,000.00	Road Transport
220208		FUEL AND LUBRICANT - GENERAL			<u>^</u>
		OTHER TRANSPORT EQUIPMENT FUEL			
 22020802	70451	COST	927,125.00	3,000,000.00	Road Transport
22020803	70451	PLANT/GENERATOR FUEL COST	0.00	400,000.00	Road Transport
220210		MISCELLANEOUS EXPENSES - GENERAL			<b>^</b>
22021001	70451	<b>REFRESHMENT &amp; MEALS</b>	500,000.00	1,000,000.00	Road Transport
		HONOURARIUM & SITTING			
 22021002	70451	ALLOWANCE	150,000.00	2,000,000.00	Road Transport
22021003	70451	PUBLICITY & ADVERTISEMENT	488,058.75	2,500,000.00	Road Transport
22021004	70451	MEDICAL EXPENSES - LOCAL	0.00	2,000,000.00	Road Transport
22021007	70451	WELFARE PACKAGES	0.00	10,000,000.00	Road Transport
 	70101		0.00	10,000,000.00	rtoud manoport
 22021029	70451	OTHER EXPENSES	7,850,000.00	20,000,000.00	Road Transport
		TOTAL OVERHEAD COST	32,436,461.78	100,000,000.00	
		<b>RECURRENT COST FOR CODE:</b>			
TOTAL		012500100100	191,025,480.08	444,985,939.38	

DETAILS OF CAPITAL EXPENDITURE

Agency Code	Function	Agency Name: Oyo State Road Traffic			
022905500100	Code	Management Authority	Actual 2021	Budget 2021	Function

NOTE NO.65B	Economic Code					
	23		CAPITAL EXPENDITURE			
	230101		PURCHASE OF FIXED ASSETS - GENERAL			
	23010101	70451	PURCHASE / ACQUISITION OF LAND	0.00	10,000,000.00	Road Transport
	23010105	70451	PURCHASE OF MOTOR VEHICLES	0.00	40,000,000.00	Road Transport
	23010107	70451	PURCHASE OF TRUCKS	0.00	150,000,000.00	Road Transport
	23010112	70451	PURCHASE OF OFFICE FURNITURE & FITTINGS	0.00	6,000,000.00	Road Transport
	23010113	70451	PURCHASE OF COMPUTERS	0.00	2,000,000.00	Road Transport
	23010123	70451	PURCHASE OF FIRE FIGHTING EQUIPMENT	0.00	2,000,000.00	Road Transport
	23010146	70451	PURCHASE OF OTHER EQUIPMENTS	0.00	140,000,000.00	Road Transport
	230301		REHABILITATION / REPAIR OF FIXED ASSET-GENERAL			
	23030121	70451	REHABILITATION/REPAIR OF OFFICE BUILDINGS	390,332.50	30,000,000.00	Road Transport
	TOTAL			390,332.50	380,000,000.00	

### **ECONOMIC SECTOR-CONTD**

	Agency Code: 021500100100	Function Code	Agency Name: Ministry of Agriculture, Natural Resourses and Rural Development	Actual 2021	Budget 2021	Function
NOTE NO.66	Economic Code					
	21		PERSONNEL COST			
	2101		SALARY			
	210101		SALARIES AND WAGES			
	21010101	70421	SALARY	675,530,035.75	827,637,002.30	AGRICULTURE

Sub-Total			675,530,035.75	827,637,002.30	
2202		OVERHEAD COST			
220201		TRAVEL & TRANSPORT GENERAL			
22020102	70421	LOCAL TRAVEL & TRANSPORT : OTHERS	24,838,005.31	25,000,000.00	AGRICULTURE
220203		MATERIALS & SUPPLIES-GENERAL			
22020301	70421	OFFICE STATIONERIES/COMPUTER CONSUMABLES	1,120,164.50	2,000,000.00	AGRICULTURE
22020302	70421	BOOKS	0.00	500,000.00	AGRICULTURE
220204		MAINTENANCE SERVICES-GENERAL			
22020401	70421	MAINTENANCE OF MOTOR VEHICLE/TRANSPORT EQUIPMENT	1,214,309.50	1,500,000.00	AGRICULTURE
22020402		MAINTENANCE OF OFFICE FURNITURE	0.00	1,000,000.00	AGRICULTURE
22020403	70421	MAINTENANCE OF OFFICE BUILDING /RESIDENTIAL QUARTERS	334,593.75	7,000,000.00	AGRICULTURE
22020404	70421	MAINTENANCE OF OFFICE /IT EQUIPMENT	425,320.00	1,000,000.00	AGRICULTURE
220205		TRAINING-GENERAL			
22020501	70421	LOCAL TRAINING	1,426,000.00	5,000,000.00	AGRICULTURE
22020502	70421	INTERNATIONAL TRAINING	0.00	2,000,000.00	AGRICULTURE
22020803	70421	PLANT / GENERATOR FUEL COST	0.00	5,000,000.00	AGRICULTURE
220210		MISCELLANEOUS EXPENSES GENERAL			
22021003	70421	PUBLICITY & ADVERTISEMENT	0.00	10,000,000.00	AGRICULTURE
22021007	70421	WELFARE PACKAGE	0.00	5,000,000.00	AGRICULTURE
22021029	70421	OTHER EXPENSES	3,225,539.50	3,500,000.00	AGRICULTURE
22021032	70421	FAIR, FESTIVAL, EXPO AND SUMMIT	0.00	1,500,000.00	AGRICULTURE
		TOTAL OVERHEAD COST	32,583,932.56	70,000,000.00	
TOTAL		RECURRENT COST FOR CODE:021500100100	708,113,968.31	897,637,002.30	

NOTE	Agency Code:	Function	Agency Name: Ministry of Agriculture,				
NO.66B	021500100100	Code	Natural Resourses and Rural Development	Actual 2021	Budget 2021	Function	
	23		CAPITAL EXPENDITURE				
	2301		FIXED ASSETS PURCHASED				
			PURCHASE OF FIXED ASSETS-				
	230101		GENERAL				
	23010105	70421	PURCHASE OF MOTOR VEHICLES	0.00	32,000,000.00	AGRICULTURE	
			PURCHASE OF AGRICULTURAL				
	23010127	70421	EQUIPMENT	0.00	60,150,000.00	AGRICULTURE	
			CONSTRUCTION/PROVISION OF				
	230201		FIXED ASSETS-GENERAL				
	22020105	70401	CONSTRUCTION/PROVISION OF	0.00	4 01 6 007 50		
	23020105	70421	WATER FACILITIES	0.00	4,016,227.50	AGRICULTURE	
	22020112	70421	CONSTRUCTION/PROVISION OF AGRICULTURE FACILITIES	20 007 057 47	124 922 772 50		
	23020113	/0421	REAHBILITATION/REPAIRS OF WATER	28,087,857.47	124,833,772.50	AGRICULTURE	
	23030104	70421	FACILITIES	0.00	2,500,000.00	AGRICULTURE	
	23030104	70421	REAHBILITATION/REPAIR: HOSPITALS	0.00	2,300,000.00	AGRICOLIURL	
	23030105	70421	/ HEALTH CENTRES	0.00	152,000,000.00	AGRICULTURE	
			REHABILITATION/REAPIRS OF OFFICE		, ,		
	23030112	70421	BUILDINGS	0.00	6,000,000.00	AGRICULTURE	
			ACQUISITION OF NON-TANGIBLE				
	230501		ASSETS				
	23050102	70421	COMPUTER SOFTWARE ACQUISITION	0.00	9,000,000.00	AGRICULTURE	
			SPECIAL PROJECTS AND				
	23050109	70421	ASSIGNMENTS	287,542.05	5,000,000.00	AGRICULTURE	
			CONSTITUENCY PROJECT /				
	23050111	70421	EMPOWERMENT PROGRAMME	0.00	25,000,000.00	AGRICULTURE	
	23050112	70421	COUNTERPART FUNDING	0.00	350,000,000.00	AGRICULTURE	
	23050117	70421	FARM DEVELOPMENT	12,306,600.00	29,500,000.00	AGRICULTURE	

TOTAL	40,681,999.52	800,000,000.00	
-------	---------------	----------------	--

**ECONOMIC SECTOR-CONTD** 

NOTE NO.66 Ci	Agency Code: 021500100101	Function Code	Agency Name: Oyo State Tree Crops Development Unit (CDU)	Actual 2021	Budget 2021	Function
	Economic Code	Coue			Duugor 2021	T uned on
	2202		OVERHEAD COST			
	220201		TRAVEL AND TRANSPORT - GENERAL			
	22020102	70421	LOCAL TRAVEL AND TRANSPORT: OTHERS	900,000.00	1,000,000.00	AGRICULTURE
	220202	70421	UTILITIES-GENERAL			AGRICULTURE
	22020202	70421	TELEPHONE CHARGES	0.00	25,000.00	AGRICULTURE
	220203	70421	MATERIAL AND SUPPLIES-GENERAL			AGRICULTURE
	22020301	70421	OFFICE STATIONARIES/COMPUTER CONSUMABLES	0.00	350,000.00	AGRICULTURE
	220204	70421	MAINTENANCE SERVICE-GENERAL			AGRICULTURE
	22020401	70421	MAINTENANCE OF MOTOR VEHICLE / TRANSPORT EQUIPMENT	100,000.00	300,000.00	AGRICULTURE
	22020402	70421	MAINTENANCE OF OFFICE FURNITURE	170,387.50	300,000.00	AGRICULTURE
	22020403	70421	MAINTENANCE OF OFFICE BUILDING/RESIDENTIALS QUARTERS	177,375.00	475,000.00	AGRICULTURE
	220205	70421	TRAINING-GENERAL			AGRICULTURE
	22020501	70421	LOCAL TRAINING	249,000.00	350,000.00	AGRICULTURE
	22020801	70421	MOTOR VEHICLE FUEL COST	0.00	150,000.00	AGRICULTURE
	220210	70421	MISCELLANEOUS EXPENSES- GENERAL			AGRICULTURE
	22021001	70421	REFRESHMENT AND MEALS	0.00	50,000.00	AGRICULTURE

	TOTAL OVERHEAD COST	1,596,762.50	3,000,000.00	
TOTAL	RECURRENT COST FOR CODE: 021500100101	1,596,762.50	3,000,000.00	

DETAILS OF CAPITAL EXPENDITURE

	Agency Code: 021500100101	Function Code	Agency Name: Oyo State Tree Crops Development Unit (CDU)	Actual 2021	Budget 2021	Function
NOTE NO.66Cii	Economic Code					
	23		CAPITAL EXPENDITURE			
	230101		PURCHASE OF FIXED ASSETS- GENERAL			
	23010104	70421	PURCHASE OF MOTOR CYCLES	0.00	780,000.00	AGRICULTURE
	23010105	70421	PURCHASE OF MOTOR VEHICLES	0.00	15,000,000.00	AGRICULTURE
	23010112	70421	PURCHASE OF OFFICE FURNITURE AND FITTINGS	209,625.00	300,000.00	AGRICULTURE
	23010123	70421	PURCHASE OF FIRE FIGHTING EQUIPMENT	0.00	150,000.00	AGRICULTURE
	230501		ACQUISITION OF NON TANGIBLE ASSETS			
	22050100	70.421	PRODUCTION OF FARM SEEDLINGS: COCOA, CASHEW, OIL PALM AND	0.00	14,000,000,00	
	23050108 TOTAL	70421	HORTICULTURAL CROPS	0.00 <b>209,625.00</b>	14,000,000.00 30,230,000.00	AGRICULTURE

# NOTES TO THE GENERAL PURPOSE FINANCIAL STATEMENTS FOR THE YEAR ENDED 31ST DECEMBER, 2021 - CONTD

### **ECONOMIC SECTOR: CONTD**

Agency Code:	Function	Agency Name: Agricultural Credit			
021511200100	Code	Corporation of Oyo State	Actual 2021	Budget 2021	Function

NOTE NO.67	Economic					
110.07	Code		DEDGONNEL COST			
	21		PERSONNEL COST			
	2101		SALARY			
	210101		SALARIES AND EAGES			
		70421				Agriculture
	21010101		SALARY	40,083,314.21	41,182,920.84	
				40,083,314.21		
	SUB-TOTAL				41,182,920.84	
	2002		OVERHEAD COST			
	220201		TRAVEL & TRANSPORT-GENERAL			
			LOCAL TRAVEL & TRANSPORT:			
	22020102	70421	OTHERS	3,008,903.09	10,000,000.00	Agriculture
	220202		UTILITIES-GENERAL			
	22020202	70401		02.000.00	450.000.00	A . 1.
	22020203	70421	INTERNET ACCESS CHARGES	83,000.00	450,000.00	Agriculture
	220203		MATERIAL & SUPPLY-GENERAL			
			OFFICE STATIONERIES/COMPUTER			
	22020301	70421	CONSUMABLE	360,750.00	750,000.00	Agriculture
	22020205	70421	PRINTING OF NON SECURITY	120,000,00	200,000,00	A
	22020305	70421	DOCUMENTS	138,880.00	300,000.00	Agriculture
	220204		MAINTENANCE OF SERVICES- GENERAL			
	220204		MAINTENANCE OF MOTOR			
	22020401	70421	VEHICLE/TRANSPORT EQUIPMENT	188,484.00	2,000,000.00	Agriculture
			MAINTENANCE OF OFFICE		, ,	8
	22020403	70421	BUILDING/RESIDENTIAL QRTS	535,653.75	10,000,000.00	Agriculture
-			MAINTENANCE OF			
	22020405	70421	PLANT/GENERATORS	99,331.75	500,000.00	Agriculture
	22020406	70421	OTHER MAINTEANCE SERVICES	107,500.00	300,000.00	Agriculture
	22020400	, , , , 21	TRAINING-GENERAL	107,000.00	200,000.00	Ingriculture
	22020501	70421	LOCAL TRAINING			Agriculture
	22020301	/04/1	LUCAL INAIMINU			Agriculture

			670,000.00	850,000.00	
220206		OTHER SERVICES-GENERAL			
22020601	70421	SECURITY SERVICE	0.00	150,000.00	Agriculture
 22020701		FINANCIAL CONSULTING		,	Agriculture
		INFORMATION TECHNOLOGY			C
 22020702	70421	CONSULTING	0.00	750,000.00	Agriculture
22020709	70421	CONSULTANCY SERVICE/FEE	0.00	15,000,000.00	Agriculture
 22020710	70421	EXTERNAL AUDIT FEES	0.00	500,000.00	Agriculture
22020803	70421	PLANT/GENERATOR FUEL COST	0.00	250,000.00	Agriculture
 220210		MISCELLANEOUS EXPENSES GENERAL			
 22021003	70421	PUBLICITY AND ADVERTISEMENT	155,337.50	1,000,000.00	Agriculture
22021007	70421	WELFARE PACKAGES	480,000.00	500,000.00	Agriculture
 22021022	70421	PLANNING, MONITORING & EVALUATION OF LOAN	220,000.00	2,500,000.00	Agriculture
22021032	70421	FAIR, FESTIVAL, EXPO AND SUMMIT	0.00	1,200,000.00	Agriculture
		TOTAL OVERHEAD COST	6,047,840.09	47,000,000.00	
TOTAL		RECURRENT COST FOR CODE 021511200100	46,131,154.30	88,182,920.84	

NOTE	Agency Code:	Function	Agency Name: Agricultural Credit	
NO.67B	021511200100	Code	Corporation of Oyo State	Actua

Actual 2021	Budget 2021	Function	

Economic Code					
Couc					
230101		PURCHASE OF FIXED ASSETS- GENERAL			
23010104	70421	PURCHASE OF MOTORCYCLES	0.00	4,000,000.00	Agriculture
23010105	70421	PURCHASE OF MOTOR VEHICLES	0.00	48,000,000.00	Agriculture
23010112	70421	PURCHASE OF OFFICE FURNITURE AND FITTINGS	0.00	5,300,000.00	Agriculture
23010119	70421	PURCHASE OF POWER GENERATING SETS	0.00	1,000,000.00	Agriculture
23010123	70421	PURCHASE OF FIRE FIGHTING EQUIPMENTS	187,050	500,000.00	Agriculture
23010146	70421	PURCHASE OF OTHER EQUIPMENTS	0.00	2,200,000.00	Agriculture
230501		ACQUISITION OF NON-TANGIBLE ASSETS			
23050116	70421	MICRO CREDIT SCHEME	0.00	2,000,000,000.00	Agriculture
TOTAL			187,050	2,061,000,000.00	

### **ECONOMIC SECTOR : CONTD**

NOTE NO.68	Agency Code: 021510200100	Function Code	Agency Name: Oyo State Agribusiness Development Agency (OYSAIDA)	Actual 2021	Budget 2021	Function
	Economic Code					
	2101		SALARY			
	210101		SALARY AND WAGES			

21010101	70421		68,302,793.53	75,000,000.00	AGRICULTURE, FORESTRY, FISHING &
21010101 SUB-TOTAL		SALARY	68,302,793.53	75,000,000.00	HUNTING
 2202		OVERHEAD COST	08,302,793.55	75,000,000.00	
2202		TRAVEL & TRANSPORT - GENERAL			
220201	70421	LOCAL TRAVEL & TRANSPORT: TRAINING	125,000.00	2,500,000.00	AGRICULTURE, FORESTRY, FISHING & HUNTING
22020102	70421	LOCAL TRAVEL & TRANSPORT:OTHERS	6,889,897.86	5,000,000.00	AGRICULTURE, FORESTRY, FISHING & HUNTING
22020104	70421	INTERNATIONAL TRAVEL & TRANSPORT;OTHERS	0.00	3,000,000.00	AGRICULTURE, FORESTRY, FISHING & HUNTING
220202		UTILITITIES -GENERAL			
22020201	70421	ELECTRICITY CHARGES	590,000.00	1,000,000.00	AGRICULTURE, FORESTRY, FISHING & HUNTING
22020203	70421	INTERNET ACCESS CHARGES	640,000.00	1,000,000.00	AGRICULTURE, FORESTRY, FISHING & HUNTING
220203		MATERIAL & SUPPLY - GENERAL			
22020301	70421	OFFICE STATIONARIES/ COMPUTER CONSUMABLE	850,000.00	1,000,000.00	AGRICULTURE, FORESTRY, FISHING & HUNTING
220204		MAINTENANCE OF SERVICES - GENERAL			
22020401	70421	MAINTENANCE OF MOTOR VEHICLES/TRANSPORT EQUIPMENT	3,080,000.00	12,000,000.00	AGRICULTURE, FORESTRY, FISHING & HUNTING
22020402	70421	MAINTENANCE OF OFFICE FURNITURE	585,000.00	2,000,000.00	AGRICULTURE, FORESTRY, FISHING & HUNTING
22020403	70421	MAINTENANCE OF OFFICE BUILDINGS /RESIDENTIAL QTRS	400,000.00	6,000,000.00	AGRICULTURE, FORESTRY, FISHING & HUNTING
22020405	70421	MAINTENANCE OF PLANT/GENERATORS	0.00	1,000,000.00	AGRICULTURE, FORESTRY, FISHING & HUNTING
220205		TRAINING - GENERAL			
22020501	70421	LOCAL TRAINING	0.00	3,000,000.00	AGRICULTURE, FORESTRY, FISHING &

					HUNTING
220206		OTHER SERVICES- GENERAL			
22020601	70421	SECURITY SERVICE	660,000.00	15,000,000.00	AGRICULTURE, FORESTRY, FISHING & HUNTING
22020605	70421	CLEANING/FUNMIGATION SERVICE	400,000.00	2,000,000.00	AGRICULTURE, FORESTRY, FISHING & HUNTING
220207		CONSULTING AND PROFESSIONAL SERVICES - GENERAL			
22020701	70421	FINANCIAL CONSULTING	0.00	1,000,000.00	AGRICULTURE, FORESTRY, FISHING & HUNTING
22020709	70421	CONSULTANCY SERVICES/FEES	0.00	35,000,000.00	AGRICULTURE, FORESTRY, FISHING & HUNTING
220210		MISGELLANEOUS EXPENSES GENERAL			
22021001	70421	REFRESHMENT AND MEALS	70,000.00	1,000,000.00	AGRICULTURE, FORESTRY, FISHING & HUNTING
22021022	70421	PLANNING MONITORING & EVALUATION	0.00	2,500,000.00	AGRICULTURE, FORESTRY, FISHING & HUNTING
22021030	70421	PUBLIC ENLIGHTENMENT PROGRAM	0.00	1,000,000.00	AGRICULTURE, FORESTRY, FISHING & HUNTING
22021032	70421	FAIR, EXPO & SUMMIT	0.00	25,000,000.00	AGRICULTURE, FORESTRY, FISHING & HUNTING
		OVERHEAD COSTS : 21510200100	14,289,897.86	120,000,000.00	
TOTAL		TOTAL RECURRENT COSTS FOR CODE: 21510200100	82,592,691.39	195,000,000.00	

NOTE NO.68B	Agency Code 021510200100	Function Code	Agency Name: Oyo State Agribusiness Development Agency (OYSAIDA)	Actual 2021	Budget 2021	Function
	Economic					

Code					
230101		PURCHASE OF FIXED ASSETS- GENERAL			
23010105	70421	PURCHASE OF MOTOR VEHICLES	27,260,000.00	113,000,000.00	AGRICULTURE, FORESTRY, FISHING &
23010103	70421	PURCHASE OF MOTOR VEHICLES PURCHASE OF OFFICE FURNITURE AND FITTINGS	15,000,000.00	25,000,000.00	HUNTING AGRICULTURE, FORESTRY, FISHING & HUNTING
23010119	70421	PURCHASE OF POWER GENERATING SET	7,262,323.75	15,000,000.00	AGRICULTURE, FORESTRY, FISHING & HUNTING
23010146	70421	PURCHASE OF OTHER EQUIPMENTS	0.00	5,000,000.00	AGRICULTURE, FORESTRY, FISHING & HUNTING
230301		REHABILITATION /REPAIRS OF FIXED ASSETS-GENERAL			
23030121	70421	REHABILITATION /REPAIRS OF OFFICE BUILDINGS	0.00	40,000,000.00	AGRICULTURE, FORESTRY, FISHING & HUNTING
230501		ACQUISITION OF NON TANGIBLE ASSETS			AGRICULTURE, FORESTRY, FISHING & HUNTING
23050109	70421	SPECIAL PROJECTS & ASSIGNMENTS	12,370,000.00	1,724,000,000.00	AGRICULTURE, FORESTRY, FISHING & HUNTING
23050110	70421	EDUCATIONAL PROGRAMMES	0.00	400,000,000.00	AGRICULTURE, FORESTRY, FISHING & HUNTING
23050112	70421	COUNTERPART FUNDING	253,975,648.00	3,000,000,000.00	AGRICULTURE, FORESTRY, FISHING & HUNTING
23050117	70421	FARM DEVELOPMENT	0.00	178,000,000.00	AGRICULTURE, FORESTRY, FISHING & HUNTING
TOTAL			315,867,971.75	5,500,000,000.00	

ECONOMIC SECTOR- CONTD.

NOTE	Agency Code:	Function	Agency Name: Ministry of Budget and			
NO.69	022000300100	Code	Economic Planning	Actual 2021	Budget 2021	Function

Economic					
<b>Code</b>		PERSONNEL COST			
2101		SALARY			
210101		SALARY & WAGES			
21010101	70132	SALARY	75,430,984.87	90,469,131.00	PLANNING AND STATISTICAL SERVICES
Sub-Total			75,430,984.87	90,469,131.00	
2202		OVERHEAD COSTS		, ,	
220201		TRAVEL & TRANSPORT-GENERAL			
22020102	70132	LOCAL TRAVEL & TRANSPORT: OTHERS	6,061,532.12	15,000,000.00	PLANNING AND STATISTICAL SERVICES
22020103	70132	INTERNATIONAL TRAVEL & TRANSPORT :OTHERS	0.00	10,000,000.00	PLANNING AND STATISTICAL SERVICES
220202		UTILITIES-GENERAL			
22020201	70132	ELECTRICITY CHARGES	0.00	300,000.00	PLANNING AND STATISTICAL SERVICES
22020203	70132	INTERNET ACCESS CHARGES	856,600.02	1,000,000.00	PLANNING AND STATISTICAL SERVICES
220203		MATERIAL & SUPPLIES-GENERAL			
22020301	70132	OFFICE STATIONERIES/ COMPUTER CONSUMABLES	1,820,043.02	2,500,000.00	PLANNING AND STATISTICAL SERVICES
22020303	70132	NEWSPAPERS	571,066.68	1,000,000.00	PLANNING AND STATISTICAL SERVICES
22020304	70132	MAGAZINE & PERIODICALS	856,600.02	1,000,000.00	PLANNING AND STATISTICAL SERVICES
22020305	70132	PRINTING OF NON-SECURITY DOCUMENT	0.00	5,000,000.00	PLANNING AND STATISTICAL SERVICES
220204		MAINTENANCE SERVICES-GENERAL			
22020401	70132	MAINTENANCE OF MOTOR VEHICLE/ TRANSPORT EQUIPMENT	0.00	2,000,000.00	PLANNING AND STATISTICAL SERVICES
22020402	70132	MAINTENANCE OF OFFICE FURNITURE	707,460.00	2,000,000.00	PLANNING AND STATISTICAL SERVICES
22020403	70132	MAINTENANCE OF OFFICE BUILDING/RESIDENTIAL QUARTERS	1,730,939.84	3,000,000.00	PLANNING AND STATISTICAL SERVICES

220205		TRAINING-GENERAL			
22020501		LOCAL TRAINING			PLANNING AND
	70132		11,165,000.00	20,000,000.00	STATISTICAL SERVICES
22020502	70132	INTERNATIONAL TRAINING	0.00	10,000,000.00	PLANNING AND STATISTICAL SERVICES
220208		FUEL & LUBRICANTS-GENERAL			
22020803	70132	PLANTS/GENERATOR FUEL COST	0.00	300,000.00	PLANNING AND STATISTICAL SERVICES
220210		MISCELLANEOUS EXPENSES- GENERAL			
22021007	70132	WELFARE PACKAGES	84,500.00	1,000,000.00	PLANNING AND STATISTICAL SERVICES
22021022		PLANNING, MONITORING AND	2,390,000.00	56,900,000.00	PLANNING AND
	70132	EVALUATION			STATISTICAL SERVICES
		RESEARCH APPLICATION IN POLICY	0.00		PLANNING AND
22021023	70132	AND STRATEGY		15,000,000.00	STATISTICAL SERVICES
22021029	70132	OTHER EXPENSES	35,561,870.00	44,000,000.00	PLANNING AND STATISTICAL SERVICES
			61,805,611.70		
		TOTAL OVERHEAD COST		190,000,000.00	
		<b>RECURRENT COST FOR CODE:-</b>	137,236,596.57		
TOTAL		022000300100		280,469,131.00	

NOTE NO.69B	Agency Code: 022000300100	Function Code	Agency Name: Ministry of Budget and Economic planning	Actual 2021	Budget 2021	Function
	Economic					
	Code					
		23	CAPITAL EXPENDITURE			
		230101	PURCHASE OF FIXED ASSETS-			
			GENERAL			
		23010104		0.00	2,500,000.00	PLANNING AND
	70132		PURCHASE OF MOTOR CYCLES			STATISTICAL SERVICES

	23010105		0.00	50,000,000.00	PLANNING AND
70132		PURCHASE OF MOTOR VEHICLES			STATISTICAL SERVICES
70132	23010112	PURCHASE OF OFFICE FURNITURE & FITTINGS	0.00	3,000,000.00	PLANNING AND STATISTICAL SERVICES
70132	23010113	PURCHASE OF COMPUTERS	0.00	5,000,000.00	PLANNING AND STATISTICAL SERVICES
	230201	CONSTRUCTION/ PROVISION OF FIXED ASSETS-GENERAL			
70132	23020127	CONSTRUCTION OF ICT INFRASTRUCTURES	0.00	20,000,000.00	PLANNING AND STATISTICAL SERVICES
	230401	PRESERVATION OF THE ENVIRONMENT-GENERAL			
70132	23040107	PREPARATION/EXECUTION OF MASTER & REGIONAL PLANS	42,328,929.78	1,068,900,000.00	PLANNING AND STATISTICAL SERVICES
	230501	ACQUISITION OF NON TANGIBLE ASSETS			
70132	23050109	SPECIAL PROJECTS AND ASSIGNMENTS	0.00	125,000,000.00	PLANNING AND STATISTICAL SERVICES
70132	23050112	COUNTERPART FUNDING	0.00	50,000,000.00	PLANNING AND STATISTICAL SERVICES
TOTAL			42,328,929.78	1,324,400,000.00	

### **ECONOMIC SECTOR- CONTD**

NOT NO.7	Agency Coue.	Function Code	Agency Name: Office of the Accountant- General	Actual 2021	Budget 2021	Function
	Economic					
_	Code					
	21		PERSONNEL COST			

	2101		SALARY			
	210101		SALARIES AND WAGES			
	21010101	70112	SALARY	125,522,057.00	121,501,553.73	Financial and Fiscal Affairs
	Sub Total			125,522,057.00	121,501,553.73	
-	2202		OVERHEAD COST			
	220201		TRAVEL & TRANSPORT-GENERAL			
	22020102	70112	LOCAL TRAVEL & TRANSPORT: OTHERS	7,038,063.73	10,000,000.00	Financial and Fiscal Affairs
	220202		UTILITIES-GENERAL			
	22020201	70112	ELECTRICITY CHARGES	0.00	250,000.00	Financial and Fiscal Affairs
	22020202	70112	TELEPHONE CHARGES	226,125.00	250,000.00	Financial and Fiscal Affairs
	220203		MATERIALS & SUPPLIES - GENERAL			
	22020301	70112	OFFICE STATIONERIES/ COMPUTER CONSUMABLES	803,675.00	1,500,000.00	Financial and Fiscal Affairs
	22020306	70112	PRINTING OF SECURITY DOCUMENTS	28,973,104.75	30,000,000.00	Financial and Fiscal Affairs
	220204		MAINTENANCE SERVICES- GENERAL			
	22020401	70112	MAINTENANCE OF MOTOR VEHICLE/TRANSPORT EQUIPMENT	1,367,112.50	2,000,000.00	Financial and Fiscal Affairs
	22020402	70112	MAINTENANCE OF OFFICE FURNITURE	361,351.25	500,000.00	Financial and Fiscal Affairs
	22020403	70112	MAINTENANCE OF OFFICE BUILDING /RESIDENTIAL QUARTERS	200,000.00	500,000.00	Financial and Fiscal Affairs
	22020404	70112	MAINTENANCE OF OFFICE/IT EQUIPMENTS	225,751.50	500,000.00	Financial and Fiscal Affairs
	22020406	70112	OTHER MAINTENANCE SERVICES			Financial and Fiscal

			390,200.00	500,000.00	Affairs
220205		TRAINING -GENERAL			
					Financial and Fiscal
22020501	70112	LOCAL TRAINING	1,949,000.00	3,000,000.00	Affairs
					Financial and Fiscal
22020502	70112	INTERNATIONAL TRAINING	0.00	2,000,000.00	Affairs
220210		MISCELLANEOUS EXPENSES GENERAL			
					Financial and Fiscal
22021001	70112	REFRESHMENT & MEALS	345,000.00	500,000.00	Affairs
					Financial and Fiscal
22021007	70112	WELFARE PACKAGES	493,500.00	500,000.00	Affairs
					Financial and Fiscal
22021029	70112	OTHER EXPENSES	1,550,800.00	2,000,000.00	Affairs
					Financial and Fiscal
22021032	70112	FAIR, FESTIVAL, EXPO & SUMMIT	5,500,000.00	6,000,000.00	Affairs
		TOTAL OVERHEAD COST	49,423,683.73	60,000,000.00	
TOTAL		RECURRENT COST FOR CODE 012300100100	174,945,740.73	181,501,553.73	

NOTE NO.70B	Agency Code : 022000700100	Function Code	Agency Name: Office of the Accountant- General	Actual 2021	Budget 2021	Function
	Economic					
	Code					
	23		CAPITAL EXPENDITURE			
			PURCHASE OF FIXED ASSETS-			
	230101		GENERAL			

		PURCHASE OF OFFICE FURNITURE			Financial and Fisca
23010112	70112	AND FITTINGS	0.00	5,000,000.00	Affairs
		PURCHASE OF POWER GENERATING			Financial and Fisca
23010119	70112	SET	0.00	2,000,000.00	Affairs
		PURCHASE OF FIRE FIGHTING			Financial and Fisca
23010123	70112	EQUIPMENT	0.00	1,000,000.00	Affairs
					Financial and Fisc
23010128	70112	PURCHASE OF SECURITY EQUIPMENT	0.00	2,000,000.00	Affairs
					Financial and Fisc
23010146	70112	PURCHASE OF OTHER EQUIPMENTS	0.00	10,000,000.00	Affairs
230201		CONSTRUCTION/PROVISION OF FIXED ASSETS-GENERAL			
		CONSTRUCTION OF ICT			Financial and Fisca
23020127	70112	INFRASTRUCTURES	0.00	3,000,000.00	Affairs
230301		REHABILITATION/REPAIRS OF FIXED ASSETS- GENERAL			
		REHABILITATION/REPAIRS OF OFFICE			Financial and Fisc
23030121	70112	BUILDINGS	0.00	20,000,000.00	Affairs
230501		ACQUISITION OF NON TANGIBLE ASSETS			
					Financial and Fisc
23050102	70112	COMPUTER SOFTWARE ACQUISITION	0.00	5,000,000.00	Affairs
		SPECIAL PROJECTS AND			Financial and Fisc
23050109		ASSIGNMENTS	0.00	2,000,000.00	Affairs
TOTAL			0.00	50,000,000.00	

ECONOMIC SECTOR - CONTD

NOTE	Agency Code:	Function				
NO.71	022000800100	Code	Agency Name: Oyo State Internal Revenue	Actual 2021	Budget 2021	Function

Economic Code					
2		EXPENDITURE			
21	70112	PERSONNEL COST			
2101	70112	SALARIES AND WAGES			
21010	70112	SALARIES AND WAGES	121,912,376.02	124,163,281.00	
21010101		SALARY	121,912,376.02	124,163,281.00	FINANCIAL AND FISCAL AFFAIRS
2202		OVERHEAD COST			
220201	70112	TRAVEL&TRANSPORT-GENERAL			
22020102	70112	LOCAL TRAVEL & TRANSPORT: OTHERS	5,661,875.46	9,000,000.00	FINANCIAL AND FISCAL AFFAIRS
220202		UTILITIES-GENERAL			
22020201	70112	ELECTRICITY CHARGES		1,000,000.00	FINANCIAL AND FISCAL AFFAIRS
22020203	70112	INTERNET ACCESS CHARGES	2,000,000.00	3,000,000.00	FINANCIAL AND FISCAL AFFAIRS
220203	70112	MATERIAL & SUPPLY-GENERAL			
22020301	70112	OFFICE STATTIONERIES/COMPUTER CONSUMABLE	2,773,055.94	4,500,000.00	FINANCIAL AND FISCAL AFFAIRS
22020304	70112	PRINTING OF NON SECURITY DOCUMENTS	0.00	1,500,000.00	FINANCIAL AND FISCAL AFFAIRS
22020306	70112	PRINTING OF SECURITY DOCUMENTS	0.00	2,500,000.00	FINANCIAL AND FISCAL AFFAIRS
220204		MAINTENANCE OF SERVICES- GENERAL			
22020401	70112	MAINTENANCE OF MOTOR VEHICLE/TRANSPORT EQUIPMENT	1,700,000.00	2,000,000.00	FINANCIAL AND FISCAL AFFAIRS
22020402	70112	MAINTENANCE OF OFFICE FURNITURE	1,450,000.00	2,000,000.00	FINANCIAL AND FISCAL AFFAIRS
22020403	70112	MAINTENANCE OF OFFICE BUILDING/RESIDENTIAL QRTS	1,263,525.00	2,250,000.00	FINANCIAL AND FISCAL AFFAIRS
22020404	70112	MAINTENANCE OF OFFICE /IT	1,417,700.00		FINANCIAL AND

		EQUIPMENT		2,250,000.00	FISCAL AFFAIRS
220205		TRAINING-GENERAL			
			933,000.00		FINANCIAL AND
22020501	70112	LOCAL TRAINING	,,,,,,,,,,,,,,,,,,,,,,,,,,,,,,,,,,,,,,,	3,000,000.00	FISCAL AFFAIRS
			0.00		FINANCIAL AND
22020502	70112	INTERNATIONAL TRAINING		2,000,000.00	FISCAL AFFAIRS
220206		OTHER SERVICES-GENERAL			
	50110		0.00	1 000 000 00	FINANCIAL AND
22020602	70112	OFFICE RENT		1,000,000.00	FISCAL AFFAIRS
220207		CONSULTING & PROFESSIONAL			
220207		SERVICE-GENERAL			FINANCIAL AND
22020703	70112	LEGAL SERVICE	0.00	500,000.00	FINANCIAL AND
22020703	70112	CONSULTANCY SERVICES/FEES		500,000.00	TIDC/IL/III/III
		(CONNECTION OF TAX STATIONS	0.00		FINANCIAL AND
22020709	70112	WITH CENTRAL DATA CENTRE)		1,000,000.00	FISCAL AFFAIRS
		MISCELLANCEOUS EXPENSES			
220210		GENERAL			
					FINANCIAL AND
22021007	70112	WELFARE PACKAGES	163,000.00	500,000.00	FISCAL AFFAIRS
		MONITORING OF REVENUE	843,920.00		FINANCIAL AND
22021022	70112	(ENFORCEMENT)	043,720.00	1,000,000.00	FISCAL AFFAIRS
		OTHER EXPENSES			FINANCIAL AND
22021029	70112		76486818.00	105,000,000.00	FISCAL AFFAIRS
		PUBLIC ENLIGHTENMENT	0.00		FINANCIAL AND
22021030	70112	PROGRAMME	0.00	6,000,000.00	FISCAL AFFAIRS
		TOTAL	94,692,894.40	150,000,000.00	
		<b>RECURRENT COST FOR CODE:</b>	216,605,270.42	274,163,281.00	
TOTAL		022000800100			

NOTES TO THE GENERAL PURPOSE FINANCIAL STATEMENTS FOR THE YEAR ENDED 31ST DECEMBER, 2021 - CONTD DETAILS OF CAPITAL EXPENDITURE

	Agency Code: 022000800100	Function Code	Agency Name: Oyo State Internal Revenue	Actual 2021	Budget 2021	Function
NOTE NO.71B	Economic Code					
	23		CAPITAL EXPENDITURE			
	230101		PURCHASE OF FIXED ASSETS- GENERAL			
	23010104	70112	Purchase of Motor Cycles	0.00	2,100,000.00	FINANCIAL AND FISCAL AFFAIRS
	23010105	70112	Purchase of Motor Vehicles	31,045,999.99	32,500,000.00	FINANCIAL AND FISCAL AFFAIRS
	23010106	70112	Purchase of Vans	0.00	28,200,000.00	FINANCIAL AND FISCAL AFFAIRS
	23010108	70112	Purchase of Bus	0.00	25,100,000.00	FINANCIAL AND FISCAL AFFAIRS
	23010112	70112	Purchase of Furnitures & Fittings	0.00	5,000,000.00	FINANCIAL AND FISCAL AFFAIRS
	23010115	70112	Purchase of Photocopying Machines	0.00	1,500,000.00	FINANCIAL AND FISCAL AFFAIRS
	23010119	70112	Purchase of Power Generating Set	0.00	3,600,000.00	FINANCIAL AND FISCAL AFFAIRS
	23010128	70112	Purchase of Security Equipments	0.00	1,000,000.00	FINANCIAL AND FISCAL AFFAIRS
	23010146	70112	Purchase of Other Equipments	0.00	1,000,000.00	FINANCIAL AND FISCAL AFFAIRS
	23030121	70112	Rehabilitation/ Repair of Office Buildings	0.00	25,000,000.00	FINANCIAL AND FISCAL AFFAIRS
	TOTAL	701120		31,045,999.99	125,000,000.00	-

### NOTES TO THE GENERAL PURPOSE FINANCIAL STATEMENTS FOR THE YEAR ENDED 31ST DECEMBER, 2021 - CONTD ECONOMIC SECTOR - CONTD

NOTE NO.72	Agency Code: 022200100100	Function Code	Agency Name: Ministry of Trade, Investments and Cooperatives	Actual 2021	Budget 2021	Function
L	Economic Code				Duugov 2021	
	21		PERSONNEL COST			
	2101		SALARY			
	210101		SALARIES AND WAGES			
	21010101	70411	SALARY	119,283,525.53	127,520,587.89	GENERAL ECONOMIC AND COMMERCIAL AFFAIRS
	SUB - TOTAL			119,283,525.53	127,520,587.89	
	2202		OVERHEAD COST			
	220201		TRAVEL & TRANSPORT- GENERAL			
	22020102	70411	LOCAL TRAVEL & TRANSPORT : OTHERS	7,874,351.18	7,750,000.00	GENERAL ECONOMIC AND COMMERCIAL AFFAIRS
	220202		UTILITIES - GENERAL			
	22020202	70411	TELEPHONE CHARGES	54,000.00	100,000.00	GENERAL ECONOMIC AND COMMERCIAL AFFAIRS
	220203		MATERIALS & SUPPLIES - GENERAL			
	22020301	70411	OFFICE STATIONERIES/COMPUTER CONSUMABLES	728,747.00	1,500,000.00	GENERAL ECONOMIC AND COMMERCIAL AFFAIRS
	22020304	70411	MAGAZINES & PERIODICALS	0.00	250,000.00	GENERAL ECONOMIC AND COMMERCIAL AFFAIRS
	22020305	70411	PRINTING OF NON-SECURITY DOCUMENTS	36,000.00	500,000.00	GENERAL ECONOMIC AND COMMERCIAL AFFAIRS
	220204		MAINTENANCE SERVICES - GENERAL			
	22020401	70411	MAINTENANCE OF MOTOR VEHICLE/TRANSPORT EQUIPMENT	120,000.00	1,000,000.00	GENERAL ECONOMIC AND COMMERCIAL AFFAIRS
	22020402	70411	MAINTENANCE OF OFFICE FURNITURE	232,537.50	500,000.00	GENERAL ECONOMIC AND COMMERCIAL AFFAIRS

22020403	70411	MAINTENANCE OF OFFICE BUILDING/ RESIDENTIAL QUARTERS	0.00	500,000.00	GENERAL ECONOMIC AND COMMERCIAL AFFAIRS
220205		TRAINING - GENERAL			
22020501	70411	LOCAL TRAINING	1,895,900.00	3,750,000.00	GENERAL ECONOMIC AND COMMERCIAL AFFAIRS
22020502	70411	INTERNATIONAL TRAINING	0.00	0.00	GENERAL ECONOMIC AND COMMERCIAL AFFAIRS
220206		OTHER SERVICES - GENERAL			
22020601	70411	SECURITY SERVICES	0.00	250,000.00	GENERAL ECONOMIC AND COMMERCIAL AFFAIRS
22020605	70411	CLEANING & FUMIGATION SERVICES	0.00	800,000.00	GENERAL ECONOMIC AND COMMERCIAL AFFAIRS
220208		FUEL & LUBRICANTS - GENERAL			
22020803	70411	PLANT/GENERATOR FUEL COST	135,000.00	750,000.00	GENERAL ECONOMIC AND COMMERCIAL AFFAIRS
220210		MISCELLANEOUS EXPENSES - GENERAL			
22021001	70411	REFRESHMENT & MEALS	90,000.00	500,000.00	GENERAL ECONOMIC AND COMMERCIAL AFFAIRS
22021002	70411	HONORARIUM & ALLOWANCE	300,000.00	1,200,000.00	GENERAL ECONOMIC AND COMMERCIAL AFFAIRS
22021003	70411	PUBLICITY AND ADVERTISEMENTS	120,000.00	1,000,000.00	GENERAL ECONOMIC AND COMMERCIAL AFFAIRS
22021007	70411	WELFARE PACKAGES	0.00	1,500,000.00	GENERAL ECONOMIC AND COMMERCIAL AFFAIRS
22021008	70411	SUBSCRIPTION TO PROFESSIONAL BODIES	0.00	250,000.00	GENERAL ECONOMIC AND COMMERCIAL AFFAIRS
22021021	70411	SPECIAL DAYS/ CELEBRATIONS	0.00	1,250,000.00	GENERAL ECONOMIC AND COMMERCIAL AFFAIRS
22021022	70411	PLANNING, MONITORING & EVALUATION	0.00	1,250,000.00	GENERAL ECONOMIC AND COMMERCIAL AFFAIRS

22021030	70411	PUBLIC ENLIGHTENMENT PROGRAMME	390,000.00	1,300,000.00	GENERAL ECONOMIC AND COMMERCIAL AFFAIRS
 	,,,,,,,,,,,,,,,,,,,,,,,,,,,,,,,,,,,,,,,			1,000,000100	GENERAL ECONOMIC
22021032	70411	FAIR, FESTIVAL, EXPO AND SUMMIT	0.00	4,100,000.00	AND COMMERCIAL AFFAIRS
		TOTAL OVERHEAD COST	11,976,535.68	30,000,000.00	
		<b>RECURRENT COST FOR CODE:</b>			
TOTAL		022200100100	131,260,061.21	157,520,587.89	
TOTAL		022200100100	131,260,061.21	157,520,587.89	

NOTE NO.72B	Agency Code: 022200100100	Function Code	Agency Name:Ministry of Trade, Investment and Cooperatives	Actual 2021	Budget 2021	Function
	Economic Code					
	23		CAPITAL EXPENDITURE			
	230101		PURCHASE OF FIXED ASSETS - GENERAL			
	23010104	70411	PURCHASE OF MOTOR CYCLES	0.00	750,000.00	GENERAL ECONOMIC AND COMMERCIAL AFFAIRS
	23010105	70411	PURCHASE OF MOTOR VEHICLES	0.00	15,750,000.00	GENERAL ECONOMIC AND COMMERCIAL AFFAIRS
	23010112	70411	PURCHASE OF OFFICE FURNITURE AND FITTINGS	193,500.00	2,000,000.00	GENERAL ECONOMIC AND COMMERCIAL AFFAIRS
	23010113	70411	PURCHASE OF COMPUTERS	0.00	500,000.00	GENERAL ECONOMIC AND COMMERCIAL AFFAIRS
	230201		CONSTRUCTION/PROVISION OF FIXED ASSETS - GENERAL			
	23020118	70411	CONSTRUCTION/PROVISION OF INFRASTRUCTURE	28,777,750.00	34,000,000.00	GENERAL ECONOMIC AND COMMERCIAL AFFAIRS
	230301		REHABILITATION/REPAIRS OF FIXED ASSET - GENERAL			

23030121	70411	REHABILITATION/REPAIRS OF OFFICE BUILDINGS	0.00	2,000,000.00	GENERAL ECONOMIC AND COMMERCIAL AFFAIRS
23030124	70411	REHABILITATION/REPAIRS - MARKETS/PARKS	18,671,209.81	39,500,000.00	GENERAL ECONOMIC AND COMMERCIAL AFFAIRS
230501		ACQUISITION OF NON-TANGIBLE ASSETS			
23050109	70411	SPECIAL PROJECTS & ASSIGNMENTS	0.00	22,500,000.00	GENERAL ECONOMIC AND COMMERCIAL AFFAIRS
23050113	70411	LAND PREPARATION/FENCING	0.00	3,000,000.00	GENERAL ECONOMIC AND COMMERCIAL AFFAIRS
23050116	70411	MICRO CREDIT SCHEME OR (COOPERATIVE WEALTH CREATION LOAN SCHEME)	0.00	30,000,000.00	GENERAL ECONOMIC AND COMMERCIAL AFFAIRS
TOTAL	7,0411		47,642,459.81	150,000,000.00	AITAIKS

**ECONOMIC SECTOR - CONTD** 

NOTE NO.73	Agency Code: 023600400100	Function Code	Agency Name: Council for Arts and Culture	Actual 2021	Budget 2021	Function
-	Economic					
	Code					
	21		PERSONNEL COST			
	2101		SALARY			
	210101		SALARIES AND WAGES			
	21010101	70821	SALARY	45,917,885.42	58,406,180.42	Cultural Services
				45,917,885.42		
	Sub-Total				58,406,180.42	
	2202		OVERHEAD COST			
	220201		TRAVEL & TRANSPORT - GENERAL			
	22020102	70821	LOCAL TRAVEL & TRANSPORT:			Cultural Services

		OTHERS	2,673,091.94	3,500,000.00	
220202		UTILITIES - GENERAL			
22020201	70821	ELECTRICITY CHARGES	100,000.00	300,000.00	Cultural Services
22020301	70821	OFFICE STATIONERIES / COMPUTER CONSUMABLES	943,256.90	1,000,000.00	Cultural Services
220204		MAINTENANCE SERVICES- GENERAL			
22020406	70821	OTHER MAINTENANCE SERVICES	390,748.75	500,000.00	Cultural Services
220206		OTHER SERVICES- GENERAL			
22020605	70821	CLEANING AND FUMIGATION SERVICES	576,530.25	600,000.00	Cultural Services
220208		FUEL & LUBRICANT-GENERAL			
22020803	70821	PLANT/ GENERATOR FUEL COST	370,000.00	400,000.00	Cultural Services
220210		MISCELLANEOUS EXPENSES GENERAL			
22021001	70821	REFRESHMENT & MEALS	100,000.00	300,000.00	Cultural Services
22021002	70821	HONOURARIUM AND SITTING ALLOWANCE	310,000.00	500,000.00	Cultural Services
22021032	70821	FAIR, FESTIVAL EXPO AND SUMMIT	595,000.00	5,500,000.00	Cultural Services
22021033	70821	CONTINGENCIES- OTHER RECURRENT COSTS	357,375.00	400,000.00	Cultural Services
		TOTAL OVERHEAD COST	6,416,002.84	13,000,000.00	
TOTAL		RECURRENT COST FOR CODE: 023600400100	52,333,888.26	71,406,180.42	

DETAILS OF	F CAPITAL	EXPENDITURE
------------	-----------	-------------

NOTE NO.73B	Agency Code: 023600400100	Function Code	Agency Name: Council for Arts and Culture	Actual 2021	Budget 2021	Function
	Economic Code	Cout		Actual 2021	Duuget 2021	runction
	23		CAPITAL EXPENDITURE			
	230101		PURCHASE OF FIXED ASSETS - GENERAL			
	23010104	70821	PURCHASE OF MOTOR CYCLES	0.00	500,000.00	Cultural Services
	23010105	70821	PURCHASE OF MOTOR VEHICLES	0.00	10,000,000.00	Cultural Services
	23010112	70821	PURCHASE OF OFFICE FURNITURE AND FITTINGS	0.00	2,000,000.00	Cultural Services
	23010114	70821	PURCHASE OF COMPUTER PRINTERS	0.00	500,000.00	Cultural Services
	23010118	70821	PURCHASE OF SCANNERS	0.00	500,000.00	Cultural Services
	23010144	70821	PURCHASE OF ELECTRONICS/OTHER EQUIPMENTS	0.00	1,000,000.00	Cultural Services
	23010145	70821	PURCHASE OF PROJECTORS	0.00	300,000.00	Cultural Services
	23010146	70821	PURCHASE OF OTHER EQUIPMENTS	1,167,165.00	10,000,000.00	Cultural Services
	230301		REHABILITATION / REPAIRS OF FIXED ASSETS - GENERAL			
	23030102	70821	REHABILITATION / REPAIRS - ELECTRICITY	0.00	1,500,000.00	Cultural Services
	23030121	70821	REHABILITATION / REPAIRS OF OFFICE BUILDINGS	808,689.15	8,000,000.00	Cultural Services
	230501		ACQUISITION OF NON-TANGIBLE ASSET- GENERAL			
	23050109	70821	SPECIAL PROJECTS/ASSIGNMENT	0.00	5,700,000.00	Cultural Services

		1,975,854.1	5
	Total		40,000,000.00
-		NOTES TO THE CENERAL DURDORE FINANCIAL STATE	

**ECONOMIC SECTOR-CONTD** 

NOTE NO.74	Agency Code: 023400100100	Function Code	Agency Name: Ministry of Public Works and Transportion	Actual 2021	Budget 2021	Function
	Economic Code					
	21		PERSONNEL COST			
	2101		SALARY			
	210101		SALARIES AND WAGES			
	21010101	70411	SALARY	517,875,868.70	414,351,221.24	General Economic and Commercial Affairs
	Sub -Total			517,875,868.70	414,351,221.24	
	2202		OVERHEAD COST			
	220201		TRAVEL & TRANSPORT - GENERAL			
	22020101	70411	LOCAL TRAVEL & TRANSPORT: TRAINING	0.00	2,000,000.00	General Economic and Commercial Affairs
	22020102	70411	LOCAL TRAVEL & TRANSPORT: OTHERS	28,279,679.17	34,500,000.00	General Economic and Commercial Affairs
	220203	70411	MATERIALS & SUPPLIES-GENERAL			
	23020301	70411	OFFICE STATIONERIES/COMPUTER CONSUMABLES	3,756,260.00	13,500,000.00	General Economic and Commercial Affairs
	23020303	70411	NEWS PAPER	0.00	500,000.00	General Economic and Commercial Affairs
	22020304	70411	MAGAZINES AND PERIODICALS	0.00	500,000.00	General Economic and Commercial Affairs
	23020305	70411	PRINTING OF NON SECURITY DOCUMENTS	0.00	3,000,000.00	General Economic and Commercial Affairs
	22020306	70411	PRINTING OF SECURITY DOCUMENT	0.00	4,500,000.00	General Economic and Commercial Affairs

	22020200	70411	UNIFORM & OTHER CLOTHING	0.00	10,000,000,00	General Economic and
	22020309	70411	UNIFORM & OTHER CLOTHING	0.00	10,000,000.00	Commercial Affairs
	220204		MAINTENANCE SERVICES - GENERAL			
			MAINTENANCE OF MOTOR VEHICLE			General Economic and
	22020401	70411	/TRANSPORT EQUIPMENT	4,818,307.65	10,000,000.00	Commercial Affairs
	22020402	70411	MAINTENANCE OF OFFICE FURNITURE	172,000.00	3,000,000.00	General Economic and Commercial Affairs
			MAINTENANCE OF OFFICE			General Economic and
	22020403	70411	BUILDINGS/RESIDENTIAL QUARTERS	900,326.25	2,000,000.00	Commercial Affairs
	22020404	70411	MAINTENANCE OF OFFICE /I.T. EQUIPMENT	75,000.00	3,000,000.00	General Economic and Commercial Affairs
	22020101		MAINTENANCE OF	72,000.00	3,000,000.00	General Economic and
	22020405	70411	PLANTS/GENERATORS	198,875.00	2,500,000.00	Commercial Affairs
	22020406	70411		2 072 (29 00	2 000 000 00	General Economic and
	22020406	70411	OTHER MAINTENANCE SERVICES	2,972,628.00	3,000,000.00	Commercial Affairs
	220205		TRAINNING-GENERAL			
	22020501	70411	LOCAL TRAINING	1,919,400.00	5,000,000.00	General Economic and Commercial Affairs
				1,,,,,,,,,,,,,,,,,,,,,,,,,,,,,,,,,,,,,,	2,000,000,000	General Economic and
	22020502	70411	INTERNATIONAL TRAINING	0.00	10,000,000.00	Commercial Affairs
	220208	70411	FUEL & LUBRICANTS-GENERAL			
	22020802	70411	OTHED TRANSPORT FOURMENT COST	0.00	1 000 000 00	General Economic and
	22020802	70411	OTHER TRANSPORT EQUIPMENT COST	0.00	1,000,000.00	Commercial Affairs
	22020803	70411	PLANT/GENERATOR FUEL COST	0.00	2,000,000.00	General Economic and Commercial Affairs
			MISCELLANEOUS EXPENSES			General Economic and
	220210		GENERAL			Commercial Affairs
						General Economic and
	22021001	70411	REFRESHMENT & MEALS	180,000.00	500,000.00	<b>Commercial Affairs</b>
	22021002	70411	DUDI KUTY & ADVEDTICE ADVEC	0.00	2 000 000 00	General Economic and
	22021003	70411	PUBLICITY & ADVERTISEMENTS	0.00	2,000,000.00	Commercial Affairs
	22021007	70411	WELFARE PACKAGES	0.00	1,500,000.00	General Economic and Commercial Affairs
	22021008	70411	SUBCRIPTION TO PROFESSIONAL	3,500,000.00		General Economic and

		BODIES		11,000,000.00	Commercial Affairs
22021021	70411	SPECIAL DAYS/CELEBRATIONS	0.00	500,000.00	General Economic and Commercial Affairs
22021022	70411	PLANNING, MONITORING AND EVALUATION	240,540.00	8,500,000.00	General Economic and Commercial Affairs
22021029	70411	OTHER EXPENSES	2,000,000.00	5,000,000.00	General Economic and Commercial Affairs
22021030	70411	PUBLIC ENLIGHTMENT PROGRAMME	0.00	1,000,000.00	General Economic and Commercial Affairs
		TOTAL OVERHEAD COST	49,013,016.07	140,000,000.00	
TOTAL		RECURRENT COST FOR CODE:032400100100	566,888,884.77	554,351,221.24	

NOTE NO.74B	Agency Code: 023400100100	Function Code	Agency Name: Ministry of Public Works and Transportion	Actual 2021	Budget 2021	Function
NOTE NO.74B	Economic Code					
	23		CAPITAL EXPENDITURE			
			PURCHASE OF FIXED ASSETS-			
	230101		GENERAL			
						General Economic
						and Commercial
	23010104	70411	PURCHASE OF MOTOR CYCLES	0.00	600,000.00	Affairs
						General Economic
						and Commercial
	23010105	70411	PURCHASE OF MOTOR VEHICLES	0.00	213,250,000.00	Affairs
						General Economic
			PURCHASE OF OFFICE FUNITURE &			and Commercial
	23010112	70411	FITTINGS	0.00	11,000,000.00	Affairs
	23010113	70411	PURCHASE OF COMPUTER	0.00	400,000.00	General Economic

					and Commercial Affairs
					General Economic
					and Commercial
23010114	70411	PURCHASE OF COMPUTER PRINTER	1,108,320.00	2,800,000.00	Affairs
 					General Economic
		PURCHASE OF POWER GENERATING			and Commercial
23010119	70411	SET	0.00	3,400,000.00	Affairs
					General Economic
		PURCHASE OF FIRE FIGHTING			and Commercial
23010123	70411	EQUIPMENTS	0.00	500,000.00	Affairs
					General Economic
		PURCHASE OF AGRICULTURE			and Commercial
23010127	70411	EQUIPMENT	0.00	500,000.00	Affairs
					General Economic
22010120	50411		0.00	<b>5</b> 00,000,00	and Commercial
23010128	70411	PURCHASE SECURITY EQUIPMENT	0.00	500,000.00	Affairs
					General Economic
22010122	70411	PURCHASSE OF SUREVEYING	0.00	2 000 000 00	and Commercial Affairs
 23010133	/0411	EQUIPMENT	0.00	2,000,000.00	General Economic
		PURCHASE OF NET WORKING			and Commercial
23010142	70411	DEVICE/PERIPHERALS	0.00	2,500,000.00	Affairs
 25010142	70411		0.00	2,500,000.00	General Economic
					and Commercial
23010143	70411	PURCHASE OF CAMERAS	0.00	100,000,000.00	Affairs
		PURCHASE OF			General Economic
		ELECTRONICS/ELECTRICAL			and Commercial
23010144	70411	EQUIPMENTS	0.00	104,400,000.00	Affairs
					General Economic
					and Commercial
23010145	70411	PURCHASE OF PROJECTOR	0.00	400,000.00	Affairs
					General Economic
					and Commercial
23010146	70411	PURCHASE OF OTHER EQUIPMENTS	0.00	41,200,000.00	Affairs

230201		CONSTRUCTION/PROVISIONS OF FIXED ASSET &-GENERAL			
230201		FIAED ASSET &-GENERAL			General Economic
		CONSTRUCTION/PROVISION OF			and Commercial
23020101	70411	OFFICE BUILDINGS	0.00	75,000,000.00	Affairs
					General Economic
		CONSTRUCTION/PROVISION OF			and Commercial
 23020104	70411	HOUSING	0.00	10,000,000.00	Affairs
					General Economic
23020114	70411	CONSTRUCTION/PROVISION OF ROADS	24 994 910 502 92	75 419 925 000 00	and Commercial
23020114	/0411	ROADS	34,884,819,593.83	75,418,825,000.00	Affairs General Economic
		CONSTRUCTION/PROVISION OF ROAD			and Commercial
23020128	70411	SIGNS & FURNITURE	0.00	27,225,000.00	Affairs
23020120	70111		0.00	27,223,000.00	General Economic
		CONSTRUCTION OF OFFICE			and Commercial
23020101	70411	BUILDINGS	0.00	25,000,000.00	Affairs
		<b>REHABILITATION/REPAIRS OF</b>			
230301		FIXED ASSETS-GENERAL			
					General Economic
					and Commercial
 23030103	70411	REHABILITATION/REPAIRS - HOUSING	0.00	5,000,000.00	Affairs
					General Economic
23030113	70411	REHABILITATION/REPAIRS - ROADS	210 020 407 08	250,000,000.00	and Commercial Affairs
 23030115	/0411	KEHABILITATION/REPAIRS - ROADS	210,029,497.98	250,000,000.00	General Economic
		REHABILITATION/REPAIRS OF OFFICE			and Commercial
23030121	70411	BUILDINGS	14,456,627.88	40,000,000.00	Affairs
23030121	70111		11,100,027.00	10,000,000.00	General Economic
		<b>REHABILITATION/REPAIRS</b> -			and Commercial
23030124	70411	MARKETS/PARKS	8,030,134,248.27	9,650,000,000.00	Affairs
230501		ACQUISITION OF NON TANGIBLE ASSESTS			
					General Economic
23050102	70411	COMPUTER SORTWARE ACQUISITION	0.00	1,500,000.00	and Commercial

						Affairs
Ī						General Economic
						and Commercial
	23050119	70411	CONTINGENCIES-CAPITAL	180,600.00	14,000,000.00	Affairs
ſ	TOTAL			43,140,728,887.96	86,000,000,000.00	
Ī						

### **ECONOMIC SECTOR-CONTD**

NOTE NO.74Ci	Agency Code: 0023400400100	Function Code	Agency Name: Oyo State Road Maintenance Agency	Actual 2021	Budget 2021	Function
	2202		OVERHEAD COST			
	220201		TRAVEL & TRANSPORT - GENERAL			
	22020102	70411	LOCAL TRAVEL & TRANSPORT: OTHERS	1,272,500.00	1,500,000.00	General Economic and Commercial Affairs
	220202		UTILITIES - GENERAL			
	22020203	70411	INTERNET ACCESS CHARGES	90,750.00	220,000.00	General Economic and Commercial Affairs
	220203		MATERIAL & SUPPLY - GENERAL			
	22020301	70411	OFFICE STATIONERIES/COMPUTER CONSUMABLES	374,692.00	740,000.00	General Economic and Commercial Affairs
	22020305	70411	PRINTING OF NON-SECURITY DOCUMENT	378,937.50	500,000.00	General Economic and Commercial Affairs
	22020309	70411	UNIFORM & OTHER CLOTHINGS	0.00	1,200,000.00	General Economic and Commercial Affairs
	220204		MAINTENANCE SERVICES - GENERAL			
	22020401	70411	MAINTENANCE OF MOTOR VEHICLE/			General Economic

		TRANSPORT EQUIPMENT	373,394.80	750,000.00	and Commercial Affairs
22020402	70411	MAINTENANCE OF OFFICE FURNITURE	187,050.00	200,000.00	General Economic and Commercial Affairs
22020403	70411	MAINTENANCE OF OFFICE BUILDING/RESIDENTIAL QUARTER	275,000.00	50,500,000.00	General Economic and Commercial Affairs
22020404	70411	MAINTENANCE OF OFFICE/IT EQUIPMENT	181,572.50	200,000.00	General Economic and Commercial Affairs
22020405	70411	MAINTENANCE OF PLANTS & GENERATORS	0.00	500,000.00	General Economic and Commercial Affairs
220206		OTHER SERVICES - GENERAL			
22020601	70411	SECURITY SERVICES	0.00	1,440,000.00	General Economic and Commercial Affairs
22020605	70411	CLEANING AND FUMIGATION SERVICE	0.00	300,000.00	General Economic and Commercial Affairs
220208		FUEL & LUBRICANT - GENERAL			
22020801	70411	MOTOR VEHICLE COST	118,250.00	200,000.00	General Economic and Commercial Affairs
22020803	70411	PLANT/GENERATOR FUEL COST	0.00	250,000.00	General Economic and Commercial Affairs
220210		MISCELLANEOUS EXPENSES GENERAL			
22021002	70411	HONORARIUM & SITTING ALLOWANCE	0.00	500,000.00	General Economic and Commercial Affairs
22021002	70411	SUBCRIPTION TO PROFESSIONAL		200,000.00	General Economic

	BODIES	934,000.00	1,000,000.00	and Commercial Affairs
	TOTAL OVERHEAD COST	4,186,146.80	60,000,000.00	
TOTAL	RECURRENT COST FOR CODE: 0023400400100	4,186,146.80	60,000,000.00	

	Agency Code: 0023400400100	Function Code	Agency Name: Oyo State Road Maintenance Agency	Actual 2021	Budget 2021	Function
NOTE					2	
NO.74Cii	Economic Code					
	23		CAPITAL EXPENDITURE			
	230101		PURCHASE OF FIXED ASSETS - GENERAL			
				0.00		General Economic
					140,000,000.00	and Commercial
	23010105	70411	PURCHASE OF MOTOR VEHICLES			Affairs
				0.00		General Economic
			PURCHASE OF OFFICE FURNITURE		4,000,000.00	and Commercial
	23010112	70411	AND FITTINGS			Affairs
				0.00		General Economic
					2,500,000.00	and Commercial
	23010113	70411	PURCHASE OF COMPUTERS			Affairs
				0.00		General Economic
			PURCHASE OF POWER GENERATING		500,000.00	and Commercial
	23010119	70411	SETS			Affairs
				0.00	1 000 000 00	General Economic
			PURCHASE OF FIRE FIGHTING		1,000,000.00	and Commercial
	23010123	70411	EQUIPMENTS			Affairs
				0.00		General Economic
	23010145	70411	PURCHASE OF PROJECTORS		2,000,000.00	and Commercial

					Affairs
			0.00		General Economic
				1,000,000,000.00	and Commercial
23010146	70411	PURCHASE OF OTHER EQUIPMENT			Affairs
					General Economic
		<b>REHABILITATION / REPAIRS OF</b>			and Commercial
230301		FIXED ASSETS - GENERAL			Affairs
			0.00		General Economic
		<b>REHABILITATION / REPAIRS OF</b>		100,000,000.00	and Commercial
23030101	70411	<b>RESIDENTIAL/ OFFICE BUILDING</b>			Affairs
			137,500,000.00		General Economic
				2,200,000,000.00	and Commercial
23030113	70411	<b>REHABILITATION/REPAIRS - ROADS</b>			Affairs
			137,500,000.00		
TOTAL				3,450,000,000.00	

### ECONOMIC SECTOR-CONTD

	Agency Code: 026000100100	Function Code	Agency Name: Ministry of Lands, Housing & Urban Development	Actual 2021	Budget 2021	Function
NOTE NO.75	Economic Code					
	21		PERSONNEL COST			
	2101		SALARY			
	210101		SALARIES & WAGES			
	21010101		SALARY	476,757,310.12	504,351,221.24	
	Sub-Total			476,757,310.12	504,351,221.24	
	22020102	70611	LOCAL TRAVEL & TRANSPORT: OTHERS	16,056,000.00	16,112,500.00	Housing Development
	220202		UTILITIES - GENERAL			

						Housing
	22020201	70611	ELECTRICITY CHARGES	0.00	157,500.00	Development
						Housing
	22020202	70611	TELEPHONE CHARGES	0.00	100,000.00	Development
	22020203	70611	INTERNET ACCESS CHARGES	0.00	0.00	
	220203		MATERIALS & SUPPLIES - GENERAL			
			OFFICE STATIONERIES/COMPUTER			Housing
	22020301	70611	CUNSUMABLES	1,842,789.50	2,000,000.00	Development
						Housing
-	22020303	70611	NEWSPAPERS	180,000.00	200,000.00	Development
			PRINTING OF NON-SECURITY			** ! 5 !
	22020305	70611	DOCUMENTS	1,243,390.00	1,250,000.00	Housing Development
	220204		MAINTENANCE SERVICES -			
	220204		GENERAL MAINTENANCE OF MOTOR			
	22020401	70611	VEHICLE/TRANSPORT EQUIPMENT	1,855,000.00	2,000,000.00	Housing Development
	22020401	/0011	VEHICLE/TRANSPORT EQUIPMENT	1,855,000.00	2,000,000.00	Housing
	22020402	70611	MAINTENANCE OF OFFICE FURNITURE	0.00	1,500,000.00	Development
	22020402	70011		0.00	1,500,000.00	Housing
	22020405	70611	OTHER MAINTAINANCE SERVICES	1,984,955.00	2,180,000.00	Development
	220205		TRAINING - GENERAL			•
						Housing
	22020501	70611	LOCAL TRAINING	500,000.00	3,000,000.00	Development
	22020502	70611	INTERNATIONAL TRAINNING	0.00	500,000.00	Housing Development
	220206		<b>OTHER SERVICES - GENERAL</b>			
-						Housing
	22020605	70611	<b>CLEANING &amp; FUMIGATION SERVICES</b>	460,878.00	575,000.00	Development
			CONSULTING & PROFESSIONAL			
	220207		SERVICES - GENERAL			
						Housing
-	22020709	70611	LEGAL SERVICE	0.00	650,000.00	Development
	22020709	70611	CONSULTANCY SERVICES/FEES	0.00	1,250,000.00	Housing Development
	220210		MISCELLANEOUS EXPENSES			

		GENERAL			
22021001	70611	<b>REFRESHMENT &amp; MEALS</b>	0.00	975,000.00	Housing Development
22021003	70611	PUBLICITY AND ADVERTISEMENTS	2,670,880.00	2,800,000.00	Housing Development
22021007	70611	WELFARE PACKAGES	505,000.00	1,300,000.00	Housing Development
22021022	70611	PLANNING, MONITORING & EVALUATION	1,405,000.00	1,500,000.00	Housing Development
22021023	70611	RESEARCH & DOCUMENTATION	0.00	450,000.00	Housing Development
22021029	70611	OTHER EXPENSES	1,488,750.00	1,500,000.00	Housing Development
		TOTAL OVERHEAD COST	30,192,642.50	40,000,000.00	
TOTAL		RECURRENT COST FOR CODE 026000100100	506,949,952.62	544,351,221.24	

NOTES TO THE GENERAL PURPOSE FINANCIAL STATEMENTS FOR THE YEAR ENDED 31ST DECEMBER, 2021 - CONTD DETAILS OF CAPITAL EXPENDITURE

	Agency Code: 026000100100	Function Code	Agency Name: Ministry of Lands, Housing & Urban Development	Actual 2021	Budget 2021	Function
NOTE NO.75B	Economic Code					
	23		CAPITAL EXPENDITURE			
	230101		PURCHASE OF FIXED ASSETS- GENERAL			
	23010101	70611	PURCHASE /ACQUISITION OF LAND	0.00	180,000,000.00	Housing Development
	23010105	70611	PURCHASE OF MOTOR VEHICLES	0.00	9,250,000.00	Housing Development
			PURCHASE OF OFFICE FURNITURE AND			Housing
	23010112	70611	FITTINGS	0.00	500,000.00	Development

					Housing
23010113	70611	PURCHASE OF COMPUTERS	173,075.00	500,000.00	Development
					Housing
23010118	70611	PURCHASE OF SCANNERS	199,950.00	250,000.00	Development
22010110	70(11		0.00	1 000 000 00	Housing
 23010119	70611	PURCHASE OF POWER GENERATING SET	0.00	1,000,000.00	Development
		PURCHASE OF FIRE FIGHTING			Housing
 23010123	70611	EQUIPMENT	99,333.00	100,000.00	Development
		PURCHASE OF COMPUTER STORAGE			Housing
23010141	70611	DEVICES	0.00	100,000.00	Development
			0.00	100 000 00	Housing
23010142	70611	PURCHASE OF NETWORKING DEVICE	0.00	100,000.00	Development
23010146	70611	PURCHASE OF OTHER EQUIPMENTS	0.00	500,000.00	Housing
23010140	/0011	CONSTRUCTION/PROVISION OF FIXED	0.00		Development
220201		ASSETS - GENERAL			
 230201				6 000 000 00	
22020101	70(11	CONSTRUCTION/PROVISION OF OFFICE	0.00	6,000,000.00	Housing
 23020101	70611	BUILDINGS	0.00	2 000 000 00	Development
		CONSTRUCTION/PROVISION OF	0.00	2,000,000.00	Housing
 23020111	70611	LIBRARIES	0.00		Development
		CONSTRUCTION/PROVISION OF		95,000,000.00	Housing
23020118	70611	INFRASTRUCTURE	380,000.00		Development
		CONSTRUCTION OF ICT		1,500,000.00	Housing
23020127	70611	INFRASTRUCTURES	0.00		Development
		<b>REHABILITATION/REPAIR OF FIXED</b>			
230301		ASSETS - GENERAL			
		REHABILITATION/REPAIRS -			Housing
23030118	70611	RECREATIONAL FACILITIES	0.00	100,000.00	Development
		REHABILITATION/REPAIRS OF OFFICE			Housing
23030121	70611	BUILDINGS	326,370.00	500,000.00	Development
				·	Housing
23030127	70611	REHABILITATION/REPAIRS - ICT	0.00	1,000,000.00	Development

		INFRASTRUCTURES			
		PRESERVATION OF THE ENVIRONMENT -			
230401		GENERAL			
		PREPARATION / EXECUTION OF MASTER			Housing
23040107	70611	& REGIONAL PLANS	0.00	10,000,000.00	Development
230501		ACQUISITION OF NON TANGIBLE ASSETS			
				231,600,000.00	Housing
23050109	70611	SPECIAL PROJECTS AND ASSIGNMENTS	25,038,000.00		Development
TOTAL			26,216,728.00	540,000,000.00	
		· · · ·			

### **ECONOMIC SECTOR: CONTD**

	Agency Code: 023400200100	Function Code	Agency Name: Office of the Surveyor- Genaral	Actual 2021	Budget 2021	Function
NOTE NO.76	Economic Code					
	21		PERSONNEL COST			
	2101		SALARY			
	210101		SALARIES AND WAGES			
	21010101	70611	SALARY	42,687,099.40	41,647,777.59	Housing Development
	Sub-Total			42,687,099.40	41,647,777.59	
	2202		OVER HEAD COST			
	220201		TRAVEL & TRANSPORT-GENERAL			
	22020102	70611	LOCAL TRAVEL AND TRANSPORT: OTHERS	1,975,470.60	2,000,000.00	Housing Development
	22020103	70611	INTERNATIONAL TRAVEL& TRANSPORT: TRAINING	1,650,000.00	2,000,000.00	Housing Development
	220202		UTILITIES-GENERAL			

					Housing
 22020201	70611	ELECTRICITY CHARGES	100,000.00	100,000.00	Development
22020202	70614		100.000.00	100,000,00	Housing
 22020203	70611	INTERNET ACCESS CHARGES	100,000.00	100,000.00	Development
 220203		MATERIALS AND SUPPLY-GENERAL			
22020201	70614	OFFICE STATIONERIES/COMPUTER	001 000 00	1 000 000 00	Housing
 22020301	70611	CONSUMABLES	881,220.00	1,000,000.00	Development
 220204		MAINTENANCE OF SERVICES			
		MAINTENANCE OF MOTOR			Housing
22020401	70611	VEHICLE/TRANSPORT EQUIPMENT	182,175.00	500,000.00	Development
					Housing
 22020402	70611	MAINTENANCE OF OFFICE FURNITURE	320,000.00	500,000.00	Development
		MAINTENANCE OF OFFICE			Housing
22020403	70611	BUILDING/RESIDENTIAL QTRS	791,497.50	1,000,000.00	Development
		MAINTENANCE OF OFFICE/IT			Housing
 22020404	70611	EQUIPMENT	100,000.00	200,000.00	Development
		CONSULTING & PROFESSIONAL			
 220207		SERVICES-GENERAL			
22020702	70611	INFORMATION TECHNOLOGY CONSULTING	190,000.00	200,000.00	Housing Development
 22020702	70011	CONSULTING	190,000.00	200,000.00	Housing
22020703	70611	LEGAL SERVICES	100,000.00	100,000.00	Development
 			100,000,000	100,000.00	Housing
22020706	70611	SURVEYING SERVICES	2,456,665.00	5,000,000.00	Development
220208		FUEL & LUBRICANTS –GENERAL			
				100 000 00	Housing
22020801	70611	MOTOR VEHICLE FUEL COST	70,000.00	100,000.00	Development
		OTHER TRANSPORT EQIPMENT FUEL		100,000.00	Housing
 22020802	70611	COST	100,000.00	100,000.00	Development
	70000			100,000.00	Housing
 22020803	70611	PLANT/GENERATOR FUEL COST	100,000.00		Development
		TOTAL OVERHEAD COST	9,117,028.10	13,000,000.00	
TOTAL		<b>RECURRENT COST FOR CODE:</b>	51,804,127.50	54,647,777.59	

	0234000200100		

	Agency Code: 023400200100	Function Code	Agency Name: Office of the Surveyor- Genaral	Actual 2021	Budget 2021	Function
NOTE NO.76B	Economic Code					
	23		CAPITAL EXPENDITURE GENERAL			
	230101		PURCHASE OF FIXED ASSETS- GENERAL			
	23010105	70611	PURCHASE OF MOTOR VEHCLES		10,000,000.00	Housing Development
	23010112	70611	PURCHASE OF OFFICE FURNITURE & FITTINGS	2,966,242.50	3,000,000.00	Housing Development
	23010113	70611	PURCHASE OF COMPUTERS	0.00	2,000,000.00	Housing Development
	23010123	70611	PURCHASE OF FIRE FIGHTING EQUIPMENT	0.00	200,000.00	Housing Development
	23010133	70611	PURCHASE OF SURVEY EQUIPMENT TOOLS	1,205,000.00	5,000,000.00	Housing Development
	23010146	70611	PURCHASE OF OTHER EQUIPMENT	752,012.00	1,000,000.00	Housing Development
	230201		CONSTRUCTION/PROVISION OF FIXED ASSET-GENERAL			
	23020101	70611	CONSTRUCTION/PROVISION OF OFFICE BUILDING	577,913.25	1,000,000.00	Housing Development
	23020115	70611	CONSTRUCTION/PROVISION OF RAIL- WAYS	0.00	200,000.00	Housing Development
	23020122	70611	CONSTRUCTION OF BOUNDARY PILLARS RIGHT OF WAYS	0.00	5,000,000.00	Housing Development

		<b>REHABILITATION/REPAIR OF FIXED</b>			
230301	70611	ASSET GENERAL			
		REHABILITAION/REPAIR OF			Housing
23030122	70611	BOUNDARIES	5,288,000.00	6,000,000.00	Development
		PRESERVATION OF ENVIRONMENTAL-			Housing
230401	70611	GENERAL			Development
		ACQUISITION OF NON-TANGIBLE			Housing
230501	70611	ASSET			Development
					Housing
23050102	70611	COMPUTER SOFTWARE ACQUISITION	0.00	5,000,000.00	Development
				1 600 000 00	Housing
23050109	70611	SPECIAL PROJECTS & ASSIGNMENTS	306,302.00	1,600,000.00	Development
TOTAL			11,095,469.75	40,000,000.00	

**ECONOMIC SECTOR - CONTD** 

	Agency code: 022000300100	Function Code	Agency Name: Bureau of Statistics	Actual 2021	Budget 2021	Function
NOTE						
NO.77	Economic code					
	21		PERSONNEL COST			
	2101		SALARY			
	210101		SALARIES AND WAGES			
						Overall Planning and Statistical
	21010101	70132	SALARY	58,270,289.93	58,295,683.59	Services
	Sub-Total			58,270,289.93	58,295,683.59	
	2202					
	220201		TRAVEL AND TRANSPORT-GENERAL			
	22020101	70132	LOCAL TRAVEL AND TRANSPORT &			Overall Planning

		TRAINING	190,000.00	1,500,000.00	and Statistical Services
22020102	70132	LOCAL TRAVEL AND TRANSPORT : OTHERS	3,030,210.06	6,000,000.00	Overall Planning and Statistical Services
220202		UTILITIES-GENERAL			
	70402				Overall Planning and Statistical
22020203	70132	INTERNET ACCESS CHARGES MATERIALS AND SUPPLIES-	75,000.00	350,000.00	Services
220203		GENERAL			
22020301	70132	OFFICE STATIONERIES/COMPUTER CONSUMABLES	656,436.25	2,500,000.00	Overall Planning and Statistical Services
22020302	70132	BOOKS	574,265.00	6,000,000.00	Overall Planning and Statistical Services
22020303	70132	NEWSPAPER	75,000.00	400,000.00	Overall Planning and Statistical Services
22020305	70132	PRINTING OF NON-SECURITY DOCUMENTS	0.00	500,000.00	Overall Planning and Statistical Services
220204		MAINTENANCE SERVICES-GENERAL			
22020402	70132	MAINTENANCE OF OFFICE FURNITURE	75,000.00	500,000.00	Overall Planning and Statistical Services
22020403	70132	MAINTENANCE OF OFFICE BUILDING/RESIDENTIAL QUARTERS	0.00	5,500,000.00	Overall Planning and Statistical Services

22020404	70132	MAINTENANCE OF OFFICE/ IT EQUIPMENT	150,000.00	450,000.00	Overall Planning and Statistical Services
220205		TRAINING-GENERAL			
22020501	70132	LOCAL TRAINING	956,000.00	3,000,000.00	Overall Planning and Statistical Services
220207		CONSULTING AND PROFESSIONAL SERVICES-GENERAL			
22020701	70132	FINANCIAL CONSULTING	0.00	300,000.00	Overall Planning and Statistical Services
22020702	70132	INFORMATION TECHNOLOGY CONSULTING	0.00	200,000.00	Overall Planning and Statistical Services
22020709	70132	CONSULTANCY SERVICE	0.00	400,000.00	Overall Planning and Statistical Services
22020703	70152	FUEL AND LUBRICANTS-GENERAL	0.00	400,000.00	Jervices
220208	70132	OTHER TRANSPORT EQUIPMENT FUEL COST	0.00	350,000.00	Overall Planning and Statistical Services
22020803	70132	PLANT/GENERATOR FUEL COST	75,000.00	300,000.00	Overall Planning and Statistical Services
220210		MISCELLENOUS EXPENSES GENERAL			
22021001	70132	REFRESHMENT AND MEALS	75,000.00	400,000.00	Overall Planning and Statistical Services

					Overall Planning and Statistical
22021003	70132	PUBLICITY AND ADVERTISEMENT	0.00	450,000.00	Services
					Overall Planning and Statistical
22021029	70132	OTHER EXPENSES	603,465.00	900,000.00	Services
		TOTAL OVERHEAD COST	6,535,376.31	30,000,000.00	
TOTAL		RECURRENT COST FOR CODE: 022000300100B	64,805,666.24	88,295,683.59	

	Agency Code: 022000300100	Function Code	Agency Name: Bureau of Statistics	Actual 2021	Budget 2021	Function
NOTE						
NO.77B	Economic Code					
	23		CAPITAL EXPENDITURE			
	230101		PURCHASE OF FIXED ASSETS- GENERAL			
				0.00	15,000,000.00	Overall Planning
						and Statistical
	23010105	70132	Purchase of Motor Vehicles			Services
				0.00	1,750,000.00	Overall Planning
						and Statistical
	23010112	70132	Purchase of Office Furniture and Fittings			Services
				0.00	500,000.00	Overall Planning
						and Statistical
	23010113	70132	Purchase of Computers			Services
	23010114	70132	Purchase of Computers Printers	0.00	250,000.00	Overall Planning

					and Statistical Services
			0.00	2,000,000.00	Overall Planning and Statistical
23010121	70132	Renovation of Office Building			Services
			0.00	500,000.00	<b>Overall Planning</b>
		Purchase of Electronics /Electrical			and Statistical
23010144	70132	Equipments			Services
230501	70132	ACQUISITION OF NON TANGIBLE ASSETS			
					Overall Planning and Statistical
23050109	70132	Special Project and Assignment	0.00	60,000,000.00	Services
TOTAL			0.00	80,000,000.00	

**ECONOMIC SECTOR- CONTD** 

	Agency Code: 023605200100	Function Code	Agency Name: Oyo State Tourism Board	Actual 2021	Budget 2021	Function
NOTE NO.78	Economic Code					
	2202		OVER HEAD COST			
	220201		TRAVEL & TRANSPORT- GENERAL			
	22020102	70821	LOCAL TRAVEL & TRANSPORT- OTHERS	350,000.00	1,000,000.00	Cultural Services
	22020301	70821	OFFICE STATIONERIES/ COMPUTER CONSUMABLES	735,220.00	1,500,000.00	Cultural Services
	22020401	70821	MAINTENANCE OF MOTOR VEHICLE/ TRANSPORT EQUIPMENT	1,123,688.00	2,500,000.00	Cultural Services
	220206		OTHER SERVICES-GENERAL			

		CLEANING AND FUMIGATION			
22020605	70821	SERVICES	250,000.00	1,000,000.00	Cultural Services
		HONOURARIUM AND SITTING			
22021002	70821	ALLOWANCE	355,000.00	700,000.00	Cultural Services
22021021	70821	SPECIAL DAYS/CELEBRATION	0.00	500,000.00	Cultural Services
22021032	70821	FAIR, FESTIVAL, EXPO AND SUMMIT	220,000.00	300,000.00	Cultural Services
TOTAL			3,033,908.00	7,500,000.00	
		· · ·	·		

	Agency Code: 023605200100	Function Code	Agency Name: Oyo State Tourism Board	Actual 2021	Budget 2021	Function
NOTE NO.78B	Economic Code					
	23		CAPITAL EXPENDITURE			
			PURCHASE OF FIXED ASSETS -			
	230101		GENERAL			
	23010105	70821	PURCHASE OF MOTOR VEHICLES	0.00	8,000,000.00	Cultural Services
	23030121	70821	REHABILITATION/ REPAIRS OF OFFICE BUILDINGS	189,963.00	14,000,000.00	Cultural Services
	230401		PRESERVATION OF THE ENVIRONMENT - GENERAL			
	23040106	70821	BEAUTIFICATION AND LANDSCAPPING	0.00	5,000,000.00	Cultural Services
	23050113	70821	LAND PREPARATION AND FENCING	0.00	3,000,000.00	Cultural Services
	TOTAL			189,963.00	30,000,000.00	

DETAILS OF CAPITAL EXPENDITURE

		E				
	Agency Code: 022000100100	Function Code	Agency Name: Ministry of Finance	Actual 2021	Budget 2021	Function
NOTE NO.79	Economic Code					
	21		PERSONNEL COST			
	2101		SALARY			
	210101		SALARIES AND WAGES			
	21010101	70112	SALARY	1,554,390,410.38	1,666,577,220.24	Financial and Fiscal Affairs
	21010103	70112	CONSOLIDATED REVENUE FUND CHARGES-SALARIES	88,007,424.15	90,000,000.00	Financial and Fiscal Affairs
		70112				Financial and Fiscal
	21010104	70112	CONTINGENCIES – SALARIES	17,131,735,035.23	20,557,735,190.48	Affairs
NOTE				18,774,132,869.76	22,314,312,410.72	
VII	Sub-Total (i)	I				
	2202		OVERHEAD COST			
	220201		TRAVEL & TRANSPORT-GENERAL			
	22020102	70112	LOCAL TRAVEL & TRANSPORT: OTHERS	4,802,000.00	10,000,000.00	Financial and Fiscal Affairs
	220202		UTILITIES – GENERAL			
	220203		MATERIALS & SUPPLIES- GENERAL			
	22020301	70112	OFFICE STATIONERIES/COMPUTER CONSUMABLES	3,357,488.00	3,500,000.00	Financial and Fiscal Affairs
	22020304	70112	MAGAZINES & PERIODICALS	186,400.08	500,000.00	Financial and Fiscal Affairs
	22020305	70112	PRINTING OF NON-SECURITY DOCUMENTS	200,000.00	10,000,000.00	Financial and Fiscal Affairs
	220204		MAINTENANCE OF SERVICES- GENERAL			
	22020401	70112	MAINTENANCE OF MOTOR VEHICLE/TRANSPORT EQUIPMENT	1,508,583.50	3,500,000.00	Financial and Fiscal Affairs

#### ECONOMIC SECTOR CONTD

22020402	70112	MAINTENANCE OF OFFICE FURNITURE	0.00	2,500,000.00	Financial and Fiscal Affairs
 22020403	70112	MAINTENANCE OF OFFICE BUILDING /RESIDENTIAL QUARTERS	118,156.50	2,000,000.00	Financial and Fiscal Affairs
22020405	70112	MAINTENANCE OF PLANTS/GENERATORS	0.00	500,000.00	Financial and Fiscal Affairs
22020406	70112	OTHER MAINTENANCE SERVICES	1,800,000.00	740,936,158.00	Financial and Fiscal Affairs
22020501	70112	LOCAL TRAINING	2,610,000.00	10,000,000.00	Financial and Fiscal Affairs
22020502	70112	INTERNATIONAL TRAINING	0.00	20,000,000.00	Financial and Fiscal Affairs
220207		CONSULTING & PROFESSIONAL SERVICES-GENERAL			
22020709	70112	CONSULTANCY SERVICES/FEES	5,525,279,864.91	9,500,000,000.00	Financial and Fiscal Affairs
220208		FUEL & LUBRICANTS-GENERAL			
22020803	70112	PLANT/GENERATOR FUEL COST	0.00	1,000,000.00	Financial and Fiscal Affairs
220210		MISCELLANEOUS EXPENSES GENERAL			
22021007	70112	WELFARE PACKAGES	0.00	10,000,000.00	Financial and Fiscal Affairs
22021022	70112	PLANNING, MONITORING & EVALUATION	0.00	1,000,000.00	Financial and Fiscal Affairs
22021029	70112	OTHER EXPENSES	977,067,404.96	1,500,000,000.00	Financial and Fiscal Affairs
22021029*	70112	OTHER EXPENSES	0.00	320,000,000.00	Financial and Fiscal Affairs
22021030	70112	PUBLIC ENLIGHTMENT PROGRAMME	0.00	1,000,000.00	Financial and Fiscal Affairs
22021033	70112	CONTINGENCIES – OTHER RECURRENT COSTS	1,522,600.00	10,000,000.00	Financial and Fiscal Affairs
22030106	70112	MOTOR VEHICLE ADVANCE	0.00	250,000,000.00	Financial and Fiscal

						Affairs
	Sub-Total		TOTAL OVERHEAD COST	6,518,452,497.95	12,396,436,158.00	
	TOTAL		RECURRENT COST FOR CODE: 022000100100	25,292,585,367.71	34,710,748,568.72	
i	22010101	70112	GRATUITY	266,887,225.00	360,000,000.00	Financial and Fiscal Affairs
ii	22010102	70112	PENSION(LG)	180,000,000.00	180,000,000.00	Financial and Fiscal Affairs
(iii)	22010102	70112	PENSION (SUBEB)	168,000,000.00	170,000,000.00	Financial and Fiscal Affairs
(iv)	21020202	70112	PENSION	0.00	1,225,000,000.00	Financial and Fiscal Affairs
(v)	22060102	70112	LOAN SERVICING (FOREIGN LOAN)	4,694,374,377.06	4,800,000,000.00	Financial and Fiscal Affairs
(vi)		70112	LOAN SERVICING (INTERNAL LOAN)	11,262,113,881.38	9,500,000,000.00	Financial and Fiscal Affairs
(vii)		70112	OTHER TRANSFERS	0.00	1,200,000,000.00	Financial and Fiscal Affairs
(viii)		70112	GROUP LIFE INSURANCE	0.00	470,000,000.00	Financial and Fiscal Affairs
			TOTAL	16,571,375,483.44	17,905,000,000.00	

	Agency Code: 022000100100	Function Code	Agency Name: Ministry of Finance	Actual 2021	Budget 2021	Function
NOTE NO.79B	Economic Code					
	23		CAPITAL EXPENDITURE			

	230101		PURCHASE OF FIXED ASSETS- GENERAL			
	23010104	70112	PURCHASE OF MOTOR-CYCLES	0.00	350,000.00	Financial and Fiscal Affairs
	23010105	70112	PURCHASE OF MOTOR VEHICLES	0.00	25,000,000.00	Financial and Fiscal Affairs
	23010112	70112	PURCHASE OF OFFICE FURNITURE & FITTINGS	0.00	2,500,000.00	Financial and Fiscal Affairs
	23010146	70112	PURCHASE OF OTHER EQUIPMENTS	31,046,000.00	50,000,000.00	Financial and Fiscal Affairs
	230201		CONSTRUCTION/PROVISION OF FIXED ASSETS-GENERAL			
	23020118	70112	CONSTRUCTION /PROVISION OF INFRASTRUCTURES	879,297,121.43	3,000,000,000.00	Financial and Fiscal Affairs
NOTE VII	23020118*	70112	CONSTRUCTION /PROVISION OF INFRASTRUCTURES	517,113,501.95	4,771,000,000.00	Financial and Fiscal Affairs
	230301		REHABILITATION/REPAIRS OF FIXED ASSETS-GENERAL			
	23030121	70112	REHABILITATION/REPAIRS OF OFFICE BUILDINGS	0.00	20,000,000.00	Financial and Fiscal Affairs
	230501		ACQUISITION OF NON-TANGIBLE ASSETS			
	23050112	70112	COUNTERPART FUNDING	399,999,999.96	1,500,000,000.00	Financial and Fiscal Affairs
	23050109	70112	SPECIAL PROJECT & ASSIGNMENT	0.00	531,533,947.41	Financial and Fiscal Affairs
	TOTAL			1,827,456,623.34	9,900,383,947.41	

### LAW AND JUSTICE SECTOR

NOTE NO.80	Agency Code: 032600100100	Function Code	Agency Name: Ministry of Justice	Actual 2021	Budget 2021	Function
	Economic					

Code		[			
21		PERSONNEL COST			
2101		SALARY			
210101		SALARIES AND WAGES			
21010101	70331	SALARY	232,563,409.26	205,168,797.27	Justice & Law Courts
 Sub-Total			232,563,409.26	205,168,797.27	
2202		OVERHEAD COST			
220201		TRAVEL & TRANSPORT - GENERAL			
22020102	70331	LOCAL TRAVEL & TRANSPORT: OTHERS	12,628,021.71	15,000,000.00	Justice & Law Courts
220202		UTILITIES - GENERAL			
22020203	70331	INTERNET ACCESS CHARGES	0.00	1,000,000.00	Justice & Law Courts
220203	70331	MATERIALS & SUPPLIES - GENRAL			
 22020301	70331	OFFICE STATIONERIES/ COMPUTER CONSUMABLES	4,416,622.50	5,000,000.00	Justice & Law Courts
22020302	70331	BOOKS	280,000.00	5,000,000.00	Justice & Law Courts
22020304	70331	MAGAZINES & PERIODICALS	0.00	5,000,000.00	Justice & Law Courts
22020309	70331	UNIFORMS & OTHER CLOTHING	35,539,496.21	70,000,000.00	Justice & Law Courts
 220204		MAINTENANCE SERVICES - GENERAL			
22020401	70331	MAINTENANCE OF MOTOR VECHICLE / TRANSPORT EQUIPMENT	1,100,000.00	3,000,000.00	Justice & Law Courts
22020402	70331	MAINTENANCE OF OFFICE FURNITURE	850,000.00	3,000,000.00	Justice & Law Courts
22020403	70331	MAINTENANCE OF OFFICE BUILDING/ RESIDENTIAL QUARTERS	1,400,000.00	3,500,000.00	Justice & Law Courts

	220205		TRAINING -GENERAL			Justice & Law Courts
	22020501	70331	LOCAL TRAINING	12,366,000.00	15,000,000.00	Justice & Law Courts
	22020502	70331	INTERNATIONAL TRAINING	0.00	15,000,000.00	Justice & Law Courts
-	220206	70331	OTHER SERVICES - GENERAL			
	22020601	70331	SECURITY SERVICES	0.00	1,500,000.00	Justice & Law Courts
	220207		CONSULTING & PROFESSIONAL SERVICES-GENERAL			
	22020703	70331	LEGAL SERVICES	148,750,000.00	175,000,000.00	Justice & Law Courts
	220208		FUEL & LUBRICANTS – GENERAL			
	22020803	70331	PLANT / GENERATOR FUEL COST	0.00	1,500,000.00	Justice & Law Courts
	220210		MISCELLANEOUS EXPENSES - GENERAL			
	22021002	70331	HONOURARIUM & SITTING ALLOWANCE	1,580,000.00	5,000,000.00	Justice & Law Courts
	22021007	70331	WELFARE PACKAGES	1,815,000.00	20,000,000.00	Justice & Law Courts
	22021008	70331	SUBSCRIPTION TO PROFESSIONAL BODIES	2,620,875.00	3,500,000.00	Justice & Law Courts
	22021030	70331	PUBLIC ENLIGHTEMENT PROGRAMME	0.00	3,000,000.00	Justice & Law Courts
			TOTAL OVERHEAD COST	223,346,015.42	350,000,000.00	
	TOTAL		RECURRENT COST FOR CODE : 032600100100	455,909,424.68	555,168,797.27	

### NOTES TO THE GENERAL PURPOSE FINANCIAL STATEMENTS FOR THE YEAR ENDED 31ST DECEMBER, 2021 - CONTD DETAILS OF CAPITAL EXPENDITURE

NOTE NO.80B	Agency Code 032600100100	Function Code	Agency Name: Ministry of Justice	Actual 2021	Budget 2021	Function
	Economic Code				<u>C</u>	
	23	70331	CAPITAL EXPENDITURE			
	230101	70331	PURCHASE OF FIXED ASSETS- GENERAL			
	23010104	70331	PURCHASE OF MOTOR CYCLES	0.00	1,000,000.00	JUSTICE AND LAW COURT
	23010105	70331	PURCHASE OF MOTOR VEHICLES	0.00	50,000,000.00	JUSTICE AND LAW COURT
	23010112	70331	PURCHASE OF OFFICE FURNITURE AND FITTINGS	0.00	6,000,000.00	JUSTICE AND LAW COURT
	23010146	70331	PURCHASE OF OTHER EQUIPMENT	4,246,250.00	6,000,000.00	JUSTICE AND LAW COURT
	230201		CONSTRUCTION / PROVISION OF FIXED ASSETS - GENERAL			
	23020101	70331	CONSTRUCTION / PROVISION OF OFFICE BUILDINGS	11,014,633.56	30,000,000.00	JUSTICE AND LAW COURT
	23020127	70331	CONSTRUCTION OF ICT INFRASTRUCTURES	0.00	2,500,000.00	JUSTICE AND LAW COURT
	230301		REHABILITATION/REPAIRS OF FIXED ASSETS-GENERAL			
	23030121	70331	REHABILITATION/REPAIRS OF OFFICE BUILDINGS	2,901,870.48	40,000,000.00	JUSTICE AND LAW COURT
	TOTAL			18,162,754.04	135,500,000.00	

### LAW AND JUSTICE SECTOR - CONTD.

	NOTE NO.81	Agency Code O32605100100	Function Code	Agency Name: The Judiciary, High Court of Justice	Actual 2021	Budget 2021	Function
,		Economic					

Code					
21		PERSONNEL COST			
2101		Salary			
210101		Salaries And Wages			
	70331				JUSTICE AND LAW
21010101		Salary	1,708,423,170.34	2,336,250,000.00	COURT
Sub-Total		Total Overhead Cost	1,708,423,170.34	2,336,250,000.00	
TOTAL		Total Recurent Cost 032605100100	1,708,423,170.34	2,336,250,000.00	
			<u> </u>		

LAW AND	JUSTICE SECTOR-CONTD

	Agency Code : 031800100100	Function Code	Agency Name: Customary Court of Appeal	Actual 2021	Budget 2021	Function
NOTE NO.81Ci	Economic Code					
	21		PERSONNEL COST			
	2101		SALARY			
	210101		SALARIES AND WAGES			
	21010101	70331	SALARY	425,522,633.33	393,750,000.00	JUSTICE AND LAW COURT
				425,522,633.33	393,750,000.00	
	2202	70331	OVERHEAD COST	0.00	120,000,000.00	JUSTICE AND LAW COURT
				0.00	120,000,000.00	
	TOTAL	0	RECURRENT FOR CODE: 032600100100B	425,522,633.33	513,750,000.00	

	Agency Code : 031800100100	Function Code	Agency Name: Customary Court of Appeal	Actual 2021	Budget 2021	Function
NOTE NO.81Cii	Economic Code					
	23		CAPITAL EXPENDITURE			
	230301		REHABILITATION/REPAIRS OF FIXED ASEETS-GENERAL			
	23030101	70331	REHABILITATION/REPAIRS OF RESIDENTIAL BUILDING	0.00	4,000,000.00	JUSTICE AND LAW COURT
	23030102	70331	REHABILITATION/REPAIRS - ELECTRICITY	0.00	5,000,000.00	JUSTICE AND LAW COURT
	23030105	70331	REHABILITATION/REPAIRS - HOSPITALS/HEALTH CENTRES	0.00	1,000,000.00	JUSTICE AND LAW COURT
	23030110	70331	REHABILITATION/REPAIRS - LIBRARIES	0.00	6,000,000.00	JUSTICE AND LAW COURT
	23030113	70331	REHABILITATION/REPAIRS - ROADS	0.00	12,000,000.00	JUSTICE AND LAW COURT
	23030121	70331	REHABILITATION/REPAIRS - OFFICE BUILDING	0.00	10,000,000.00	JUSTICE AND LAW COURT
	23030125	70331	REHABILITATION/REPAIRS - POWER GENERATING PLANTS	0.00	8,000,000.00	JUSTICE AND LAW COURT
	230401		PRESERVATION OF THE ENVIRONMENT-GENERAL			
	23040106	70331	BEAUTIFICATION AND LANDSCAPING		4,000,000.00	JUSTICE AND LAW COURT
	TOTAL			0.00	50,000,000.00	

	3000000	OVERHEAD COST		60,000,000.00	
MDCH					
	5000000	CAPITAL EXPENDITURE	0.00	40,000,000.00	

MDCH

### NOTES TO THE GENERAL PURPOSE FINANCIAL STATEMENTS FOR THE YEAR ENDED 31ST DECEMBER, 2021 - CONTD

LAW AND JUSTICE SECTOR-CONTD

	Agency Code: 031801100100	Function Code	Agency Name: Judicial Service Commission	Actual 2021	Budget 2021	Function
NOTE NO.82	Economic Code					
	21		PERSONNEL COST			
	2101		SALARY			
	210101		SALARY AND WAGES			
	21010101		SALARY	45,079,880.03	100,886,759.57	
	SUB-TOTAL			45,079,880.03	100,886,759.57	
	220201		TRAVEL & TRANSPORT-GENERAL			
	22020102	70331	LOCAL TRAVEL & TRANSPORT: OTHERS	789,609.73	1,000,000.00	Justice and Law Court
	220202		UTILITIES-GENERAL			
	22020301	70331	OFFICE STATIONERIES/COMPUTER CONSUMABLES	597,997.50	600,000.00	Justice and Law Court
	220204		MAINTENANCE SERVICES-GENERAL			
	22020401	70331	MAINTENANCE OF MOTOR VEHICLE/TRANSPORT EQUIPMENT	636,000.00	750,000.00	Justice and Law Court
	22020402	70331	MAINTENANCE OF OFFICE FURNITURE	169,850.00	200,000.00	Justice and Law Court
	22020404	70331	MAINTENANCE OF OFFICE/IT EQUIPEMENT	155,875.00	250,000.00	Justice and Law Court
	22020406	70331	OTHER MAINTENANCE SERVICES	298,369.75	300,000.00	Justice and Law Court

220205		TRAINING-GENERAL			
22020501	70331	LOCAL TRAINING	0.00	1,500,000.00	Justice and Law Court
22020502	70331	INTERNATIONAL TRAINING	0.00		Justice and Law Court
220206		OTHER SERVICES-GENERAL			
 22020601	70331	SECURITY SERVICES	0.00	0.00	Justice and Law Court
220207		CONSULTING & PROFESSIONAL SERVICES-GENERAL			
22020703	70331	LEGAL SERVICES	200,000.00	350,000.00	Justice and Law Court
220208		FUEL & LUBRICANTS-GENERAL			
22020802	70331	OTHER TRANSPORT EQUIPMENT FUEL COST	259,500.00	400,000.00	Justice and Law Court
220210		MISCELLANEOUS EXPENSES GENERAL			
22021001	70331	REFRESHMENT & MEALS	200,000.00	250,000.00	Justice and Law Court
22021006	70331	POSTAGE/COURIER SERVICES	167,000.00	200,000.00	Justice and Law Court
22021029	70331	OTHER EXPENSES	1,159,515.00	1,200,000.00	Justice and Law Court
		TOTAL OVERHEAD COST	4,633,716.98	7,000,000.00	
 TOTAL		RECURRENT COST FOR CODE: 031801100100	49,713,597.01	107,886,759.57	
 22010102		PENSION	178,911,090.73	240,000,000.00	

	Agency Code: 031801100100	Function Code	Agency Name: Judicial Service Commission	Actual 2021	Budget 2021	Function
NOTE NO.82B	Economic Code					

23		CAPITAL EXPENDITURE			
230201		CONSTRUCTION/PROVISION OF FIXED ASSETS-GENERAL			
23010105	70331	PURCHASE OF MOTOR VEHICLES			
23010112	70331	PURCHASE OF OFFICE FURNITUES AND FITTINGS	-	7,500,000.00	Justice and Law Court
23010113	70331	PURCHASE OF COMPUTERS	-	1,000,000.00	Justice and Law Court
23010114	70331	PURCHASE OF COMPUTER PRINTERS	-	1,000,000.00	Justice and Law Court
23010119	70331	PURCHASE OF FIRE FIGHTING EQUIPMENT		500,000.00	Justice and Law Court
23010142	70331	PURCHASE OF ELECTRONICS/ELECTRICAL	-	200,000.00	Justice and Law Court
23010146	70331	PURCHASE OF OTHE EQUIPMENTS	331745.00	2,000,000.00	Justice and Law Court
230201		CONSTRUCTION/PROVISION OF FIXED ASSETS - GENERAL			
23010101	70331	CONSTRUCTION/PROVISION OF OFFICE BUILDINGS	382700.00	120,000,000.00	Justice and Law Court
230301		REHABIBILITATION/REPAIRS OF FIXED ASSETS - GENERAL			
23030121	70331	REHABIBILITATION/REPAIRS OF OFFICE BUILDINGS		300,000.00	Justice and Law Court
230501		ACQUISITION OF NON TANGIBLE ASSETS			
23050109	70331	SPECIAL PROJECTS & ASSIGNMENT	687587.00	7,500,000.00	Justice and Law Court
TOTAL			1,402,032.00	140,000,000.00	

	Agency Code: 051700100100	Function Code	Agency Name: Ministry of Education, Science and Technology	Actual 2021	Budget 2021	Function
NOTE NO.83	Economic Code					
	21		PERSONNEL COST			
	2101		SALARY			
	210101		SALARIES AND WAGES			
	21010101	70961	SALARY	1,024,425,886.05	906,448,818.50	Subsidiary Services to Education
	Sub-Total			1,024,425,886.05	906,448,818.50	
	2202		OVERHEAD COST			
	220201		TRAVEL & TRANSPORT - GENERAL			
			LOCAL TRAVEL & TRANSPORT:			Subsidiary Services
	22020102	70961	OTHERS	29,690,327.41	30,000,000.00	to Education
	220202		UTILITIES - GENERAL			
	220203		MATERIALS & SUPPLIES - GENERAL			
	22020301	70961	OFFICE STATIONERIES/COMPUTER CONSUMABLES	632,296.50	1,000,000.00	Subsidiary Services to Education
	22020302*	70961	BOOKS	_	100,000.00	Subsidiary Services to Education
	22020304	70961	MAGAZINES AND PREODICALS	_	100,000.00	Subsidiary Services to Education
	22020305	70961	PRINTING OF NON SECURITY DOCUMENTS	18,493,664.00	30,000,000.00	Subsidiary Services to Education
	220204		MAINTENANCE SERVICES - GENERAL			
	22020401	70961	MAINTENANCE OF MOTOR VEHICLE / TRANSPORT EQUIPMENT	414,900.00	500,000.00	Subsidiary Services to Education
	22020402	70961	MAINTENANCE OF OFFICE FURNITURE	79,350.00	500,000.00	Subsidiary Services to Education

22020403	70961	MAINTENANCE OF OFFICE BUILDING/ RESIDENTIAL QUARTERS	460,500.00	500,000.00	Subsidiary Services to Education
22020404	70961	MAINTENANCE OF OFFICE I.T EQUIPMENT PUBLIC SCHOOL	200,000.00	2,680,000.00	Subsidiary Services to Education
22040110	70961	GRANTS TO BOARDS/INSTITUTIONS/CORPORATE BODIES	27,706,600.00	52,520,000.00	Subsidiary Services to Education
220205		TRAINING - GENERAL			
22020501	70961	LOCAL TRAINING	5,250,000.00	10,000,000.00	Subsidiary Services to Education
22020502	70961	INTERNATIONAL TRAINING	-	4,500,000.00	Subsidiary Services to Education
220206		OTHER SERVICES-GENERAL			
220207	70961	CONSULTING & PROFESSIONAL SERVICES - GENERAL			
22020709	70961	CONSULTANCY SERVICES/FEES	-	100,000.00	Subsidiary Services to Education
220210		MISCELLANEOUS EXPENSES GENERAL		,	
 					Subsidiary Services
22021001	70961	<b>REFRESHMENTS &amp; MEALS</b>	200,000.00	200,000.00	to Education
22021002	70961	HONORARIUM & SITTING ALLOWANCES	-	1,000,000.00	Subsidiary Services to Education
22021003	70961	PUBLICITY & ADVERTISEMENTS	3,933,000.00	5,000,000.00	Subsidiary Services to Education
22021007	70961	WELFARE PACKAGES	1,611,000.00	2,000,000.00	Subsidiary Services to Education
22021008	70961	SUBSCRIPTION TO PROFESSIONAL BODIES	-	20,000,000.00	Subsidiary Services to Education
22021009	70961	SPORTING ACTIVITIES	_	200,000.00	Subsidiary Services to Education
22021010	70961	DIRECT TEACHINGS & LABORATORY COST	-	100,000.00	Subsidiary Services to Education

TOTAL		RECURRENT COST FOR CODE: 051700100100	1,262,950,989.96	1,245,548,818.50	
		TOTAL OVERHEAD COST	238,525,103.91	339,100,000.00	
22021033	70961	COSTS	500,000.00	500,000.00	to Education
22021032	/0901	CONTINGENCIES-OTHER RECURRENT	-	2,000,000.00	Subsidiary Services
22021032	70961	FAIR, FESTIVAL, EXPO & SUMMIT		2,000,000.00	Subsidiary Services to Education
22021031	70961	CONDUCT OF SURVEY	1,649,000.00	5,000,000.00	Subsidiary Services to Education
22021030	70961	PROGRAMME	230,000.00	500,000.00	to Education
		PUBLIC ENLIGHTENMENT			Subsidiary Services
22021029	70961	OTHER EXPENSES	8,969,000.00	10,000,000.00	Subsidiary Services to Education
22021026	70961	EXAMINATION EXPENSES	126,046,936.00	135,000,000.00	Subsidiary Services to Education
22021025	70961	ACCREDITATION & SUBSCRIPTION TO EDUCATIONAL BODIES	-	100,000.00	Subsidiary Services to Education
22021023	70961	RESEARCH AND DOCUMENTATION	4,434,260.00	10,000,000.00	Subsidiary Services to Education
22021022	70961	PLANNING, MONITORING AND EVALUATION	5,204,270.00	10,000,000.00	Subsidiary Services to Education
22021021	70961	SPECIAL DAYS/CELEBRATIONS	2,820,000.00	5,000,000.00	Subsidiary Services to Education

	Agency Code: 051700100100	Function Code	Agency Name: Ministry of Education, Science and Technology	Actual 2021	Budget 2021	Function
NOTE NO.83B	Economic Code					
	23		CAPITAL EXPENDITURE			
	230101		PURCHASE OF FIXED ASSETS-			

	ĺ	GENERAL			
					Subsidiary Services
23010105	70961	PURCHASE OF MOTOR VEHICLES	1,600,692.50	35,000,000.00	to Education
					Subsidiary Services
23010108	70961	PURCHASE OF BUSES	0.00	30,000,000.00	to Education
		PURCHASE OF OFFICE FURNITURE &			Subsidiary Services
23010112	70961	FITTINGS	677,027.50	1,000,000.00	to Education
					Subsidiary Services
23010113	70961	PURCHASE OF COMPUTERS	0.00	5,000,000.00	to Education
		PURCHASE OF PHOTOCOPYING			Subsidiary Services
23010115	70961	MACHINES	0.00	1,000,000.00	to Education
		PURCHASE OF TEACHING / LEARNING			Subsidiary Services
23010124	70961	AID EQUIPMENT	169,753,967.00	200,000,000.00	to Education
		PURCHASE OF SPORTING / GAMING			Subsidiary Services
23010126	70961	EQUIPMENT	0.00	500,000.00	to Education
					Subsidiary Services
23010148	70961	PURCHASE OF BOOKS	51,653,992.61	200,000,000.00	to Education
		CONSTRUCTION/PROVISION OF			
230201		FIXED ASSETS-GENERAL			
		CONSTRUCTION/PROVISION OF			Subsidiary Services
23020105	70961	WATER FACILITIES	0.00	10,000,000.00	to Education
		CONSTRUCTION / PROVISION OF			Subsidiary Services
23020107A	70961	PUBLIC SCHOOLS(MODEL SCHOOL)	0.00	100,000,000.00	to Education
		CONSTRUCTION / PROVISION OF			
		PUBLIC SCHOOLS(INCLUDING TECH-U			Subsidiary Services
23020107B	70961	)	23,282,641.16	251,000,000.00	to Education
		CONSTRUCTION/PROVISION OF FIRE			Subsidiary Services
23020110	70961	FIGHTING EQUIPMENT	0.00	500,000.00	to Education
		CONSTRUCTION/PROVISION OF			Subsidiary Services
23020111	70961	LIBRARIES	0.00	100,000.00	to Education
		CONSTRUCTION / PROVISION OF			Subsidiary Services
23020118		INFRASTRUCTURE	411,041,600.00	700,000,000.00	to Education
		<b>REHABILITATION / REPAIRS OF</b>			
230301		FIXED ASSETS - GENERAL			

		REHABILITATION / REPAIRS - PUBLIC			Subsidiary Services
23030106	70961	SCHOOLS	138,140,669.47	650,000,000.00	to Education
		REHABILITATION / REPAIRS -			Subsidiary Services
23030110	70961	LIBRARIES	0.00	50,000.00	to Education
		REHABILITATION/REPAIR OF OFFICE			Subsidiary Services
23030121	70961	BUILDINGS	0.00	1,000,000.00	to Education
		ACQUISITION OF NON TANGIBLE			
230501		ASSETS			
					Subsidiary Services
23050109	70961	SPECIAL PROJECT AND ASSIGNMENTS	145,542,076.00	195,000,000.00	to Education
					Subsidiary Services
23050110	70961	EDUCATIONAL PROGRAMMES	1,713,000.00	4,850,000.00	to Education
					Subsidiary Services
23050112	70961	COUNTERPART FUNDING	12,083,900.00	15,000,000.00	to Education
TOTAL			955,489,566.24	2,400,000,000.00	2,275,000,000.00
	23030110 23030121 230501 23050109 23050110 23050112	23030110         70961           23030121         70961           230501         70961           23050110         70961           23050112         70961	2303010670961SCHOOLS2303010070961REHABILITATION / REPAIRS - LIBRARIES2303012170961REHABILITATION/REPAIR OF OFFICE BUILDINGS23050170961ACQUISITION OF NON TANGIBLE ASSETS2305010970961SPECIAL PROJECT AND ASSIGNMENTS2305011070961EDUCATIONAL PROGRAMMES2305011270961COUNTERPART FUNDING	23030106         70961         SCHOOLS         138,140,669.47           23030100         70961         REHABILITATION / REPAIRS -         0.00           23030121         70961         LIBRARIES         0.00           23030121         70961         BUILDINGS         0.00           230501         ACQUISITION OF NON TANGIBLE         0.00           23050109         70961         SPECIAL PROJECT AND ASSIGNMENTS         145,542,076.00           23050110         70961         EDUCATIONAL PROGRAMMES         1,713,000.00           23050112         70961         COUNTERPART FUNDING         12,083,900.00	23030106         70961         SCHOOLS         138,140,669.47         650,000,000.00           23030110         70961         LIBRARIES         0.00         50,000.00           23030121         70961         LIBRARIES         0.00         1,000,000.00           23030121         70961         BUILDINGS         0.00         1,000,000.00           230501         ACQUISITION OF NON TANGIBLE         0.00         1,000,000.00           23050109         70961         SPECIAL PROJECT AND ASSIGNMENTS         145,542,076.00         195,000,000.00           23050110         70961         EDUCATIONAL PROGRAMMES         1,713,000.00         4,850,000.00           23050112         70961         COUNTERPART FUNDING         12,083,900.00         15,000,000.00

	AGENCY CODE: 051700100200	Function Code	Agency Name: Agency for Adult And Non- Formal Education	Actual 2021	Budget 2021	Function
NOTE NO.83Ci	Economic Code					
	21		PERSONNEL COST			
	2101		SALARY			
	210101		SALARIES AND WAGES			
	21010101	70912	SALARY	23,679,361.19	21,877,239.96	PRIMARY EDUCATION
	SUB-TOTAL			23,679,361.19	21,877,239.96	
	2202		OVERHEAD COST			

220101		TRAVEL & TRANSPORT : GENERAL			
		LOCAL TRAVEL & TRANSPORT :			PRIMARY
22020102	70912	OTHERS	1,043,088.16	1,500,000.00	EDUCATION
220202		UTILITIES – GENERAL			
					PRIMARY
22020203	70912	INTERNET ACCESS CHARGES	-	200,000.00	EDUCATION
220203		MATERIALS & SUPPLIES -GENERAL			
		OFFICE STATIONARIES /COMPUTER			PRIMARY
22020301	70912	CONSUMABLES	647,967.50	1,000,000.00	EDUCATION
					PRIMARY
22020304	70912	MAGAZINE & PERIODICALS	-	200,000.00	EDUCATION
		PRINTING OF NON SECURITY			PRIMARY
22020305	70912	DOCUMENTS	160,573.00	200,000.00	EDUCATION
		MAINTENANCE SERVICES –			
 220204		GENERAL			
		MAINTENANCE OF MOTOR VEHICLE /			PRIMARY
 22020401	70912	TRANSPORT EQUIPMENTS	-	250,000.00	EDUCATION
					PRIMARY
 22020406	70912	OTHER MAINTENANCE SERVICES	194,338.50	400,000.00	EDUCATION
220205		TRAINING – GENERAL			
					PRIMARY
 22020501	70912	LOCAL TRIANING	300,000.00	300,000.00	EDUCATION
 220206		OTHER SERCICES - GENERAL			
					PRIMARY
22020709	70912	CONSULTANCY SERVICES/FEES	-	100,000.00	EDUCATION
 220208		FUEL & LUBRICANTS – GENERAL			
					PRIMARY
22020803	70912	PLANT / GENERATOR FUEL COST	-	200,000.00	EDUCATION
		MISCELLANEOUS EXPENSES –			
220210		GENERAL			
		HONORARIUM AND SITTING			PRIMARY
 22021002	70912	ALLOWANCE	4525000.00	5,500,000.00	EDUCATION
					PRIMARY
22021003	70912	PUBLICITY AND ADVERTISEMENTS	473600.00	2,000,000.00	EDUCATION

TOTAL		051700100200	33,609,178.35	36,877,239.96	
		RECURRENT COST : FOR CODE	7,729,017.10	15,000,000.00	
		TOTAL OVERHEAD COST	9,929,817.16	15,000,000.00	
22021029	70912	OTHER EXPENSES	0.00	100,000.00	PRIMARY EDUCATION
22021026	70912	EXAMINATION EXPENSES	161,250.00	300,000.00	EDUCATION
				·	PRIMARY
22021022	70912	EVALUATION	630000.00	800,000.00	EDUCATION
	1	PLANNING, MONITORING AND		,	PRIMARY
22021021	70912	SPECIAL DAYS/ CELEBRATIONS	330000.00	350,000.00	PRIMARY EDUCATION
 22021010	70912	COST	647,000.00	700,000.00	EDUCATION
		DIRECT TEACHING & LABORATORY			PRIMARY
22021007	70912	WELFARE PACKAGES	817,000.00	900,000.00	EDUCATION
					PRIMARY

DETAILS OF	CAPITAL	EXPENDITURE

	Agency Code: 051700100200	Function Code	Agency Name: Agency for Adult And Non- Formal Education	Actual 2021	Budget 2021	Function
NOTE NO.83Cii	Economic					
110.0501	Code					
	23		CAPITAL EXPENDITURE			
			PURCHASE OF FIXED ASSETS -			
	230101		GENERAL			
						PRIMARY
	23010105	70912	PURCHASE OF MOTOR VEHICLE	0.00	15,000,000.00	EDUCATION
			PURCHASE OF OFFICE FURNITURE &			PRIMARY
	23010112	70912	FITTINGS	546,745.00	700,000.00	EDUCATION
						PRIMARY
	23010113	70912	PURCHASE OF COMPUTERS	0.00	700,000.00	EDUCATION

					PRIMARY
23010114	70912	PURCHASE OF COMPUTER PRINTERS	0.00	250,000.00	EDUCATION
		PURCHASE OF POWER GENERATING			PRIMARY
23010119	70912	SET	0.00	250,000.00	EDUCATION
		PURCHASE OF TEACHING / LEARNING			PRIMARY
23010124	70912	AID EQUIPMENT	196,600.00	800,000.00	EDUCATION
					PRIMARY
 23010146	70912	PURCHASE OF OTHER EQUIPMENTS	0.00	700,000.00	EDUCATION
		<b>CONSTRUCTION / PROVISION OF</b>			
230201		FIXED ASSETS - GENERAL			
		CONSTRUCTION / PROVISION OF			PRIMARY
23020118	70912	INFRASTRUCTURE	0.00	250,000.00	EDUCATION
		<b>REHABILITATION / REPAIRS OF</b>			
 230301		FIXED ASSETS-GENERAL			
		<b>REHABILITATION / REPAIRS OF</b>			PRIMARY
 23030121	70912	OFFICE BUILDINGS	356,400.00	850,000.00	EDUCATION
		ACQUISITION OF NON TANGIBLE			
230501		ASSETS			
					PRIMARY
 23050110	70912	EDUCATIONAL PROGRAMMES	0.00	500,000.00	EDUCATION
TOTAL			1,099,745.00	20,000,000.00	

### SOCIAL SECTOR-CONTD

	Agency Code: 051705600100	Function Code	Agency Name: Oyo State Scholarship Board	Actual 2021	Budget 2021	Function
NOTE NO.83Di	Economic Code					
	2202		OVERHEAD COST			
	220201		TRAVEL & TRANSPORT - GENERAL			
			LOCAL TRAVEL AND TRANSPORT:			Subsidiary Services
	22020102	70961	OTHERS	0.00	1,500,000.00	to Education

220203		MATERIALS & SUPPLIES - GENERAL			
		OFFICE STATIONERIES / COMPUTER			Subsidiary Services
22020301		CONSUMABLES	0.00	500,000.00	to Education
		PRINTING OF NON SECURITY			Subsidiary Services
22020305	70961	DOCUMENTS	0.00	600,000.00	to Education
		MAINTENANCE SERVICES -			
220204		GENERAL			
		MAINTENANCE OF MOTOR			Subsidiary Services
22020401	70961	VEHICLES/TRANSPORT EQUIPMENT	0.00	200,000.00	to Education
		MAINTENANCE OF OFFICE			Subsidiary Services
22020402	70961	FURNITURE	0.00	100,000.00	to Education
		MAINTENANCE OF OFFICE / IT			
22020404	70961	EQUIPMENTS			
		MAINTENANCE OF PLANTS /			Subsidiary Services
22020405	70961	GENERATORS	0.00	100,000.00	to Education
220205		TRAINING-GENERAL			
					Subsidiary Services
22020501	70961	LOCAL TRAINING	0.00	200,000.00	to Education
		CONSULTING & PROFESSIONAL			
 220207		SERVICE- GENERAL			
					Subsidiary Services
 22020709	70961	CONSULTANCY SERVICES/ FEES	0.00	1,500,000.00	to Education
		MISCELLANEOUS EXPENSES			
 220210		GENERAL			<u> </u>
22021001	700 (1		0.00	1 000 000 00	Subsidiary Services
22021001	70961	REFRESHMENTS & MEALS	0.00	1,000,000.00	to Education
22021002	700 (1	HONORARIUM & SITTING	<b>50</b> 0 000 00	2 000 000 00	Subsidiary Services
 22021002	70961	ALLOWANCE	520,000.00	2,000,000.00	to Education
22021002	700 (1		100 000 00	700.000.00	Subsidiary Services
 22021003	70961	PUBLICITY & ADVERTISEMENTS	192,000.00	500,000.00	to Education
22021007	70071		0.00	022 000 000 00	Subsidiary Services
22021007	70961	WELFARE PACKAGES	0.00	833,800,000.00	to Education
22021026	700(1	EVAMINATION EXDENSES	0.00	1 250 000 00	Subsidiary Services
22021026	70961	EXAMINATION EXPENSES	0.00	1,250,000.00	to Education

						Subsidiary Services
	22021029	70961	OTHER EXPENSES	0.00	1,250,000.00	to Education
			TOTAL OVERHEAD COST	712,000.00	844,500,000.00	
			<b>RECURRENT COST FOR CODE:</b>			
	TOTAL		051705600100	712,000.00	844,500,000.00	

DETAILS OF CAPITAL EXPENDITURE

	Agency Code: 051705600100	Function Code	Agency Name: Oyo State Scholarship Board	Actual 2021	Budget 2021	Function
NOTE NO.83Dii	Economic Code					
	23		CAPITAL EXPENDITURE			
	230101		PURCHASE OF FIXED ASSETS - GENERAL			
	23010112	70961	PURCHASE OF FURNITURE AND FITTINGS		1,500,000.00	Subsidiary Services to Education
				0.00		Subsidiary Services
	23010113	70961	PURCHASE OF COMPUTERS		1,500,000.00	to Education
	230301		REHABILITATION/REPAIRS OF FIXED ASSETS-GENERAL			
	23030121	70961	REHABILITATION/REPAIRS OF OFFICE BUILDINGS	0.00	2,000,000.00	Subsidiary Services to Education
	TOTAL			0.00	5,000,000.00	

# NOTES TO THE GENERAL PURPOSE FINANCIAL STATEMENTS FOR THE YEAR ENDED 31ST DECEMBER, 2021 - CONTD

### SOCIAL SECTOR - CONTD

Agency Code:	Function	Agency Name: Post Primary Schools			
051705400200	Code	Teaching Service Commission	Actual 2021	Budget 2021	Function

NOTE NO.84	Economic Code					
	21		PERSONNEL COST			
	2101		SALARY			
	210101		SALARIES AND WAGES			
						Subsidiary Service to
	21010101	70961	SALARY (TEACHERS)	21,997,672,850.16	24,500,000,000.00	Education
	01010101	70071		27 207 026 07	<b>50 000 000 00</b>	Subsidiary Service to
	21010101	70961	SALARY (STAFF)	37,387,026.07	50,000,000.00	Education
	Sub-Total			22,035,059,876.23	24,550,000,000.00	
	2202		OVERHEAD COST			
	220201		TRAVEL & TRANSPORT - GENERAL			
			LOCAL TRAVEL & TRANSPORT:			Subsidiary Service to
	22020102	70961	OTHERS (TEACHERS LEAVE BONUS)	857,305,157.11	1,500,000,000.00	Education
		-00.41	LOCAL TRAVEL & TRANSPORT:			Subsidiary Service to
	22020102	70961	OTHERS (STAFF LEAVE BONUS)	1,596,091.94	5,000,000.00	Education
	220202		UTILITIES-GENERAL			
						Subsidiary Service to
	22020201	70961	ELECTRICITY CHARGES	153,750.00	250,000.00	Education
	22020202		TELEPHONE CHARGES	0.00	0.00	
	22020203	70961	INTERNET ACCESS CHARGES	200,000.00	500,000.00	Subsidiary Service to Education
	220203		MATERIAL & SUPPLIES - GENERAL			
			OFFICE STATIONERIES/COMPUTER			Subsidiary Service to
	22020301	70961	CONSUMABLES	2,050,712.50	3,000,000.00	Education
						Subsidiary Service to
	22020303	70961	NEWSPAPERS	85,000.00	200,000.00	Education
			PRINTING OF NON SECURITY			Subsidiary Service to
	22020305		DOCUMENT	500,000.00	2,500,000.00	Education
	220204		MAINTENANCE SERVICE - GENERAL			
			MAINTENANCE OF MOTOR			Subsidiary Service to
	22020401	70961	VEHICLE/TRANSPORT EQUIPMENT	802,500.00	2,000,000.00	Education

					Subsidiary Service to
22020402	70961	MAINTENANCE OF OFFICE FURNITURE	620,650.00	2,000,000.00	Education
		MAINTENANCE OF OFFICE			Subsidiary Service to
22020403	70961	BUILDING/RESIDENTIAL QUARTERS	178,000.00	1,500,000.00	Education
		MAINTENANCE OF OFFICE/IT			Subsidiary Service to
22020404	70961	EQUIPMENTS	1,091,337.50	1,500,000.00	Education
		MAINTENANCE OF			Subsidiary Service to
22020405	70961	PLANTS/GENERATORS	438,750.00	2,000,000.00	Education
					Subsidiary Service to
22020406	70961	OTHER MAINTENANCE SERVICES	200,000.00	1,000,000.00	Education
		GRANT TO			Subsidiary Service to
22040110	70961	BOARDS/INSTITUTION/CORPORATION	353,750.00	1,000,000.00	Education
					Subsidiary Service to
 22020418	70961	MAINTENANCE OF PUBLIC SCHOOLS	378,423,674.88	1,265,000,000.00	Education
220205		TRAINING - GENERAL			
					Subsidiary Service to
22020501	70961	LOCAL TRAINING	50,548,750.00	215,000,000.00	Education
					Subsidiary Service to
22020502	70961	INTERNATIONAL TRAINING	0.00	5,000,000.00	Education
					Subsidiary Service to
22020605	70961	CLEANING/FUMIGATION SERVICE	577,805.00	1,500,000.00	Education
		CONSULTING & PROFESSIONAL			
220207		SERVICES - GENERAL			
		INFORMATION TECHNOLOGY			Subsidiary Service to
22020702	70961	CONSULTING	130,750.00	1,500,000.00	Education
					Subsidiary Service to
22020703	70961	LEGAL SERVICE	370,350.00	1,500,000.00	Education
					Subsidiary Service to
22020709	70961	CONSULTANCY SERVICES/FEES	353,750.00	3,500,000.00	Education
		MISCELLANEOUS EXPENSES			
220210		GENERAL			
					Subsidiary Service to
22021001	70961	REFRESHMENT & MEALS	1,245,000.00	4,000,000.00	Education
22021002	70961	HONORARIUM & SITTING	328,750.00	2,500,000.00	Subsidiary Service to

TOTAL		051705400200	23,340,187,128.16	27,610,000,000.00	
 Sub-Total (ii)		RECURRENT COST FOR CODE:	1,305,127,251.93	3,060,000,000.00	
22021033	70961	CONTIGENCIES/OTHER RECURRENT COST	303,200.00	2,000,000.00	Subsidiary Service to Education
22021029	70961	OTHER EXPENSES	234,323.00	5,000,000.00	Subsidiary Service to Education
22021026	70961	EXAMINATION EXPENSES	1,161,250.00	10,000,000.00	Subsidiary Service to Education
22021023	70961	RESEARCH AND DOCUMENTATION	420,750.00	1,000,000.00	Subsidiary Service to Education
22021022	70961	PLANNING, MONITORING AND EVALUATION	3,550,000.00	10,000,000.00	Subsidiary Service to Education
22021012	70961	DISCIPLINE AND APPOINTMENT (SERVICE WIDE)	0.00	250,000.00	Subsidiary Service to Education
22021011	70961	RECRUITMENT & APPOINTMENT (SERVICE WIDE)	950,000.00	4,500,000.00	Subsidiary Service to Education
22021008	70961	SUBSCRIPTION TO PROFESSIONAL BODIES	0.00	500,000.00	Subsidiary Service to Education
22021007	70961	WELFARE PACKAGES	250,000.00	2,000,000.00	Subsidiary Service to Education
22021006	70961	POSTAGES & COURIER SERVICES	0.00	300,000.00	Subsidiary Service to Education
22021003	70961	PUBLICITY & ADVERTISEMENTS	703,200.00	2,500,000.00	Subsidiary Service to Education
		ALLOWANCE			Education

<b>Agency Code:</b>	Function	Agency Name: Post Primary Schools			
051705400200	Code	<b>Teaching Service Commission</b>	Actual 2021	Budget 2021	Function

NOTE NO.84B	Economic Code					
	23		CAPITAL EXPENDITURE			
			PURCHASE OF FIXED ASSETS -			
	230101		GENERAL			
						Subsidiary Service to
	23010105	70961	PURCHASE OF MOTOR VEHICLES	0.00	26,000,000.00	Education
			PURCHASE OF OFFICE FURNITURE			Subsidiary Service to
	23010112	70961	AND FITTINGS	0.00	5,000,000.00	Education
						Subsidiary Service to
	23010113	70961	PURCHASE OF COMPUTERS	0.00	5,000,000.00	Education
						Subsidiary Service to
	23010114	70961	PURCHASE OF COMPUTER PRINTERS	0.00	5,000,000.00	Education
			PURCHASE OF PHOTOCOPYING	0.00	• • • • • • • • • •	Subsidiary Service to
	23010115	70961	MACHINES	0.00	3,000,000.00	Education
				0.00		Subsidiary Service to
	23010116	70961	PURCHASE OF TYPEWRITERS	0.00	2,000,000.00	Education
	22010110	700 (1		0.00	500.000.00	Subsidiary Service to
	23010118	70961	PURCHASE OF SCANNERS	0.00	500,000.00	Education
	02010140	700.61		0.00	r 000 000 00	Subsidiary Service to
-	23010140	70961	PURCHASE OF UPS/INVERTERS	0.00	5,000,000.00	Education
	02010141	700.61	PURCHASE OF COMPUT ER STORAGE	0.00	1 500 000 00	Subsidiary Service to
	23010141	70961	DEVICES	0.00	1,500,000.00	Education
	23010145	70961		0.00	5 000 000 00	Subsidiary Service to Education
	23010145	/0901	PURCHASE OF PROJECTORS	0.00	5,000,000.00	
	23010146	70961	PURCHASE OF OTHER EQUIPMENTS	376,787.50	2,000,000.00	Subsidiary Service to Education
	23010140	/0901	REHABILITATION/REPAIRS OF	570,787.30	2,000,000.00	Education
	230301		FIXED ASSETS - GENERAL			
	230301		REHABILITATION/REPAIRS OF			Subsidiary Service to
	23030101	70961	RESIDENTIAL BUILDING	0.00	35,000,000.00	Education
	23030101	70901	REHABILITATION/REPAIRS OF OFFICE	0.00	55,000,000.00	Subsidiary Service to
	23030121	70961	BUILDINGS	0.00	15,000,000.00	Education
		70901				Education
	TOTAL			376,787.50	110,000,000.00	

	Agency Code: 051700800100	Function Code	Agency Name: Oyo State Library Board	Actual 2021	Budget 2021	Function
NOTE N0.85	Economic Code:					
	21		PERSONNEL COST			
	2101		SALARY			
	210101		SALARIES AND WAGES			
		70961		63,855,139.50	65,438,535.58	Subsidiary Services to
	21010101		SALARY			Education
	SUB-TOTAL	60166751		63,855,139.50	65,438,535.58	
	2202		OVERHEAD COST			
	220201		TRAVEL & TRANSPORT - GENERAL			
		70961	LOCAL TRAVEL& TRANSPORT:	4,347,025.58	5,000,000.00	Subsidiary Services to
	22020102		OTHERS			Education
	220202		UTILITIES - GENERAL			
		70961		100,000.00	250,000.00	Subsidiary Services to
	22020201		ELECTRICITY CHARGES			Education
		70961			50,000.00	Subsidiary Services to
	22020203		INTERNET ACCESS CHARGES			Education
	220203		MATERIALS & SUPPLIES - GENERAL			
		70961	OFFICE STATIONARIES/ COMPUTER	907,540.50	1,000,000.00	Subsidiary Services to
	22020301		CONSUMABLES			Education
	22020202	70961		775,000.00	800,000.00	Subsidiary Services to
	22020303	700(1	NEWSPAPERS	120,000,00	200,000,00	Education
	22020305	70961	PRINTING OF NON SECURITY DOCUMENT	129,000.00	200,000.00	Subsidiary Services to Education
	22020303		MAINTENANCE SERVICES -			Euucation
	220204		GENERAL			

TOTAL		RECURRENT COST FOR CODE: 051700800100	73,183,008.08	80,438,535.58	
			9,327,868.58	15,000,000.00	
22021030		PROGRAMME		1,000,000.00	Education
	70961	PUBLIC ENLIGHTENMENT			Subsidiary Services to
 220210		GENERAL			
		MISCELLANEOUS EXPENSES -			
22020803	/0901	PLANT /GENERATOR FUEL COST	1,074,200.00	1,200,000.00	Education
220208	70961	FUEL & LUBRICANTS - GENERAL			Subsidiary Services to
					Education
22020602	70961	CLEANING /FUMIGATION SERVICE	352,600.00	400,000.00	Subsidiary Services to Education
22020601	700(1	SECURITY SERVICE	252 (00.00	400,000,00	Education
	70961		600,000.00	600,000.00	Subsidiary Services to
220206		OTHER SERVICES - GENERAL			
22020502		INTERNATIONAL TRAINING			Education
	70961			3,000,000.00	Subsidiary Services to
22020501	70701	LOCAL TRAINING	500,000.00	500,000.00	Education
220203	70961		300,000.00	500,000.00	Subsidiary Services to
22020401		TRAINING - GENERAL			Laucation
22020401	70961	MAINTAINANCE OF MOTOR VEHICLE / TRANSPORT EQUIPMENT	742,502.50	1,000,000.00	Subsidiary Services to Education

NOTES TO THE GENERAL PURPOSE FINANCIAL STATEMENTS FOR THE YEAR ENDED 31ST DECEMBER, 2021 - CONTD DETAILS OF CAPITAL EXPENDITURE

	Agency Code: 051700800100	Function Code	Agency Name: Oyo State Library Board	Actual 2021	Budget 2021	Function
NOTE N0.85B	Economic Code					
	23		CAPITAL EXPENDITURE			
	230101		PURCHASE OF FIXED ASSETS -			

		GENERAL			
	70961			20,000,000.00	Subsidiary Services to
23010105		PURCHASE OF MOTOR VEHICLES		20,000,000.00	Education
		PURCHASE OF OFFICE FURNITURE			
23010112		AND FITTINGS		5,000,000.00	
	70961			1,000,000.00	Subsidiary Services to
23010113		PURCHASE OF COMPUTERS		1,000,000.00	Education
	70961			200,000.00	Subsidiary Services to
23010114		PRINTERS		200,000.00	Education
	70961	PURCHASE OF LIBRARY BOOKS &	192,747.50	20,000,000.00	Subsidiary Services to
23010125		EQUIPMENT	172,747.50	20,000,000.00	Education
	70961			1,500,000.00	Subsidiary Services to
23010140		PURCHASE OF UPS / INVERTERS		1,500,000.00	Education
	70961			500,000.00	Subsidiary Services to
 23010145		PURCHASE OF PROJECTOR		200,000.00	Education
	70961		167,485.00	4,000,000.00	Subsidiary Services to
 23010146		PURCHASE OF OTHER EQUIPMENTS	107,100.000	1,000,000.00	Education
		CONTRUCTION / PROVISION OF			
 230201		FIXED ASSETS - GENERAL			
	70961	CONSTRUCTION/PROVISION OF		70,000,000.00	Subsidiary Services to
 23020111		LIBRARIES		, 0,000,000,000	Education
	70961	CONSTRUCTION OF ICT		5,000,000.00	Subsidiary Services to
23020127		INFRASTRUCTURES		-,	Education
		REHABILITATION / REPAIRS OF			
230301		FIXED ASSETS - GENERAL			~
	70961	REHABILITATION/REPAIRS -		3,000,000.00	Subsidiary Services to
 23030110	<b>2</b> 00.61	LIBRARIES		-,	Education
	70961	REHABILITATION/REPAIRS-		800,000.00	Subsidiary Services to
23030118		RECREATIONAL FACILITIES		,	Education
00000101		REHABILITATION/ REPAIRS OF OFFICE		10,000,000,00	Subsidiary Services to
 23030121		BUILDINGS	330,540.00	10,000,000.00	Education
	70961	REHABILITATION/REPAIRS- ICT	166,625.00	1,000,000.00	Subsidiary Services to
 23030127		INFRASTRUCTURES		_,,	Education
230501		ACQUISITION OF NON TANGIBLES			

			ASSETS			
		70961				Subsidiary Services to
	23050109		SPECIAL PROJECTS & ASSIGNMENTS	729,000.00	4,000,000.00	Education
		70961		750,000.00	4,000,000.00	Subsidiary Services to
	23050110		EDUCATIONAL PROGRAMMES	750,000.00	4,000,000.00	Education
	TOTAL			2,336,397.50	150,000,000.00	

	Agency Code: 051700300100	Function Code	Agency Name: State Universal Basic Education Board	Actual 2021	Budget 2021	Function
NOTE NO.86	Economic Code					
	21		PERSONNEL COST			
	2101		SALARY			
	210101		SALARIES AND WAGES			
	21010101	70912	SALARY	116,731,521.79	119,630,787.17	Primary Education
	Sub-Total			116,731,521.79	119,630,787.17	
	2202		OVERHEAD COST			
	220201		TRAVEL & TRANSPORT - GENERAL			
	22020102	70912	LOCAL TRAVEL & TRANSPORT : OTHERS	10,000,000.00	10,000,000.00	Primary Education
	220202	70912	UTILITIES – GENERAL			
	22020201	70912	ELECTRICITY CHARGES	1,638,845.81	3,600,000.00	Primary Education
	22020203	70912	INTERNET ACCESS CHARGES	0.00	240,000.00	Primary Education
	220203	70912	MATERIALS & SUPPLIES – GENERAL			
	22020301	70912	OFFICE STATIONERIES / COMPUTER CONSUMABLES	0.00	2,500,000.00	Primary Education
	22020302	70912	BOOKS	0.00		Primary Education

				1,000,000.00	
22020303	70912	MAGAZINES & PERIODICALS	0.00	240,000.00	Primary Education
22020305	70912	PRINTING OF NON SECURITY DOCUMENTS	0.00	1,000,000.00	Primary Education
22020310	70912	TEACHING AIDS / INSTRUCTION MATERIALS	9,172,000.00	20,000,000.00	Primary Education
220204	70912	MAINTAINANCE SERVICES - GENERAL			
22020401	70912	MAINTENANCE OF MOTOR VEHICLE / TRANSPORT EQUIPMENT	0.00	2,000,000.00	Primary Education
22020402	70912	MAINTENANCE OF OFFICE FURNITURE	0.00	1,000,000.00	Primary Education
22020403	70912	MAINTENANCE OF OFFICE BUILDING / RESIDENTIAL QUARTERS	0.00	1,000,000.00	Primary Education
22020404	70912	MAINTENANCE OF OFFICE / IT EQUIPMENT	0.00	1,000,000.00	Primary Education
22020405	70912	MAINTENANCE OF PLANTS / GENERATORS	0.00	1,000,000.00	Primary Education
220205	70912	TRAINING – GENERAL			
22020501	70912	LOCAL TRAINING	1,224,500.00	5,216,400.00	Primary Education
220206	70912	<b>OTHERS SERVICES – GENERAL</b>			
22020601	70912	SECURITY SERVICES	0.00	500,000.00	Primary Education
22020605	70912	CLEANING / FUNMIGATION	0.00	1,000,000.00	Primary Education
220207	70912	CONSULTING & PROFESSIONAL SERVICES - GENERAL			
22020703	70912	LEGAL SERVICES	0.00	1,000,000.00	Primary Education
22020710	70912	EXTERNAL AUDIT FEES	0.00	15,000,000.00	Primary Education
220210		MISCELLANEOUS EXPENSES -			

		GENERAL			
22021002	70912	HONORARIUM & SITTING ALLOWANCE	0.00	1,000,000.00	Primary Education
22021003	70912	PUBLICITY & ADVERTISEMENT	0.00	1,000,000.00	Primary Educatio
22021009	70912	SPORTING ACTIVITIES	0.00	2,500,000.00	Primary Education
22021011	70912	RECRUITMENT & APPOINTMENT (SERVICE WIDE)	0.00	10,000,000.00	Primary Educatio
22021013	70912	PROMOTION EXAMINATION	6,277,567.50	5,000,000.00	Primary Education
22021023		<b>RESEARCH &amp; DOCUMENTATION</b>	0.00	1,000,000.00	Primary Educatio
22021026	70912	EXAMINATION EXPENSES	4,974,400.00	5,000,000.00	Primary Educatio
22021028		SPORTS ACADEMY/SIGN-ON FEES/REGISTRATION E.T.C			
22021029	70912	OTHER EXPENSES (RUNNING COST)	152,416,900.00	291,203,600.00	Primary Educatio
		TOTAL OVERHEAD COST	185,704,213.31	384,000,000.00	
TOTAL		RECURRENT COST FOR CODE: 051700300100	302,435,735.10	503,630,787.17	

	Agency Code: 051700300100	Function Code	Agency Name: State Universal Basic Education Board	Actual 2021	Budget 2021	Function
NOTE NO.86B	Economic Code				~~~~~~~~~~~~~~~~~~~~~~~~~~~~~~~~~~~~~~~	
	23		CAPITAL EXPENDITURE			
			PURCHASE OF FIXED ASSETS -			
	230101		GENERAL			
				0.00		
	23010105	70912	PURCHASE OF MOTOR VEHICLES		40,000,000.00	<b>Primary Education</b>

70912 70912 70912 70912	70912AND FITTINGS70912PURCHASE OF COMPUTERS70912PURCHASE OF POWER GENERATING70912SETPURCHASE OF FIRE FIGHTING70912EQUIPMENT70912PURCHASE OF SECURITY EQUIPMENT70912PURCHASE OF NETWORKING70912DEVICES/PERIPHERALS	0.00 0.00 0.00 0.00 0.00 0.00	5,000,000.00 5,000,000.00 1,500,000.00 1,500,000.00 2,000,000.00 2,000,000.00	Primary Education Primary Education Primary Education Primary Education Primary Education Primary Education
70912 70912 70912	PURCHASE OF POWER GENERATING         70912       SET         PURCHASE OF FIRE FIGHTING         70912       EQUIPMENT         70912       PURCHASE OF SECURITY EQUIPMENT         70912       PURCHASE OF NETWORKING         70912       DEVICES/PERIPHERALS	0.00 0.00 0.00	1,500,000.00 1,500,000.00 2,000,000.00	Primary Education Primary Education Primary Education
70912	70912SETPURCHASE OF FIRE FIGHTING70912EQUIPMENT70912PURCHASE OF SECURITY EQUIPMENTPURCHASE OF NETWORKING70912DEVICES/PERIPHERALS	0.00	1,500,000.00 2,000,000.00	Primary Education Primary Education
70912	PURCHASE OF FIRE FIGHTING70912EQUIPMENT70912PURCHASE OF SECURITY EQUIPMENTPURCHASE OF NETWORKINGPURCHASE OF NETWORKING70912DEVICES/PERIPHERALS	0.00	1,500,000.00 2,000,000.00	Primary Education Primary Education
70912	70912EQUIPMENT70912PURCHASE OF SECURITY EQUIPMENTPURCHASE OF NETWORKINGPURCHASE OF NETWORKING70912DEVICES/PERIPHERALS	0.00	2,000,000.00	Primary Education
70912	70912       PURCHASE OF SECURITY EQUIPMENT         PURCHASE OF NETWORKING         70912       DEVICES/PERIPHERALS	0.00	2,000,000.00	Primary Education
	PURCHASE OF NETWORKING           70912         DEVICES/PERIPHERALS			
70912	70912 DEVICES/PERIPHERALS	0.00	2,000,000.00	Primary Education
70912		0.00	2,000,000.00	Primary Education
	CONGERNICETON (DROTTON OF			
	<b>CONSTRUCTION / PROVISION OF</b>			
	FIXED ASSETS – GENERAL			
	CONSTRUCTION / PROVISION OF			
70912	70912 INFRASTRUCTURE	0.00	60,500,000.00	Primary Education
	ACQUISITION OF NON TANGIBLE			
	ASSETS			
70912	70912 EDUCATIONAL PROGRAMMES	387,750.00	2,500,000.00	Primary Education
70913	70912 COUNTERPART FUNDING	4,059,911.32	3,021,329,348.52	Primary Education
,0)11		4,447,661.32	3,141,329,348.52	
-		70912 EDUCATIONAL PROGRAMMES	70912         EDUCATIONAL PROGRAMMES         387,750.00           70912         COUNTERPART FUNDING         4,059,911.32	70912         EDUCATIONAL PROGRAMMES         387,750.00         2,500,000.00           70912         COUNTERPART FUNDING         4,059,911.32         3,021,329,348.52

	Agency Code: 051705500100	Function Code	Agency Name: Board For Technical And Vocational Education (BOTAVED)	Actual 2021	Budget 2021	Function
NOTE NO.87	Economic Code					
	21		PERSONNEL COST			
	2101					
	210101		SALARIES AND WAGES			
	21010101	70961	SALARY	169,960,192.99	166,160,090.12	Subsidiary Service to Education

Sub Total			169,960,192.99	166,160,090.12	Subsidiary Service to Education
2202		OVERHEAD COST		, ,	
220201		TRAVEL AND TRANSPORT GENERAL			
22020102	70961	LOCAL TRAVEL AND TRANSPORT: OTHERS	8,749,810.25	9,000,000.00	Subsidiary Service to Education
220202		UTILITIES -GENERAL			
22020201	70961	ELECTRICITY CHARGES	-	100,000.00	Subsidiary Service to Education
22020202	70961	TELEPHONE CHARGES	-	100,000.00	Subsidiary Service to Education
22020203	70961	INTERNET ACCESS CHARGES		100,000.00	Subsidiary Service to Education
220203		MATERIALS & SUPPLY GENERAL			
22020301	70961	OFFICE STATIONERIES/COMPUTER CONSUMABLES	750,982.63	1,500,000.00	Subsidiary Service to Education
22020303	70961	NEWSPAPERS	_	50,000.00	Subsidiary Service to Education
22020304	70961	MAGAZINES AND PERIODICALS	_	50,000.00	Subsidiary Service to Education
220204		MAINTENANCE SERVICES-GENERAL			
22020401	70961	MAINTENANCE OF MOTOR VEHICLE/TRANSPORT EQUIPMENT	-	100,000.00	Subsidiary Service to Education
22020402	70961	MAINTAINANCE OF OFFICE FURNITURE	_	100,000.00	Subsidiary Service to Education
22020403	70961	MAINTENANCE OF OFFICE BUILDING/RESIDENTIAL QUARTERS	-	50,000.00	Subsidiary Service to Education
22020404	70961	MAINTENANCE OF OFFICE/IT EQUIPMENT		50,000.00	Subsidiary Service to Education
22020406	70961	OTHER MAINTENANCE SERVICES	-	100,000.00	Subsidiary Service to Education
220205		TRAINING - GENERAL			
22020501	70961	LOCAL TRAINING			Subsidiary Service to

TOTAL		RECURRENT COST FOR CODE: 051705500100	182,127,353.37	181,160,090.12	
		TOTAL OVERHEAD COST	12,167,160.38	15,000,000.00	
22021032	70961	FARE, FESTIVAL, EXPO AND SUMMIT (JCCE MEETING)	-	250,000.00	Subsidiary Service to Education
22021029	70961	OTHER EXPENSES	1,506,367.50	1,000,000.00	Subsidiary Service to Education
22021022	70961	PLANNING, MONITORING AND EVALUATION	940,000.00	1,000,000.00	Subsidiary Service to Education
22021007	70961	WELFARE PACKAGES	_	50,000.00	Subsidiary Service to Education
22021001	70961	REFRESHMENT& MEALS	_	50,000.00	Subsidiary Service to Education
220210		MISCELLANEOUS EXPENSES - GENERAL			
22020803	70961	PLANT/GENERATOR FUEL COST	_	50,000.00	Subsidiary Service to Education
220207	70961	FUEL & LUBRICANTS - GENERAL			
220207		CONSULTING & PROFESSIONAL SERVICE-GENERAL		,	
22020605	70961	CLEANING/FUMIGATION SERVICE	-	500,000.00	Subsidiary Service to Education
22020601	70961	SECURITY SERVICES	-	500,000.00	Subsidiary Service to Education
			220,000.00	300,000.00	Education

Agency Code:	Function	Agency Name: Board For Technical And			
051705500100	Code	Vocational Education (BOTAVED)	Actual 2021	Budget 2021	Function

NOTE NO.87B	Economic					
110.071	Code					
	23		CAPITAL EXPENDITURE			
	230101		PURCHASE OF FIXED ASSETS - GENERAL			
	23010105	70961	PURCHASE OF MOTOR VEHICLE	0.00	10,000,000.00	Subsidiary Service to Education
	23010108	70961	PURCHASE OF BUSES	0.00	14,000,000.00	Subsidiary Service to Education
	23010112	70961	PURCHASE OF OFFICE FURNITURE & FITTINGS	0.00	4,000,000.00	Subsidiary Service to Education
	23010113	70961	PURCHASE OF COMPUTERS	0.00	2,000,000.00	Subsidiary Service to Education
	23010114	70961	PURCHASE OF COMPUTERS PRINTERS	0.00	1,000,000.00	Subsidiary Service to Education
	23010115	70961	PURCHASE OF PHOTOCOPYING MACHINES	0.00	1,000,000.00	Subsidiary Service to Education
	23010119	70961	PURCHASE OF POWER GENERATING SETS	0.00	200,000.00	Subsidiary Service to Education
	23010124	70961	PURCHASE OF TEACHING / LEARNING AID EQUIPMENT	0.00	100,000,000.00	Subsidiary Service to Education
	23010126	70961	PURCHASE OF SPORTING/GAMING EQUIPMENT	0.00	1,200,000.00	Subsidiary Service to Education
	23010144	70961	PURCHASE OF ELECTRONIC/ELECTRICAL EQUIPMENTS	188000.00	600,000.00	Subsidiary Service to Education
	23010148	70961	PURCHASE OF BOOKS	0.00	10,000,000.00	Subsidiary Service to Education
	230201		CONSTRUCTION/PROVISION OF FIXED ASSETS- GENERAL			
	23020107A	70961	CONSTRUCTION/PROVISION OF PUBLIC SCHOOLS (VOCATIONAL CENTRES)	0.00	12,000,000.00	Subsidiary Service to Education

TOTAL	143000000		5,762,707.50	650,000,000.00	
23050110	145000000	EDUCATIONAL PROGRAMMES	5187670.00	170,000,000.00	Education
	70961				Subsidiary Service to
23050109	70961	SPECIAL PROJECTS AND ASSIGNMENTS	0.00	63,000,000.00	Subsidiary Service to Education
23050102	70961	PURCHASE OF COMPUTER SOFTWARE			
230501		ACQUISITION OF NON TANGIBLE ASSETS			
23030121	70961	REHABILITATION/REPAIRS OF OFFICE BUILDINGS	387037.50	15,000,000.00	Subsidiary Service to Education
23030106	70961	REHABILITATION/REPAIRS OF PUBLIC SCHOOL	0.00	60,000,000.00	Subsidiary Service to Education
230301		REHABILITATION AND REPAIRS OF FIXED ASSSETS - GENERAL			
23020127	70961	CONSTRUCTION OF ICT INFRASTRUCTURE	0.00	74,000,000.00	Subsidiary Service to Education
23020118	70961	CONSTRUCTION/PROVISION OF INFRASTRUCTURES (FURNITURE & FENCING)	0.00	25,000,000.00	Subsidiary Service to Education
23020111	70961	CONSTRUCTION/ PROVISION OF LIBRARY MATERIALS	0.00	7,000,000.00	Subsidiary Service to Education
23020107B	70961	CONSTRUCTION/PROVISION OF PUBLIC SCHOOLS (TECHNICAL COLLEGES)	0.00	80,000,000.00	Subsidiary Service to Education

	Agency Code: 052100100100	Function Code	Agency Name: Ministry of Health	Actual 2021	Budget 2021	Function
NOTE NO.88	Economic Code					

21		PERSONNEL COST			
2101					
210101		SALARIES AND WAGES			
	70731		326,350,922.36	330,921,444.17	General Hospital
21010101		SALARY			Services
Sub Total			326,350,922.36	330,921,444.17	
2202		OVERHEAD COST			
220201		TRAVELS & TRANSPORT - GENERAL			
	70731	LOCAL TRAVEL &TRANSPORT:	3,250,000.00		General Hospital
22020102		OTHERS		3,250,000.00	Services
220202		UTILITIES GENERAL			
22020201	70731	ELECTRICITY CHARGES		-	
	70731				General Hospital
22020202		TELEPHONE CHARGES	665,000.00	670,000.00	Services
					General Hospital
22020203		INTERNET ACCESS CHARGES	760,000.00	760,000.00	Services
220203	70731	MATERIALS & SUPPLIES - GENERAL			
	70731	OFFICE STATIONERIES/COMPUTER			General Hospital
22020301		CONSUMABLES	2,480,000.00	2,500,000.00	Services
22020202	70731		225 000 00	225 000 00	General Hospital
22030303		NEWSPAPER	325,000.00	325,000.00	Services
22020307		DRUGS/LABORATORY/MEDICAL SUPPLIES		845,000.00	General Hospital Services
22020307		MAINTENANCE SERVICES -		843,000.00	SCIVICES
220204		GENERAL			
	70731	MAINTENANCE OF MOTOR VEHICLE /			General Hospital
22020401		TRANSPORT EQUIPMENT	1,300,000.00	1,300,000.00	Services
	70731				General Hospital
22020402		MAINTENANCE OF OFFICE FURNITURE	1,300,000.00	1,300,000.00	Services
	70731	MAINTENANCE OF OFFICE /IT			General Hospital
22020404		EQUIPMENT	2,268,950.00	2,275,000.00	Services
22020404	70731	MAINTENANCE OF	1 20 4 000 000	1 200 000 00	General Hospital
22020404		PLANTS/GENERATORS	1,296,000.00	1,300,000.00	Services

220205		TRAINING - GENERAL			
	70731				General Hospital
22020501		LOCAL TRAINING	3,248,585.28	3,250,000.00	Services
220206		<b>OTHER SERVICES - GENERAL</b>			
	70731	CLEANING AND FUMIGATION			General Hospital
22020605		SERVICES	1,342,000.00	3,000,000.00	Services
		CONSULTING & PROFESSIONAL			
220207		SERVICES - GENERAL			
	70731				General Hospital
22020709		CONSULTANCY SERVICES/FEES		1,900,000.00	Services
		MISCELLANEOUS EXPENSES -			
220210		GENERAL			
	70731				General Hospital
22021001		<b>REFRESHMENT &amp; MEALS</b>	620,000.00	650,000.00	Services
	70731				General Hospital
22021004		MEDICAL EXPENSES - LOCAL	13,901,888.99	20,500,000.00	Services
	70731				General Hospital
22021007		WELFARE PACKAGES	367,627.00	650,000.00	Services
	70731				General Hospital
22021021		SPECIAL DAYS/CELEBRATIONS	637,100.00	650,000.00	Services
	70731	PLANNING, MONITORING &			General Hospital
22021022		EVALUATION	1,300,000.00	1,300,000.00	Services
	70731				General Hospital
22021023		RESEARCH & DOCUMENTATION	325,000.00	325,000.00	Services
	70731				General Hospital
22021029		OTHER EXPENSES	325,000.00	325,000.00	Services
	70731				General Hospital
22020601		SECURITY SERVICE		1,625,000.00	Services
	70731	PUBLIC ENLIGHTENMENT			General Hospital
22021030		PROGRAMME	475,000.00	690,000.00	Services
	70731				General Hospital
22021032		FAIR,FESTIVAL, EXPO & SUMMIT	195,000.00	610,000.00	Services
		TOTAL OVERHEAD COST	36,382,151.27	50,000,000.00	

	<b>RECURRENT COST FOR CODE :</b>			
TOTAL	052100100100	362,733,073.63	380,921,444.17	

	Agency Code: 0052100100100	Function Code	Agency Name: Ministry of Health	Actual 2021	Budget 2021	Function
NOTE NO.88B	Economic Code					
	23		CAPITAL EXPENDITURE			
	230101		PURCHASE OF FIXED ASSETS- GENERAL			
	23010105	70731	PURCHASE OF MOTOR VEHICLES	0.00	48,000,000.00	General Hospital Services
	23010122	70731	PURCHASE OF HEALTH/MEDICAL EQUIPMENT	155,449,732.90	200,000,000.00	General Hospital Services
	230201		CONSTRUCTION/PROVISION OF FIXED ASSETS - GENERAL			
	23020106	70731	CONSTRUCTION/PROVISION OF HOSPITALS/HEALTH CENTRES	0.00	50,000,000.00	General Hospital Services
	230301		REHABILITATION/REPAIRS OF FIXED ASSETS - GENERAL			
	23030105	70731	REHABILITATION/REPAIRS - HOSPITAL/HEALTH CENTRES	53,081,027.08	184,000,000.00	General Hospital Services
	230501		ACQUISITION OF NON TANGIBLE ASSETS			
	23050109	70731	SPECIAL PROJECTS AND ASSIGNMENTS	1,305,972,374.94	663,000,000.00	General Hospital Services
	23050112	70731	COUNTERPART FUNDING	0.00	55,000,000.00	General Hospital Services
	TOTAL			1,514,503,134.92	1,200,000,000.00	

	Agency Code : 052110200100	Function Code	Agency Name:Oyo State Hospitals' Management Board	Actual 2021	Budget 2021	Function
NOTE NO.89	Economic Code					
	21		PERSONNEL COST			
	2101		SALARY			
	210101		SALARIES AND WAGES			
	21010101	70731	SALARY	6,017,931,086.69	7,000,000,000.00	General Hospital Services
	Sub-Total			6,017,931,086.69	7,000,000,000.00	
	2202		OVERHEAD COST			
	220201		TRAVEL AND TRANSPORT- GENERAL			
	22020102	70731	LOCAL TRAVEL & TRANSPORT: OTHERS	49,567,571.37	60,500,000.00	General Hospital Services
	220203		MATERIALS & SUPPLIES - GENERAL			
	22020301	70731	OFFICE STATIONERIES / COMPUTER CONSUMABLES	1,352,126.00	3,000,000.00	General Hospital Services
	220204		MAINTENANCE SERVICES - GENERAL			
	22020401	70731	MAINTENANCE OF MOTOR VEHICLE / TRANSPORT EQUIPMENT		2,000,000.00	General Hospital Services
	22020403	70731	MAINTENANCE OF OFFICE BUILDING/ RESIDENTIAL QUARTERS	0.00	10,000,000.00	General Hospital Services
	220205		TRAINING - GENERAL			
	22020501	70731	LOCAL TRAINING	659,000.00	2,000,000.00	General Hospital Services
	220206		OTHER SERVICES- GENERAL			
	220207		CONSULTING AND PROFESSIONAL			

TOTAL		052110200100	, , - ,	, , , , , , , , , , , , , , , , , , , ,	
		RECURRENT COST FOR CODE:	6,071,343,521.06	7,150,000,000.00	
		TOTAL OVERHEAD COST	53,412,434.37	150,000,000.00	
22021029		OTHER EXPENSES			Services
	70731		1,333,737.00	22,000,000.00	General Hospital
22021001		<b>REFRESHMENT &amp; MEALS</b>			Services
	70731		500,000.00	500,000.00	General Hospital
220210		GENERAL			
		MISCELLANEOUS EXPENSES-			
22020709		CONSULTANCY SERVICE/FEES			Services
	70731		0.00	50,000,000.00	General Hospital
		SERVICES-GENERAL			

#### NOTES TO THE GENERAL PURPOSE FINANCIAL STATEMENTS FOR THE YEAR ENDED 31ST DECEMBER, 2021 - CONTD DETAILS OF CAPITAL EXPENDITURE CONTD

			CONTD			
	Agency Code: 052110200100	Function Code	Agency Name :Oyo State Hospitals' Management Board	Actual 2021	Budget 2021	Function
NOTE						
NO.89B	23		CAPITAL EXPENDITURE			
			PURCHASE OF FIXED ASSET'S			
	230101		GENERAL			
		70731		0.00	65,000,000.00	General Hospital
	23010105		PURCHASE OF MOTOR VEHICLES			Services
	23010106		PURCHASE OF VANS	0.00	0	
			PURCHASE OF OFFICE FURNITURES	0.00	5000000	
	23010112		AND FITTINGS			
	23010113		PURCHASE OF COMPUTERS	0.00	0	
		70731	PURCHASE OF POWER GENERATING	0.00	1,500,000.00	General Hospital
	23010119		SET			Services
		70731	PURCHASE OF HEALTH/ MEDICAL			General Hospital
	23010122		EQUIPMENT	0.00	23,500,000.00	Services

		70731	CONSTRUCTION / PROVISION OF			General Hospital
	23020101		OFFICE BUILDINGS	0.00	15,000,000.00	Services
				0.00		
	TOTAL				110,000,000.00	

	Agency code: 052100300101	Function Code	Agency Name: Oyo State Primary Health Care Board	Actual 2021	Budget 2021	Function
NOTE NO.90	Economic Code					
	21		PERSONNEL COST			
	2101		SALARY			
	210101		SALARIES & WAGES			
	21010101	70731	SALARY	71,620,143.18	75,075,582.53	General Hospital Services
	Sub Total			71,620,143.18	75,075,582.53	
	2202		OVERHEAD COST			
	220201		TRAVELS & TRANSPORT - GENERAL			
	22020102	70731	LOCAL TRAVEL & TRANSPORT: OTHERS	824,664.73	1,000,000.00	General Hospital Services
	220203		MATERIALS & SUPPLIES - GENERAL			
	22020301	70731	OFFICE STATIONERIES/COMPUTER CONSUMABLES	446,475.00	600,000.00	General Hospital Services
	220204		MAINTENANCE SERVICES - GENERAL			
	22020401	70731	MAINTENANCE OF MOTOR VEHICLE / TRANSPORT EQUIPMENT	0.00	1,000,000.00	General Hospital Services
	22020406	70731	OTHER MAINTENANCE SERVICES	380,435.50	500,000.00	General Hospital Services

220206		<b>OTHER SERVICES - GENERAL</b>			
	70731		1,000,000.00	1,000,000.00	General Hospital
22020710		EXTERNAL AUDIT FEE			Services
		MISCELLANEOUS EXPENSES -			
220210		GENERAL			
	70731	HONORARIUM & SITTING	0.00	1,000,000.00	General Hospital
22021002		ALLOWANCE			Services
	70731		0.00	100,000.00	General Hospital
22021007		WELFARE PACKAGES			Services
	70731		0.00	400,000.00	General Hospital
22021021		SPECIAL DAYS/CELEBRATIONS			Services
	70731	PLANNING, MONITORING &	0.00	2,000,000.00	General Hospital
22021022		EVALUATION			Services
	70731		587,700.00	2,000,000.00	General Hospital
22021029		OTHER EXPENSES			Services
	70731	PUBLIC ENLIGHTENMENT	0.00	400,000.00	General Hospital
22021030		PROGRAMME			Services
	70731	CONTINGENCIES-OTHER RECURRENT	200,000.00	90,000,000.00	General Hospital
22021033		COSTS			Services
		TOTAL OVERHEAD COST	3,439,275.23	100,000,000.00	
		RECURRENT COST FOR CODE :	75,059,418.41	175,075,582.53	
TOTAL		052100300101		-,,	

	Agency code: 052100300101	Function Code	Agency Name: Oyo State Primary Health Care Board	Actual 2021	Budget 2021	Function
NOTE: NO.90B	Economic Code				¥	
	23		CAPITAL EXPENDITURE			
			PURCHASE OF FIXED ASSETS-			
	230101		GENERAL			

	70731		0.00	25,000,000.00	General Hospital
23010105		PURCHASE OF MOTOR VEHICLES			Services
	70731	PURCHASE OF OFFICE FURNITURE	199,640.00	1,250,000.00	General Hospital
23010112		AND FITTINGS			Services
	70731		0.00	750,000.00	General Hospital
23010113		PURCHASE OF COMPUTERS			Services
	70731				General Hospital
23010114		PURCHASE OF COMPUTER PRINTERS			Services
	70731	PURCHASE OF PHOTOCOPY			General Hospital
23010115		MACHINES			Services
	70731	PURCHASE OF OTHER OFFICE			General Hospital
23010146		EQUIPMENTS			Services
		<b>REHABILITATION/REPAIRS OF</b>			
230301		FIXED ASSETS - GENERAL			
	70731	REHABILITATION/REPAIRS -	0.00	30,000,000.00	General Hospital
23030105		HOSPITAL/HEALTH CENTRES			Services
	70731	REHABILITATION/REPAIRS OF OFFICE	0.00	10,000,000.00	General Hospital
23030121		BUILDINGS			Services
		ACQUISITION OF NON TANGIBLE			
230501		ASSETS			
	70731	SPECIAL PROJECTS AND	200,000.00	135,000,000.00	General Hospital
23050109	70731	ASSIGNMENTS	200,000.00	155,000,000.00	Services
	70731	COUNTERPART FUNDING	28,745,850.00	150,000,000.00	General Hospital
23050112	70731	COUNTERIARTI UNDING	20,745,050.00	150,000,000.00	Services
	70731	CONTINGENCIES-CAPITAL	0.00	60,000,000.00	General Hospital
23050119	10151				Services
TOTAL			29,145,490.00	412,000,000.00	

Agency Code:	Function	Agency Name: Oyo State College of			
052101100101	Code	Nursing and Midwifery	Actual 2021	Budget 2021	Function

NOTE NO.91	Economic Code					
	21		PERSONNEL COST			
	2101		SALARY			
	210101		SALARY AND WAGES			
	21010101	70731	SALARY	181,408,197.87	215,710,978.49	General Hospital Services
	SUB-TOTAL			181,408,197.87	215,710,978.49	
	2201		OVERHEAD COST			
	220201		TRAVEL & TRANSPORT GENERAL			
	22020102	70731	LOCAL TRAVEL & TRANSPORT: OTHERS	4,272,191.35	70,000,000.00	General Hospital Services
			TOTAL OVERHEAD COST	4,272,191.35	70,000,000.00	
			RECURRENT COST FOR CODE:- 052110400100	185,680,389.22	285,710,978.49	

	Agency Code: 052101100101	Function Code	Agency Name: Oyo State College of Nursing and Midwifery	Actual 2021	Budget 2021	Function
NOTE NO.91B	Economic Code					
	23		CAPITAL EXPENDITURE			
			PURCHASE OF FIXED ASSTES-			
	230101		GENERAL			
		70731	PURCHASE OF OFFICE FURNITURE	0.00	8,000,000.00	General Hospital
	23010112	70731	AND FITTINGS			Services
		70731		0.00	10,000,000.00	General Hospital
	23010113	/0/31	PURCHASE OF COMPUTERS			Services

	70731	PURCHASE OF TEACHING/LEARNING	0.00	1,000,000.00	General Hospital
23010124	70751 A	AID EQUIPMENT			Services
	70731	PURCHASE OF LIBRARY BOOKS &	0.00	2,000,000.00	General Hospital
23010125	70731	EQUIPMENT			Services
		CONSTRUCTION/PROVISION OF			
230201		FIXED ASSETS-GENERAL			
	70731	CONSTRUCTION/PROVISION OF	0.00	12,000,000.00	General Hospital
23020101	70751	OFFICE BUILDINGS			Services
	70731	CONSTRUCTION/PROVISION OF	0.00	16,000,000.00	General Hospital
23020111	70751	LIBRARIES			Services
	70731	CONSTRUCTION/PROVISION OF	0.00	35,000,000.00	General Hospital
23020118	/0/31	INFRASTRUCTURE			Services
		TOTAL - CAPITAL EXPENDITURE	0.00	84,000,000.00	
		·		-	

	Agency Code 052110600100	Function Code	Agency Name: Oyo State College of Health Science and Technology	Actual 2021	Budget 2021	Function
NOTE NO.92	Economic Code					
	21		PERSONNEL COST			
	2101		SALARY			
	210101		SALARIES AND WAGES			
	21010101	70731	SALARY	107,002,962.47	137,130,847.25	General Hospital Services
	Sub-Total			107,002,962.47	137,130,847.25	
	2202		OVERHEAD COST			
	220201		TRAVEL AND TRANSPORT- GENERAL			
	22020101	70731	LOCAL TRAVEL & TRANSPORT:TRAINNING	_	750,000.00	General Hospital Services

		70731	LOCAL TRAVEL & TRANSPORT:			General Hospital
22	020102	70731	OTHERS	-	750,000.00	Services
		70731	INTERNATIONAL TRAVEL &	100.000.00	<b>7</b> 00 000 00	General Hospital
	020103		TRANSPORT: TRAINING	190,000.00	500,000.00	Services
2	20202		UTILITIES GENERAL			
		70731				General Hospital
22	020202	10101	TELEPHONE CHARGES	-	100,000.00	Services
22	020203	70731	INTERNET ACCESS CHARGES	-	255,000.00	General Hospital Services
	20203		MATERIALS & SUPPLIES - GENERAL			
	20205		OFFICE STATIONERIES / COMPUTER			General Hospital
22	020301	70731	CONSUMABLES	_	400,000.00	Services
	020001				100,000.00	General Hospital
22	020302	70731	BOOKS	_	200,000.00	Services
	020002				200,000.00	General Hospital
22	020304	70731	MAGAZINES & PERIODICALS	_	200,000.00	Services
		50501	PRINTING OF NON SECURITY			General Hospital
22	020305	70731	DOCUMENTS	-	200,000.00	Services
		70731				General Hospital
22	020306	/0/31	PRINTING OF SECURITY DOCUMENTS	-	300,000.00	Services
		70731	DRUGS, LABORATORY, MEDICAL			General Hospital
22	020307	70751	SUPPLIES	-	350,000.00	Services
		70731	TEACHING AIDS/INSRUCTION			General Hospital
22	020310	70731	MATERIALS	-	600,000.00	Services
			MAINTENANCE SERVICES -			
2	20204		GENERAL			
		70731	MAINTENANCE OF MOTOR VEHICLE /			<b>^</b>
22	020401	70751	TRANSPORT EQUIPMENT	-	600,000.00	
		70731				
22	020402	10131	MAINTENANCE OF OFFICE FURNITURE	-	300,000.00	General Hospital Services General Hospital Services General Hospital Services General Hospital
		70731	MAINTENANCE OF OFFICE BUILDING/			
22	020403	10131	RESIDENTIAL QUARTERS	-	400,000.00	Services
		70731	MAINTENANCE OF OFFICE /I.T			General Hospital
22	020404		EQUIPMENT	-	250,000.00	Services

22020405	70731	MAINTENANCE OF PLANTS / GENERATORS		600,000.00	General Hospital Services
<b>22020403</b>		TRAINING-GENERAL	-	000,000.00	Services
220205		I KAIMING-GENEKAL			General Hospital
22020501	70731	LOCAL TRAINING	200,000.00	1,000,000.00	Services
220206		OTHER SERVICES-GENERAL	,		
	70721				General Hospital
22020601	70731	SECURITY SERVICES	-	1,800,000.00	Services
	70731				General Hospital
 22020603	70731	RESIDENTIAL RENT	-	100,000.00	Services
	70731	CLEANING AND FUMIGATION			General Hospital
22020605	70751	SERVICES	-	125,000.00	Services
	70731				General Hospital
 23040106	,,,,,,	BEAUTIFICATION AND LANDSCAPING	-	125,000.00	Services
220207		CONSULTING & PROFESSIONAL SERVICES-GENERAL			
	70731				General Hospital
22020701	70731	FINANCIAL CONSULTING	-	50,000.00	Services
	70731				General Hospital
22020704	70751	ENGINEERING SERVICES	-	100,000.00	Services
	70731				General Hospital
 22020710	10101	EXTERNAL AUDIT FEES	-	650,000.00	Services
 220208		FUEL & LUBRICANTS-GENERAL			
	70731				General Hospital
 22020801	10101	MOTOR VEHICLE FUEL COST	-	650,000.00	Services
	70731	OTHER TRANSPORT EQUIPMENT FUEL			General Hospital
 22020802		COST	-	750,000.00	Services
	70731				General Hospital
 22020803		PLANTS/GENERATORS FUEL COST	-	500,000.00	Services
220210		MISCELLANEOUS EXPENSES- GENERAL			
	70731	HONORARIUM & SITTING			General Hospital
22021002	/0/31	ALLOWANCE		600,000.00	Services
22021003	70731	PUBLICITY & ADVERTISEMENT	-		General Hospital

TOTAL		RECURRENT COST FOR CODE: 052110600100	107,392,962.47	172,130,847.25	
		TOTAL OVERHEAD COST	390,000.00	35,000,000.00	
22021033	70731	CONTINGENCIES - OTHER RECURRENT COST	0.00	500,000.00	General Hospita Services
22021029	70731	OTHER EXPENSES	0.00	500,000.00	General Hospita Service
22021027	70731	DISASTER MANAGEMENT	0.00	150,000.00	General Hospita Service
22021026	70731	EXAMINATION EXPENSES	0.00	350,000.00	General Hospita Service
22021025	70731	ACCREDITATION & SUBSCRIPTION TO EDUCATIONAL BODIES	0	250,000.00	General Hospita Service
22021023	70731	RESEARCH AND DOCUMENTATION	0.00	170,000.00	General Hospita Service
22021022	70731	PLANNING, MONITORING AND EVALUATION	0.00	125,000.00	General Hospita Service
22021021	70731	SPECIAL DAYS/CELEBRATIONS	0	1,000,000.00	General Hospita Service
22021011	70731	RECUITMENT AND APPOINTMENT (SERVICE WIDE)	-	16,000,000.00	General Hospita Service
22021009	70731	SPORTING ACTIVITIES	-	100,000.00	General Hospita Service
22021006	70731	POSTAGES & COURIER SERVICES		50,000.00	General Hospita Service
22021004	70731	MEDICAL EXPENSES-LOCAL/MEDICAL INSURANCE	-	2,250,000.00	General Hospita Service
				350,000.00	Service

#### NOTES TO THE GENERAL PURPOSE FINANCIAL STATEMENTS FOR THE YEAR ENDED 31ST DECEMBER, 2021 - CONTD DETAILS OF CAPITAL EXPENDITURE

	Agency Code 052110600100	Function Code	Agency Name: Oyo State College of Health Science and Technology	Actual 2021	Budget 2021	Function
NOTE NO.92B	Economic Code					
	23		CAPITAL EXPENDITURE			
	230101	70731	PURCHASE OF FIXED ASSETS - GENERAL			
	23010105	70731	PURCHASE OF MOTOR VEHICLES	0.00	5,000,000.00	General Hospital Services
	23010112	70731	PURCHASE OF OFFICE FURNITURE AND FITTINGS	0.00	1,000,000.00	General Hospital Services
	23010113	70731	PURCHASE OF COMPUTERS	0.00	1,000,000.00	General Hospital Services
	23010122	70731	PURCHASE OF HEALTH/MEDICAL EQUIPMENT	0.00	20,000,000.00	General Hospital Services
	23010125	70731	PURCHASE OF LIBRARY BOOKS AND EQUIPMENTS	0.00	2,000,000.00	General Hospital Services
	230301		REHABILITATION/REPAIRS OF FIXED ASSETS - GENERAL			
	23030128	70731	REHABILITATION/REPAIRS -ROADS SIGNS & FURNITURE	0.00	20,000,000.00	General Hospital Services
	230501		ACQUISITION OF NON TANGIBLE ASSETS			
	23050110	70731	EDUCATIONAL PROGRAMMES	0.00	21,500,000.00	General Hospital Services
	TOTAL			0.00	70,500,000.00	

Agency Code:	Function	Agency Name: Oyo State Health Insurance
052100100100	Code	Agency

ce				
	Actual 2021	Budget 2021	Function	

NOTE	]		PERSONNEL COST			
NO.93	21					
	2101		SALARY			
	210101		SALARIES AND WAGES			
			SALARY			General Hospitals
	21010101	70731		28,526,423.31	23,165,988.85	Services
	SUB TOTAL			28,526,423.31	23,165,988.85	
	2202		OVERHEAD COST			
	220201		TRAVEL & TRANSPORT-GENERAL			
	22020102	70731	LOCAL TRAVEL &TRANSPORT:OTHERS	704,441.50	3,000,000.00	General Hospitals Services
	220202		UTILITIES-GENERAL			
	22020203	70731	INTERNET ACCESS-CHARGES	0.00	500,000.00	General Hospitals Services
	220203		MATERIAL & SUPPLY-GENERAL			
	22020301	70731	OFFICE STATIONERIES/COMPUTER CONSUMABLE	0.00	1,000,000.00	General Hospitals Services
	22020303	70731	NEWSPAPER	0.00	500,000.00	General Hospitals Services
	220204		MAINTENANCE OF SERVICES- GENERAL			
	22020401	70731	MAINTENANCE OF MOTOR VEHICLE/TRANSPORT EQUIPMENT	0.00	3,000,000.00	General Hospitals Services
	22020406	70731	OTHER MAINTENANCE	0.00	1,500,000.00	General Hospitals Services
	220205		TRAINING - GENERAL			
	22020501	70731	LOCAL TRAINING	0.00	1,000,000.00	General Hospitals Services
	22020502	70731	INTERNATIONAL TRAINING	0.00	1,500,000.00	General Hospitals Services
	220206		OTHER SERVICE - GENERAL			
	22020601	70731	SECURITY SERVICE	0.00	500,000.00	General Hospitals

					Services
	70731	CLEANING/FUNMIGATION SERVICE	0.00	500,000.00	General Hospitals
22020605					Services
		CONSULTATION & PROFESSIONAL			
220207		SERVICE-GENERAL			
	70731	LEGAL SERVICE	0.00	1,000,000.00	General Hospitals
22020703					Services
	70731	CONSULTANCY SERVICE/FEE	0.00	2,000,000.00	General Hospitals
22020709					Services
220208		FUEL & LUBRICATIONS - GENERAL			
	70731	PLANT/GENERATOR FUEL COST	0.00	1,000,000.00	General Hospitals
22020803					Services
		MISCELLANEOUS EXPENSES			
220210		GENERAL			
	70731	REFRESHMENT & MEAL (SERVICE OF	0.00	1,000,000.00	General Hospitals
22021001		MEETINGS)			Services
	70731	HONORARIUM & SITTING	0.00	1,000,000.00	General Hospitals
22021002		ALLOWANCE			Services
		PUBLICITY & ADVERTISEMENT	0.00	1,000,000.00	General Hospitals
22021003					Services
			704,441.50	20,000,000.00	
		RECCURENT COST CODE:	29,230,864.81	43,165,988.85	
TOTAL		052100100100	. ,		

			NOTES TO THE GENERAL PURPOSE FI DECEMBER, 2021 - CONTD DETAILS OF CAPITAL EXPENDITURE	NANCIAL STATEMI	ENTS FOR THE YE	AR ENDED 31ST
	Agency Code: 052100100100	Function Code	Agency Name: Oyo State Health Insurance Agency	Actual 2021	Budget 2021	Function
NOTE						
NO.93B	23		CAPITAL EXPENDITURE			
			PURCHASE OF FIXED ASSET			
	230101		GENERAL			

NOTE NO.94	051400100100 Economic Code 21 2101 210101 21010101 Sub Total 2202	Function Code           71041           71041           71041           71041           71041           71041           71041	Community Development Social Welfare         And Poverty Alleviation         PERSONNEL COST         SALARY         SALARY         OVERHEAD COST         TRAVEL AND TRANSPORT-	Actual 2021	Budget 2021 157,452,842.03 157,452,842.03	Function Family And Children
	Economic Code           21           2101           210101	Code 71041 71041 71041 71041	Community Development Social Welfare And Poverty Alleviation           PERSONNEL COST           SALARY           SALARIES AND WAGES           SALARY	142,775,432.01	157,452,842.03	
	Economic Code 21 2101 210101	Code 71041 71041 71041	Community Development Social Welfare And Poverty Alleviation           PERSONNEL COST           SALARY           SALARIES AND WAGES	142,775,432.01		
	Economic Code 21 2101	Code 71041 71041	Community Development Social Welfare And Poverty Alleviation           PERSONNEL COST           SALARY	Actual 2021	Budget 2021	Function
	Economic Code 21	Code 71041 71041	Community Development Social Welfare And Poverty Alleviation           PERSONNEL COST	Actual 2021	Budget 2021	Function
	Economic Code	Code 71041	Community Development Social Welfare And Poverty Alleviation	Actual 2021	Budget 2021	Functior
	Economic	Code	Community Development Social Welfare	Actual 2021	Budget 2021	Function
	051400100100		Community Development Social Welfare	Actual 2021	Budget 2021	Function
	Agency Code:	<b>F</b> 4	Agency Name: Ministry of Women Affairs			
	````		NOTES TO THE GENERAL PURPOSE FIN DECEMBER, 2021 - CONTD SOCIAL SECTOR-CONTD	ANCIAL STATEMEN	NTS FOR THE YEA	AR ENDED 31ST
	TOTAL			0.00	40,000,000.00	
	23050109	70731	SPECIAL PROJECT & ASSIGNMENT	0.00	3,000,000.00	General Hospitals Services
	230501		ACQUISITION OF NON TANGIBLE ASSETS			General Hospitals Services
	23030127	70731	REHABILITATION AND REPAIR OF ICT	0.00	9,000,000.00	General Hospitals Services
	23030121	70731	REHABILITATION AND REPAIR OF OFFICES	0.00	6,000,000.00	General Hospitals Services
	230301		REHABILITATION AND REPAIR OF FIXED ASSETS GENERAL			General Hospitals Services
	23010122	70731	PURCHASE OF HEALTH/MEDICAL EQUIPMENTS	0.00	7,000,000.00	General Hospital Service
	23010105	70731	PURCHASE OF MOTOR VEHICLE	0.00	15,000,000.00	General Hospitals Services

		LOCAL TRAVEL AND TRANSPORT:			
22020102	71041	OTHERS	7,000,000.00	7,000,000.00	Family And Children
220202	71041	ULTILITIES GENERAL			
22020202	71041	TELEPHONE CHARGES	0.00	100,000.00	Family And Children
220203	71041	MATERIALS AND SUPPLIES - GENERAL			
 	,1011	OFFICE STATIONERIES / COMPUTER			
22020301	71041	CONSUMABLES	1,018,415.00	2,000,000.00	Family And Children
220204	71041	MAINTENANCE SERVICE - GENERAL			•
		MAINTENANCE OF MOTOR			
22020401	71041	VEHICLE/TRANSPORT EQUIPMENT	0.00	2,000,000.00	Family And Children
22020402	71041	MAINTENANCE OF OFFICE FURNITURE	0.00	1,500,000.00	Family And Children
22020403	71041	MAINTENANCE OF OFFICE BUILDING/RESIDENT	381,352.50	1,500,000.00	Family And Children
22020103	,1011	MAINTENANCE OF OFFICE /IT	501,552.50	1,200,000.00	Tuning Tina Chinaron
22020404	71041	EQUIPMENT	538,190.00	1,000,000.00	Family And Children
22020405	71041	MAINTENANCE OF PLANT/GEN	0.00	1,000,000.00	Family And Children
 220205	71041	TRAINING - GENERAL	0.00	1,000,000100	
	/1011				
22020501	71041	LOCAL TRAINING	2,481,000.00	10,000,000.00	Family And Children
220206	71041	OTHER SERVICES- GENERAL			
22020601	71041	SECURITY SERVICES	0.00	1,000,000.00	Family And Children
22020605	71041	CLEANING/FUMIGATION	70,000.00	1,000,000.00	Family And Children
220207	71041	CONSULTING AND PROFESSIONAL SERVICES-GENERAL		,,	, , , , , , , , , , , , , , , , , , ,
 220207	/1041	SERVICES-GENERAL			
22020703	71041	LEGAL SERVICES	0.00	500,000.00	Family And Children
22020711	71041	PROFESSIONAL FEES	0.00	500,000.00	Family And Children

220210	71041	MISCELLANEOUS EXPENSES GENERAL			
22021001	71041	REFRESHMENT AND MEALS	0.00	1,000,000.00	Family And Children
22021002	71041	PUBLICITY AND ADVERTISEMENT	0.00	2,000,000.00	Family And Children
22021007	71041	WELFARE PACKAGES	17,091,000.00	120,000,000.00	Family And Children
22021019	71041	MEDICAL EXPENSES- LOCAL	0.00	2,000,000.00	Family And Children
22021021	71041	SPECIAL DAYS/ CELEBRATIONS	19,441,500.00	23,000,000.00	Family And Children
22021022	71041	PLANNING, MONITORING AND EVALUATION	0.00	1,000,000.00	Family And Children
22021029	71041	OTHER EXPENSES	39,566,000.00	58,500,000.00	Family And Children
22021030	71041	PUBLICITY ENLIGHTMENT PROGRAMME	0.00	1,400,000.00	Family And Children
22021032	71041	FAIR, FESTIVAL, EXPO AND SUMMIT	0.00	8,000,000.00	Family And Children
22021033	71041	CONTINGENCIES - OTHER RECURRENT COST	3,262,500.00	4,000,000.00	Family And Children
		TOTAL OVERHEAD COST	90,849,957.50	250,000,000.00	
TOTAL		RECCURENT COST CODE: 052100100100	233,625,389.51	407,452,842.03	
-		NOTES TO THE GENERAL PURPOSE FI	NANCIAL STATEME	NTS FOR THE YEA	AR ENDED 31ST
-		DECEMBER, 2021 - CONTD DETAILS OF CAPITAL EXPENDITURE			
Agency Code	Function	Agency Name: Women Affairs Community Development Social Welfare.			
051400100100	Code	& Poverty Alleviation	Actual 2021	Budget 2021	Function

NOTE		71041				FAMILY AN
NO.94B	23		CAPITAL EXPENDITURE			CHILDRE
		71041	PURCHASE OF FIXED ASSET			FAMILY AN
	230101		GENERAL			CHILDRE
		71041		0.00	35,000,000.00	FAMILY AN
	23010105		PURCHASE OF MOTOR VEHICLES			CHILDRE
		71041	PURCHASE OF OFFICE FURNITURE	182,750.00	500,000.00	FAMILY AN
	23010112		AND FITTINGS			CHILDRE
		71041	PURCHASE OF POWER GENERATING	0.00	500,000.00	FAMILY AN
	23010119		SET			CHILDRE
		71041	PURCHASE OF HEALTH /MEDICAL	0.00	12,000,000.00	FAMILY AN
	23010122		EQUIPMENT			CHILDRE
		71041	CONSTRUCTION/PROVISION OF			FAMILY AN
	230201		FIXED ASSETS-GENERAL			CHILDRE
		71041	CONSTRUCTION/PROVISION OF	0.00	0.00	FAMILY AN
	23020101		OFFICE BUILDINGS			CHILDRE
		71041	CONSTRUCTION/PROVISION OF	0.00	500,000.00	FAMILY AN
	23020105		WATER FACILITIES			CHILDRE
		71041	CONSTRUCTION/PROVISION OF	0.00	11,000,000.00	FAMILY AN
	23020118		INFRASTRUCTURE			CHILDRE
		71041	<b>REHABILITATION/REPAIR OF FIXED</b>			FAMILY AN
	230301		ASSET-GENERAL			CHILDRE
		71041	<b>REHABILITATION / REPAIR OF</b>	0.00	10,000,000.00	FAMILY AN
	23030101		RESIDENTIAL BUILDING			CHILDRE
		71041	<b>REHABILITATION / REPAIR OF OFFICE</b>	0.00	2,000,000.00	FAMILY AN
	23030121		BUILDINGS			CHILDRE
		71041	ACQUSITION OF NON TANGIBLE			FAMILY AN
	230501		ASSET			CHILDRE
		71041		0.00	500,000.00	FAMILY AN
	23050119		CONTINGENCIES CAPITAL			CHILDRE
	TOTAL:			182,750.00	72,000,000.00	

		SOCIAL SECTOR-CONTD							
	Agency Code 053500100100	Function Code	Agency Name: Ministry of Environment And Natural Resources	Actual 2021	Budget 2021	Function			
NOTE NO.95	Economic Code		Details of Expenditure						
	21		PERSONNEL COST						
	2101		SALARY						
	2101		SALARY AND WAGES						
						General Personnel			
	21010101	70131	SALARY	314,094,531.35	224,294,326.77	Services			
	Sub-Total			314,094,531.35	224,294,326.77				
	2202		OVERHEAD COST						
	220201		TRAVEL & TRANSPORT - GENERAL						
			LOCAL TRAVEL & TRANSPORT:			General Personnel			
	22020101	70131	TRAINING	1,828,000.06	2,000,000.00	Services			
			LOCAL TRAVEL & TRANSPORT:			General Personnel			
	22020102	70131	OTHERS	13,000,000.00	13,000,000.00	Services			
	220203		MATERIALS AND SUPPLIES - GENERAL						
			OFFICE STATIONERIES/COMPUTER			General Personnel			
	22020301	70131	CONSUMABLES	1,944,418.67	2,000,000.00	Services			
	22020305	70131	PRINTING OF NON SECURITY DOCUMENTS		100,000.00	General Personnel Services			
	220204		MAINTENANCE SERVICES - GENERAL						
	22020401	70131	MAINTENANCE OF MOTOR VEHICLE / TRANSPORT EQUIPMENT	2,007,342.24	2,050,000.00	General Personnel Services			
	22020402	70131	MAINTENANCE OF OFFICE FURNITURE	· · · · ·	50,000.00	General Personnel Services			
	22020403	70131	MAINTENANCE OF OFFICE BUILDING / RESIDENTIAL QUARTERS		100,000.00	General Personnel Services			
	22020404	70131	MAINTENANCE OF OFFICE / IT EQUIPMENTS		100,000.00	General Personnel Services			

	1	MAINTENANCE OF PLANTS			General Personnel
22020405	70131	/GENERATORS	558,410.32	600,000.00	Services
					General Personnel
22020406		OTHER MAINTENANCE SERVICES	4,954,998.85	5,000,000.00	Services
220205	70131	TRAINING GENERAL			
		LOCAL TRAINING			General Personnel
22020501	70131		880,000.00	1,000,000.00	Services
		INTERNATIONAL TRAINING			General Personnel
 22020502	70131			1,000,000.00	Services
220206		OTHER SERVICES-GENERAL			
		CLEANING AND FUMIGATION			General Personnel
 22020605	70131	SERVICES	120,000.00	200,000.00	Services
		CONSULTING AND PROFESSIONAL			
220207		SERVICE - GENERAL			
22020702	70121	CONSULTANCY SERVICE	200,000,00	200,000,00	General Personnel
22020703	70131		200,000.00	200,000.00	Services General Personnel
22020803	70131	PLANT / GENERATOR FUEL COST	177,500.00	200,000.00	Services
 22020803	70131	MISCELLANEOUS EXPENSES -	177,500.00	200,000.00	Scivices
220210		GENERAL			
					General Personnel
22021003	70131	PUBLICITY AND ADVERTISEMENTS	200,000.00	200,000.00	Services
					General Personnel
22021007	70131	WELFARE PACKAGES	797,472.00	800,000.00	Services
		CONDUCT OF STAFF PROMOTION			General Personnel
22021013	70131	EXERCISE (SERVICE WIDE)	300,000.00	300,000.00	Services
		SPECIAL DAYS/CELEBRATIONS			General Personnel
22021021	70131		1,000,000.00	1,000,000.00	Services
		PLANNING, MONITORING AND			General Personnel
22021022	70131	EVALUATION	1,000,000.00	1,000,000.00	Services
		RESEARCH AND DOCUMENTATION			General Personnel
 22021023	70131		0.00	100,000.00	Services
22021020	70101	OTHER EXPENSES	116 600 600 00	116 000 000 00	General Personnel
22021029	70131		116,630,600.00	116,900,000.00	Services

		PUBLIC ENLIGHTENMENT			General Personnel
22021030	70131	PROGRAMME	1,000,000.00	1,000,000.00	Services
		EAID EESTICAL EXDO AND SUMMIT			General Personnel
22001032	70131	FAIR, FESTICAL, EAPO AND SUMINIT	1,000,000.00	1,000,000.00	Services
		CONTINGENCIES- OTHER RECURRENT			General Personnel
22021033	70131	COSTS	100,000.00	100,000.00	Services
		TOTAL OVERHEAD COST	147,698,742.14	150,000,000.00	
		RECURRENT COST FOR CODE	461,793,273.49	374,294,326.77	
TOTAL		053500100100			
	22001032 22021033	22001032 70131 22021033 70131	2202103070131PROGRAMME2200103270131FAIR,FESTICAL,EXPO AND SUMMIT2202103370131CONTINGENCIES- OTHER RECURRENT COSTSCONTINGENCIES- OTHER RECURRENT COSTSTOTAL OVERHEAD COSTRECURRENT COST FOR CODE	22021030         70131         PROGRAMME         1,000,000.00           22001032         70131         FAIR,FESTICAL,EXPO AND SUMMIT         1,000,000.00           22021033         70131         CONTINGENCIES- OTHER RECURRENT COSTS         100,000.00           100,000.00         100,000.00         100,000.00         100,000.00           100,000.00         100,000.00         147,698,742.14         147,698,742.14	22021030         70131         PROGRAMME         1,000,000.00         1,000,000.00           22001032         70131         FAIR,FESTICAL,EXPO AND SUMMIT         1,000,000.00         1,000,000.00           22021033         70131         CONTINGENCIES- OTHER RECURRENT COSTS         100,000.00         100,000.00           100,000.00         100,000.00         100,000.00         100,000.00         100,000.00           100         TOTAL OVERHEAD COST         147,698,742.14         150,000,000.00         100,000.00           100         RECURRENT COST FOR CODE         461,793,273.49         374,294,326.77         100,000.00

	Agency Code: 053500100100	Function Code	Agency Name: Ministry of Environment And Natural Resources	Actual 2021	Budget 2021	Function
NOTE NO.95B	Economic Code					
	23		CAPITAL EXPENDITURE			
	230101		PURCHASE OF FIXED ASSETS - GENERAL			
						General Personnel
	23010107 (a)	70131	PURCHASE OF TRUCKS	0.00	16,200,000.00	Services
	23010112	70131	PURCHASE OF OFFICE FURNITURE AND FITTINGS	0.00	3,500,000.00	General Personnel Services
	23010142	70131	PURCHASE OF COMPUTERS & NETWORKING DEVICES/PERIPHERALS (ICT SOFTWARE)	0.00	2,000,000.00	General Personnel Services
			PURCHASE AND INSTALLATION HYDRO-METEROLOGICAL OF GEOLOGICAL/GEOPHYSICAL			General Personnel
	23010149	70131	EQUIPMENT	0.00	2,000,000.00	Services
	230201		CONSTRUCTION/PROVISION OF FIXED ASSETS - GENERAL			

General Personnel			CONSTRUCTION / PROVISION OF		
Services	7,000,000.00	0.00	OFFICE BUILDINGS (NEWMAP)	70131	23020101
General Personnel			CONSTRUCTION / PROVISION OF		
Services	500,000.00		WATER FACILITIES	70131	23020105
			REHABILITATION/REPAIRS OF		
			FIXED ASSETS-GENERAL		230301
			REHABILITATION/REPAIRS-WATER		
General Personnel			FACILITIES(EXISTING DAMS,		
Services	300,000.00	0.00	RESERVOIRS ETC)	70131	23030104
			REHABILITATION OF EXISTING		
General Personnel			ENVIRONMENT HOUSE/ REPAIRS -		
Services	6,000,000.00	0.00	HOSPITAL / HEALTH CENTRES	70131	23030105
General Personnel			REHABILITATION / REPAIRS-		
Services	3,500,000.00	0.00	LABORATORY	70131	23030107
			PRESERVATION OF THE		
			ENVIRONMENT - GENERAL		230401
General Personnel					
Services	30,000,000.00	0.00	EROSION AND FLOOD CONTROL	70131	23040102
General Personnel			SPECIAL PROJECTS AND		
Services	2,000,000.00	0.00	ASSIGNMENTS	70131	23040104
General Personnel			WATER POLLUTION PREVENTION AND		
Services	2,000,000.00	0.00	CONTROL	70131	23040105
General Personnel					
Services	18,000,000.00	1397465.6	BEAUTIFICATION AND LANDSCAPING	70131	23040106
			ACQUISITION OF NON TANGIBLE		
			ASSETS		230501
			SPECIAL PROJECTS AND		
			ASSIGNMENTS(OYO STATE WATER		
			AND ENVIRONMENT SUMMIT		
General Personnel			CLIMATE CHANGE ADATATION		
Services	7,000,000.00	0.00	PROGRAMME TREE PLANTATION etc)	70131	23050109
	100,000,000.00	1,397,465.60			TOTAL

#### NOTES TO THE GENERAL PURPOSE FINANCIAL STATEMENTS FOR THE YEAR ENDED 31ST

#### DECEMBER, 2021 - CONTD

	Agency Code 0535015001001	Function Code	Agency Name:Oyo State Solid Waste Management Authority	Actual 2021	Budget 2021	Function
NOTE NO.95Ci	Economic Code		Details of Expenditure		2	
	2202		OVERHEAD COST			
	220201		TRAVEL & TRANSPORT - GENERAL			
	22020102	70511	LOCAL TRAVEL&TRANSPORT:OTHERS	100,000.00	2,000,000.00	Waste Management
	220202		UTILITIES GENERAL			
	22020201	70511	ELECTRICITY CHARGES	0.00	500,000.00	Waste Management
	220203		MATERIAL AND SUPPLIES-GENERAL			
	22020301	70511	OFFICE STATIONERIES/COMPUTER CONSUMABLES	675,825.00	1,000,000.00	Waste Management
	220204		MAINTENANCE SERVISES-GENERAL			
	22020401	70511	MAINTENANCE OF MOTOR VEHICLES/TRANSPORT EQUIPMENTS	356,900.00	18,500,000.00	Waste Management
	22020402	70511	MAINTENANCE OF OFFICE FURNITURE	752,879.00	2,000,000.00	Waste Management
	220205		TRAINING-GENERAL			
	22020501	70511	LOCAL TRAINING	374,000.00	2,500,000.00	Waste Management
	220207		CONSULTANCY AND PROFESSIONAL SERVICES-GENERAL			
	22020703	70511	LEGAL SERVICES	0.00	1,000,000.00	Waste Management
	22020710	70511	AUDIT FEE	0.00	1,500,000.00	Waste Management
	22020709	70511	CONSULTANCY SERVICES/FEES	552,962,279.00	1,000,000,000.00	Waste Management
	220210		MISCELLANEOUS EXPENSES- GENERAL			
	22021029	70511	OTHER EXPENSES	629,883.00	161,000,000.00	Waste Management
			TOTAL OVERHEAD COST	555,851,766.00	1,190,000,000.00	
	TOTAL		RECURRENT COST FOR CODE 0535015001001	555,851,766.00	1,190,000,000.00	

DETAILS OF CAPITAL EXPENDITURE

	Agency Code 0535015001001	Function Code	Agency Name:Oyo State Solid Waste Management Authority	Actual 2021	Budget 2021	Function
NOTE NO.95Cii	Economic Code					
	23		CAPITAL EXPENDITURE			
	230101		PURCHASE OF FIXED ASSETS - GENERAL			
	23010105	70511	PURCHASE OF VEHICLE	0.00	45,000,000.00	Waste Management
	23010146	70511	PURCHASE OF OTHER EQUIPMENT	339,995.60	15,000,000.00	Waste Management
	230501	70511	ACQUISITION OF NON TANGIBLE ASSETS			
	23050112	70511	COUNTERPART FUNDING	0.00	20,000,000.00	Waste Management
	23050114	70511	FABRICATION OF REPAIRS OF SKIP BINS	0.00	15,000,000.00	Waste Management
	23050115	70511	PROCUREMENT OF WASTE MANAGEMENT EQUIPMENT	0.00	4,000,000.00	Waste Management
	23050116	70511	PURCHASE OF TYRES & WORKSHOP CONSUMABLES	0.00	30,000,000.00	Waste Management
	23050117	70511	REPAIR & REFURBISHMENT OF HEAVY EQUIPMENT	0.00	45,000,000.00	Waste Management
	23050118	70511	RENOVATION OF OFFICE & PROCUREMENT OF FURNITURE	930,050.00	9,000,000.00	Waste Management
	23050119	70511	UPGRADING & MAINTENANCE OF EXISTING DUMP SITES	0.00	60,000,000.00	Waste Management
	23050120	70511	PROCUREMENT OF PUBLIC ENLIGHTMENT EQUIPMENT	0.00	3,000,000.00	Waste Management
	23050121	70511	FIRST AIDS TREATMENT FACILITIES	0.00	2,000,000.00	Waste Management
	23050122	70511	FIRE EXTINGUISHER FOR COMPACTORS	0.00	2,000,000.00	Waste Management

TOTAL			1,270,045.60	250,000,000.	00	

	Agency Code: 025200100100	Function Code	Agency Name : Oyo State Rural Water Supply and Sanitation Agency	Actual 2021	Budget 2021	Function
NOTE NO.96	Economic Code					
	2202		OVERHEAD COST			
	220201		TRAVEL & TRANSPORT-GENERAL			
	22020102	70631	LOCAL TRAVEL & TRANSPORT: OTHERS	1,465,000.00	1,500,000.00	Water Supply
	220203		MATERIALS & SUPPLIES-GENERAL			
	22020301	70631	OFFICE STATIONERIES/COMPUTER CONSUMABLES	465,552.00	500,000.00	Water Supply
				0.00		
	22020312	70631	SUPPLIES OF CHEMICALS		300,000.00	Water Supply
	220204		MAINTENANCE SERVICES-GENERAL			
	22020401	70631	MAINTENANCE OF MOTOR VEHICLE/TRANSPORT EQUIPMENT	160,580.00	500,000.00	Water Supply
	22020403	70631	MAINTENANCE OF OFFICE BUILDING/ RESIDENTIAL QUARTERS	179,310.00	3,000,000.00	Water Supply
	22020405	70631	OTHER MAINTENANCE SERVICES	0.00	4,000,000.00	Water Supply
	22020605	70631	CLEANING/ FUNMIGATION	198,500.00	200,000.00	Water Supply
	TOTAL		TOTAL OVERHEAD COST	2,468,942.00	10,000,000.00	
			RECURRENT COST FOR CODE 025200100100	2,468,942.00	10,000,000.00	

#### NOTES TO THE GENERAL PURPOSE FINANCIAL STATEMENTS FOR THE YEAR ENDED 31ST DECEMBER, 2021 - CONTD. DETAILS OF CAPITAL EXPENDITURE

	Agency Code: 025200100100	Function Code	Agency Name : Oyo State Rural Water Supply and Sanitation Agency	Actual 2021	Budget 2021	Function
NOTE NO.96B	Economic Code					
	23		CAPITAL EXPENDITURE			
	230101		PURCHASE OF FIXED ASSETS- GENERAL			
	23010105	70631	PURCHASE OF MOTOR VEHICLES (ONE TOYOTA HILUX)	0.00	45,000,000.00	Water Supply
	23010112	70631	PURCHASE OF OFFICE FURNITURE & FITTINGS	1,114,298.00	5,000,000.00	Water Supply
	23010113	70631	PURCHASE OF COMPUTERS	174,150.00	5,000,000.00	Water Supply
	23010114	70631	PURCHASE OF COMPUTER PRINTERS	178,770.00	500,000.00	Water Supply
	23010128	70631	PURCHASE OF SECURITY EQUIPMENT (PROTECTIVE MATERIALS	363,837.50	1,000,000.00	Water Supply
	23010146	70631	PURCHASE OF OTHER EQUIPMENT (ONE RIG WITH COMPRESSORS	42,417,500.00	43,000,000.00	Water Supply
	230201		CONSTRUCTION/PROVISION OF FIXED ASSETS-GENERAL			
	23020105	70631	CONSTRUCTION/PROVISION OF WATER FACILITIES (BOREHOLE REQUEST BY GOVT)	0.00	50,000,000.00	Water Supply
	23020118	70631	CONSTRUCTION/PROVISION OF INFRASTRUCTURE (VIP-TOILET IN PUBLIC PLACES)	0.00	236,500,000.00	Water Supply
	230501	70051	ACQUISITION OF NON-TANGIBLE ASSETS	0.00	0.00	much Suppry
	23050109	70631	SPECIAL PROJECT/ASSIGNMENT	4,520,000.00	27,000,000.00	Water Supply
	23050112	70631	COUNTERPART FUNDING	0.00	250,000,000.00	Water Supply

TOTAL		48,768,555.50	663,000,000.00	

	Agency Code: 051300100100	Function Code	Agency Name: Ministry of Youth and Sports	Actual 2021	Budget 2021	Function
NOTE NO.97	Economic Code					
	21		PERSONNEL COST			
	2101		SALARY			
	210101		SALARIES AND WAGES			
	21010101	70131	SALARY (MINISTRY)	43,436,260.55	44,146,241.08	General Personnel Services
	21010101	70131	SALARY (SSFC)	338,750,000.00	180,000,000.00	General Personnel Services
	21010101	70131	SALARY (CFC)	125,500,000.00	100,000,000.00	General Personnel Services
	Sub-Total		SUB-TOTAL	507,686,260.55	324,146,241.08	
	2202		OVERHEAD			
	220201		TRAVEL & TRANSPORT- GENERAL			
	22020102	70131	LOCAL TRAVEL AND TRANSPORT: OTHERS	5,884,091.77	6,000,000.00	General Personnel Services
	220202		UTILITIES- GENERAL			
	22020201	70131	ELECTRICITY CHARGES	0.00	250,000.00	General Personnel Services
	22020203	70131	INTERNET ACCESS CHARGES	0.00	500,000.00	General Personnel Services
	220203		MATERIALS & SUPPLIES- GENERAL			
	22020301	70131	OFFICE STATIONERIES/COMPUTER CONSUMABLES	1,171,660.75	2,000,000.00	General Personnel Services
	22020303		MAGAZINE & PERIODICAL	0.00	300,000.00	General Personnel

					Services
		PRINTING OF NON - SECURITY	0.00	1,000,000.00	General Personnel
22020305		DOCUMENTS			Services
220204		MAINTENANCE SERVICES- GENERAL			
22020401	70131	MAINTENANCE OF MOTOR VEHICLE/ TRANSPORT EQIUPMENT	273,517.50	1,000,000.00	General Personnel Services
22020402		MAINTENANCE OF OFFICE FURNITURE	0.00	1,000,000.00	General Personnel Services
22020403	70131	MAINTENANCE OF OFFICE BUILDING/ RESIDENTAL QUARTERS	1,150,417.00	2,000,000.00	General Personnel Services
22020404		MAINTENANCE OF OFFICE/IT EQUIPMENT	233,519.56	1,000,000.00	General Personnel Services
220205		TRAINING- GENERAL			
22020501	70131	LOCAL TRAINING	195,000.00	3,000,000.00	General Personnel Services
22020502	70131	INTERNATIONAL TRAINING	0.00	15,000,000.00	General Personnel Services
220207		CONSULTING & PROFESSIONAL SERVICES-GENERAL			
22020709	70131	CONSULTANCY SERVICES / FEES	0.00	1,000,000.00	General Personnel Services
22020803	70131	PLANT / GENERATOR FUEL COST		750,000.00	General Personnel Services
220210	70131	MISCELLANEOUS EXPENSES GENERAL			
22021003	70131	PUBLICITY AND ADVERTISEMENTS	100,000.00	1,000,000.00	General Personnel Services
22021004	70131	MEDICAL EXPENSES - LOCAL	0.00	200,000.00	General Personnel Services
22021007	70131	WELFARE PACKAGES		5,000,000.00	General Personnel Services
22021009	70131	SPORTING ACTIVITIES		15,000,000.00	General Personnel Services

22021021	70131	SPECIAL DAYS/ CELEBRATIONS	10,000,000.00	15,000,000.00	General Personnel Services
					General Personnel
22021029	70131	OTHER EXPENSES	1,049,574.50	7,000,000.00	Services
		TOTAL OVERHEAD COST	20,057,781.08	78,000,000.00	
51300100200		SSFC	0.00	120,000,000.00	
		CFC	0.00	80,000,000.00	
		<b>RECURRENT COST (GLOBAL)</b>			
TOTAL		MIN+SSC+CFC	527,744,041.63	602,146,241.08	

NOTES TO THE GENERAL PURPOSE FINANCIAL STATEMENTS FOR THE YEAR ENDED 31ST DECEMBER, 2021 - CONTD DETAIL OF CAPITAL EXPENDDITURE

	Agency Code: 051300100100	Function Code	Agency Name: Ministry of Youth and Sports	Actual 2021	Budget 2021	Function
NOTE NO.97B	Economic Code					
	23		CAPITAL EXPENDITURE			
	230101		PURCHASE OF FIXED ASSETS- GENERAL			
	23010105		PURCHASE OF MOTOR VEHICLES	0.00	20,000,000.00	General Personnel Services
	23010126	70131	PURCHASE OF SPORTING/GAMING EQUIPMEMT		2,000,000.00	General Personnel Services
	23010146	70131	PURCHASE OF OTHER EQUIPMENT	917,172.50	1,000,000.00	General Personnel Services
	230201		CONSTRUCTION/ PROVISION OF FIXED ASSETS- GENERAL			
	23020112	70131	CONSTRUCTION/ PROVISION OF SPORTING FACILITIES		90,000,000.00	General Personnel Services
	23020118	70131	CONSTRUCTION/PROVISION OF INFRASTRUCTURE	2,016,223,989.88	2,120,000,000.00	General Personnel Services

		<b>REHABILITATION/ REPAIRS OF</b>	0.00	0.00	
230301		FIXED ASSETS- GENERAL			
		<b>REHABILITATION/ REPAIRS -</b>	0.00	0.00	
23030111		SPORTING FACILITIES			
		<b>ACQUISITION OF NON- TANGIBLE</b>			
230501		ASSETS			
			2,217,622.50	7,000,000.00	General Personnel
23050109	70131	SPECIAL PROJECT & ASSGINMENTS			Services
TOTAL			2,019,358,784.88	2,240,000,000.00	
	-	•	· · ·		

	Agency Code: 051305100100	Function Code	Agency Name: Agency for Youth Development	Actual 2021	Budget 2021	Function
NOTE NO.98	Economic Code					
	21		PERSONNEL COST			
	2101		SALARY			
	210101		SALARIES AND WAGES			
						General Personnel
	21010101	70131	SALARY	42,328,634.76	41,283,917.10	Services
	Sub-Total			42,328,634.76	41,283,917.10	
	2202		OVERHEAD COST			
	220201		TRAVEL & TRANSPORT –GENERAL			
			LOCAL TRAVEL& TRANSPORT:			General Personnel
	22020102	70131	OTHERS	2,217,627.74	3,300,000.00	Services
	220203		MATERIALS & SUPPLIES –GENERAL			
			OFFICE STATIONERIES / COMPUTER			General Personnel
	22020301	70131	CONSUMABLES	1,282,901.45	1,500,000.00	Services
			PRINTING OF NON SECURITY			General Personnel
	22020305	70131	DOCUMENTS	487,587.50	500,000.00	Services

		MAINTENANCE SERVICES –			
220204		GENERAL			
		MAINTENANCE OF MOTOR			General Personnel
22020401	70131	VEHICLE/TRANSPORT EQUIPMENT	979,185.88	1,000,000.00	Services
		MAINTENANCE OF OFFICE FURNITURE			General Personnel
22020402	70131		552,650.00	600,000.00	Services
		MAINTENANCE OF OFFICE			General Personnel
22020403	70131	BUILDING/RESIDENTIAL QUARTERS	316,062.45	600,000.00	Services
220205		TRAINING – GENERAL	, i i i i i i i i i i i i i i i i i i i		
		LOCAL TRAINING			General Personnel
22020501	70131		3,386,540.00	3,400,000.00	Services
		INTERNATIONAL TRAINING			General Personnel
22020502	70131		0.00	4,000,000.00	Services
220206		<b>OTHER SERVICES – GENERAL</b>			
		OFFICE RENT			General Personnel
22020602	70131		300,000.00	300,000.00	Services
		MISCELLANEOUS EXPENSES-			
 220210		GENERAL			
		WELFARE PACKAGES			General Personnel
 22021007			4,000,000.00	4,000,000.00	Services
22021020	70101	PUBLIC ENLIGHTENMENT	0.00	1 000 000 00	General Personnel
 22021030	70131	PROGRAMME	0.00	1,000,000.00	Services
22021022	70121	FAIR, FESTIVAL, EXPO & SUMMIT.	0.00	2 200 000 00	General Personnel
 22021032	70131		0.00	2,300,000.00	Services
22021033	70131	CONTINGENCIES-OTHER RECURRENT COSTS	1,433,420.60	1,500,000.00	General Personnel
 22021055	/0151	TOTAL OVERHEAD COST			Services
			14,955,975.62	24,000,000.00	
TOTAT		RECURRENT COST FOR CODE:	<b>57 39</b> / (10 29	(5 202 017 10	
 TOTAL	1	051305100100	57,284,610.38	65,283,917.10	

### NOTES TO THE GENERAL PURPOSE FINANCIAL STATEMENTS FOR THE YEAR ENDED 31ST DECEMBER, 2021 - CONTD DETAILS OF CAPITAL EXPENDITURE

	Agency Code: 051305100100	Function Code	Agency Name: Agency for Youth Development	Actual 2021	Budget 2021	Function
NOTE NO.98B	Economic Code					
	23		CAPITAL EXPENDITURE			
	230101		PURCHASE OF FIXED ASSESTS- GENERAL			
	23010112	70131	PURCHASE OF OFFICE FURNITURE AND FITTINGS	3,484,004.70	4,000,000.00	General Personnel Services
	23010146	70131	PURCHASE OF OTHER EQUIPMENTS	1,269,037.50	4,000,000.00	General Personnel Services
	230301		REHABILITATION / REPAIRS OF FIXED ASSETS- GENERAL			
	23030101	70131	REHABILITATION / REPAIRS OF RESIDENTIAL BUILDING	0.00	10,000,000.00	General Personnel Services
	23030121	70131	REHABILITATION / REPAIRS OF OFFICE BUILDINGS	1,829,494.60	6,000,000.00	General Personnel Services
	230501		ACQUISITION OF NON TANGIBLE ASSETS			
	23050111	70131	CONSTITUENCY PROJECTS/EMPOWERMENT PROGRAMME	13,233,667.72	90,000,000.00	General Personnel Services
	TOTAL			19,816,204.52	114,000,000.00	

	Agency Code: 053905100100	Function Code	Agency Name: Oyo State Sports Council	Actual 2021	Budget 2021	Function
NOTE NO.99	Economic Code					
	21		PERSONNEL COST			

210		SALARY			
210101		SALARIES & WAGES			
					Recreational and
21010101	70811	SALARY	291,423,090.31	334,475,939.77	Sporting Services
SUB-TOTAL			291,423,090.31	334,475,939.77	
2202		OVERHEAD COST			
220201		TRAVEL & TRANSPORT - GENERAL			
		LOCAL TRAVEL & TRANSPORT :			Recreational and
22020102	70811	OTHERS	3,765,047.05	3,000,000.00	Sporting Services
220202		UTILITIES-GENERAL			
					Recreational and
 22020201	70811	ELECTRICITY CHARGES	0.00	200,000.00	Sporting Services
220203		MATERIALS & SUPPLIES - GENERAL			
		<b>OFFICE STATIONERIES / COMPUTER</b>			Recreational and
22020301	70811	CONSUMABLES	200,000.00	200,000.00	Sporting Services
		MAINTENANCE SERVICES -			
 220204		GENERAL			
	-	MAINTENANCE OF	0.00		Recreational and
 22020401	70811	VEHICLE/TRANSPORT EQUIPMENT	0.00	600,000.00	Sporting Services
22020402	70011	MAINTENANCE OF OFFICE	0.00	200,000,00	Recreational and
 22020402	70811	FURNITURE MAINTENANCE OF OFFICE	0.00	200,000.00	Sporting Services Recreational and
22020403	70811	FURNITURE/RESIDENTIAL QTRS	0.00	600,000.00	Sporting Services
22020403	/0011	FURNITURE/RESIDENTIAL QIRS	0.00	000,000.00	Recreational and
22020406	70811	OTHER MAINTENANCE SERVICES	0.00	200,000.00	Sporting Services
 22020100	70011	CONSULTING & PROFESSIONAL	0.00	200,000.00	sporting services
220207		SERVICES - GENERAL			
					Recreational and
22020709	70811	CONSULTANCY SERVICES/FEES	0.00	2,000,000.00	Sporting Services
220205		TRAINING - GENERAL			
					Recreational and
22020501	70811	LOCAL TRAINING	510,000.00	1,000,000.00	Sporting Services
220210		MISCELLANEOUS EXPENSES			

TOTAL		053905100100			
	369469258	<b>RECURRENT COST FOR CODE:</b>	318,057,392.36	376,475,939.77	
		TOTAL OVERHEAD COST	26,634,302.05	42,000,000.00	
22021032	70811	FAIR FESTIVAL EXPO & SUMMIT	0.00	50,000.00	Sporting Services
					Recreational and
22021030	70811	PROGRAMME	0.00	200,000.00	Sporting Services
		PUBLIC ENLIGHTENMENT			Recreational and
22021029	70811	OTHER EXPENSES	1,850,255.00	2,000,000.00	Sporting Services
22021028	70811	FEES/REGISTRATION ETC	0.00	200,000.00	Sporting Services Recreational and
22021029	70911	SPORTS ACADEMY/SIGN-ON	0.00	200,000,00	Recreational and
22021021	70811	SPECIAL DAYS/CELEBRATIONS	0.00	200,000.00	Sporting Services
00001001	70011		0.00	200,000,00	Recreational and
22021009	70811	SPORTING ACTIVITIES	20,309,000.00	30,000,000.00	Sporting Services
					Recreational and
22021007	70811	WELFARE PACKAGES	0.00	200,000.00	Sporting Services
					Recreational and
22021006	70811	POSTAGE & COURIER SERVICES	0.00	100,000.00	Sporting Services
22021004	70011	MEDICAL LAI LINELS - LOCAL	0.00	200,000.00	Recreational and
22021004	70811	MEDICAL EXPENSES - LOCAL	0.00	200,000.00	Recreational and Sporting Services
22021003	70811	PUBLICITY & ADVERTISEMENT	0.00	50,000.00	Sporting Services
				<b>7</b> 0,000,00	Recreational and
22021002	70811	ALLOWANCE	0.00	800,000.00	Sporting Services
		HONORARIUM & SITTING			Recreational and
		GENERAL			

#### NOTES TO THE GENERAL PURPOSE FINANCIAL STATEMENTS FOR THE YEAR ENDED 31ST DECEMBER, 2021 - CONTD DETAILS OF CAPITAL EXPENDITURE

Agency Code:	Function				
053905100100	Code	Agency Name: Oyo State Sports Council	Actual 2021	Budget 2021	Function

NOTE NO.99B	Economic Code					
	23		CAPITAL EXPENDITURE			
	230101		PURCHASE OF FIXED ASSETS- GENERAL			
	23010104	70811	PURCHASE OF UPS/INVERTERS	200,725.00	500,000.00	Recreational and Sporting Services
	23010105	70811	PURCHASE OF MOTOR VEHICLES	0.00	10,000,000.00	Recreational and Sporting Services
	23010126	70811	PURCHASE OF SPORTING/GAMING EQUIPMENT	0.00	500,000.00	Recreational and Sporting Services
	23010149	70811	PURCHASE OF GEOLOGICAL/GEOPHYSICAL EQUIPMENT	0.00	100,000.00	Recreational and Sporting Services
	23010149	70811	PURCHASE OF FIELD MAINTENANCE EQUIPMENT i.e TRACTOR MOWER e.t.c.	0.00	1,000,000.00	Recreational and Sporting Services
	230201		CONSTRUCTION /PROVISION OF FIXED ASSETS GENERAL			
	23020105	70811	CONSTRUCTION/PROVISION OF WATER FACILITIES	0.00	200,000.00	Recreational and Sporting Services
	23020112	70811	CONSTRUCTION/PROVISION OF SPORTING FACILITIES	0.00	13,000,000.00	Recreational and Sporting Services
	230301		REHABILITATION /REPAIRS OF FIXED ASSETS-GENERAL			
	23030104	70811	REHABILITATION /REPAIRS - WATER FACILITIES	0.00	500,000.00	Recreational and Sporting Services
	23030121	70811	REHABILITATION /REPAIRS OF FIXED ASSETS-GENERAL	0.00	1,000,000.00	Recreational and Sporting Services
	230501	70811	ACQUISITION OF NON TANGIBLE ASSETS			
	23050109	70811	SPECIAL PROJECTS & ASSIGNMENTS	0.00	3,000,000.00	Recreational and Sporting Services
	23050111		CONSTITUENCY PROJECTS/EMPOWERNMENT	0.00	200,000.00	Recreational and Sporting Services

		PROGRAMME			
	TOTAL		200,725.00	30,000,000.00	

ANALYSIS OF THE YEAR 2021 EXPENDITU	IRE ACCORDING TO NCOA ECONOMIC CODE

	RECURRENT EXPENDITURES		
21000000	PERSONNEL COST		
21010101	SALARY	40,423,203,856.74	45,019,085,653.89
	CONSOLIDATED REVENUE FUND CHARGE-		
21010103	SALARIES	88,007,424.15	90,000,000.00
21010104	CONTINGENCIES- SALARIES	17,131,735,035.23	20,557,735,190.48
21020202	CONTRIBUTORY PENSION	0.00	1,225,000,000.00
22010101	GRATUITY	2,726,930,253.78	3,060,000,000.00
22010102	PENSION	12,373,517,505.39	13,450,000,000.00
22020000	OVERHEAD COST		
22020100	TRAVEL & TRANSPORT - GENERAL		
22020101	LOCAL TRAVEL & TRANSPORT: TRAINING	21,079,953.10	58,700,700.00
22020102	LOCAL TRAVEL & TRANSPORT: OTHERS	2,112,994,618.12	3,409,328,305.00
	INTERNATIONAL TRAVEL & TRANSPORT:		
22020103	TRAINING	1,840,000.00	4,500,000.00
	INTERNATIONAL TRAVEL & TRANSPORT:		
22020104	OTHERS	0.00	24,000,000.00
22020200	UTILITIES - GENERAL		
22020201	ELECTRICITY CHARGES	203,992,595.81	214,857,500.00
22020202	TELEPHONE CHARGES	1,466,125.00	14,069,000.00
22020203	INTERNET ACCESS CHARGES	6,437,650.00	21,025,000.00
22020300	MATERIALS & SUPPLIES - GENERAL		
22020301	OFFICE STATIONERIES / COMPUTER	94,683,919.11	148,677,500.00

	CONSUMABLES		
22020302	BOOKS	854,265.00	13,320,000.00
22020303	NEWSPAPERS	1,933,349.00	6,410,000.00
22020304	MAGAZINES & PERIODICALS	709,475.08	28,120,000.00
22020305	PRINTING OF NON SECURITY DOCUMENTS	150,312,999.38	255,200,000.00
22020306	PRINTING OF SECURITY DOCUMENTS	309,929,809.90	341,100,000.00
22020307	DRUGS/LABORATORY/MEDICAL SUPPLIES	0.00	2,195,000.00
22020309	UNIFORMS & OTHER CLOTHING	63,304,496.21	142,200,000.00
22020310	TEACHING AIDS / INSTRUCTION MATERIALS	9,172,000.00	20,600,000.00
22020312	SUPPLIES OF CHEMICALS	0.00	300,000.00
22020400	MAINTENANCE SERVICES - GENERAL		
	MAINTENANCE OF MOTOR VEHICLE /		
22020401	TRANSPORT EQUIPMENT	369,429,699.02	466,636,476.00
22020402	MAINTENANCE OF OFFICE FURNITURE	14,861,144.50	70,437,500.00
	MAINTENANCE OF OFFICE BUILDING /		
22020403	RESIDENTIAL QUARTERS	59,343,888.58	234,750,000.00
22020404	MAINTENANCE OF OFFICE / IT EQUIPMENTS	18,237,219.84	43,711,250.00
22020405	MAINTENANCE OF PLANTS/GENERATORS	17,111,719.60	53,130,175.00
22020406	OTHER MAINTENANCE SERVICES	71,364,799.00	882,496,158.00
22020418	MAINTENANCE OF PUBLIC SCHOOLS	378,423,674.88	1,265,000,000.00
22020500	TRAINING - GENERAL		
22020501	LOCAL TRAINING	513,175,650.28	903,091,400.00
22020502	INTERNATIONAL TRAINING	439,870,455.00	628,000,000.00
22020600	OTHER SERVICES - GENERAL		
22020601	SECURITY SERVICES	965,775,377.50	1,019,165,000.00
22020602	OFFICE RENT	652,600.00	2,000,000.00
22020603	RESIDENTIAL RENT	89,225.00	200,000.00
22020605	<b>CLEANING &amp; FUMIGATION SERVICES</b>	6,084,435.75	28,500,000.00
22020700	CONSULTING & PROFESSIONAL SERVICES -		

	GENERAL		
22020701	FINANCIAL CONSULTING	0.00	5,350,000.00
22020702	INFORMATION TECHNOLOGY CONSULTING	659,375.00	17,670,000.00
22020703	LEGAL SERVICES	220,470,350.00	281,600,000.00
22020709	CONSULTANCY SERVICES/FEES	6,263,465,761.41	10,964,600,000.00
22020710	EXTERNAL AUDIT FEES	1,000,000.00	30,550,000.00
22020711	PROFESSIONAL FEES	1,110,000.00	4,000,000.00
22020800	FUEL & LUBRICANTS - GENERAL		
22020801	MOTOR VEHICLE FUEL COST	764,000.00	13,450,000.00
22020802	OTHER TRANSPORT EQUIPMENT FUEL COST	4,207,425.00	12,950,000.00
22020803	PLANT / GENERATOR FUEL COST	7,472,375.00	26,050,000.00
22021000	MISCELLANEOUS EXPENSES GENERAL		
22021002	REFRESHMENT & MEALS	102,201,250.00	178,650,000.00
22021003	PUBLICITY & ADVERTISEMENTS	99,871,076.25	155,601,000.00
22021004	MEDICAL EXPENSES-LOCAL	13,901,888.99	25,150,000.00
22021006	HONORARIUM & SITTING ALLOWANCE	264,950.00	5,800,000.00
22021007	PUBLICITY & ADVERTISEMENTS	395,337,014.51	1,426,775,000.00
22021008	SUBSCRIPTION TO PROFESSIONAL BODIES	7,054,875.00	42,550,000.00
22021009	SPORTING ACTIVITIES	20,309,000.00	47,800,000.00
22021010	DIRECT TEACHING & LABORATORY COST	647,000.00	800,000.00
22021011	RECRUITMENT AND APPOINTMENT (SERVICE WIDE)	1,116,800.00	31,000,000.00
22021012	DISCIPLINE AND APPOINTMENT (SERVICE WIDE)	0.00	250,000.00
22021013	PROMOTION (SERVICE WIDE)	7,030,036.25	6,700,000.00
22021019	MEDICAL EXPENSES-INTERNATIONAL	0.00	2,000,000.00
22021021	SPECIAL DAYS/CELEBRATIONS	126,338,532.50	159,850,000.00
22021022	PLANNING, MONITORING AND EVALUATION	70,322,730.00	129,075,000.00
22021023	RESEARCH AND DOCUMENTATION	5,319,010.00	18,045,000.00

	TOTAL	119,130,343,715.60	143,202,681,564.37
22020604	SECURITY VOTE (INCLUDING OPERATIONS)	12,682,470,000.00	13,500,000,000.00
22040110	CURRENT	55,766,950.00	106,040,000.00
	BOARDS/INSTITUTIONS/CORPORATIONS -		
	GRANTS TO		
22060102	TERM BORROWINGS	15,905,400,774.36	15,610,000,000.00
	FOREIGN INTEREST / DISCOUNT - SHORT		
22030106	MOTOR VEHICLE ADVANCE	0.00	250,000,000.00
22021033	CONTINGENCIES- OTHER RECURRENT COSTS	234,518,995.60	424,105,375.00
22021032	FAIR, FESTIVAL, EXPO & SUMMIT	35,180,000.00	135,070,000.00
22021031	CONDUCT OF SURVEY	1,649,000.00	5,000,000.00
22021030	PUBLIC ENLIGHTENMENT PROGRAMME	55,185,984.00	152,190,000.00
22021029	OTHER EXPENSES	3,946,702,023.78	5,402,868,381.00
22021028	FEES/REGISTRATION E.T.C	0.00	200,000.00
	SPORTS ACADEMY/SIGN-ON		
22021027	DISASTER MANAGEMENT	2,242,900.00	7,150,000.00
22021026	EXAMINATION EXPENSES	141,209,534.00	169,900,000.00
22021025	EDUCATIONAL BODIES	0.00	350,000.00
	ACCREDITATION & SUBSCRIPTION TO		
22021024	PILGRIMAGE AND RELIGIOUS FESTIVALS	144,628,884.00	150,000,000.00

#### CAPITAL EXPENDITURES

23010100	PURCHASE OF FIXED ASSET - GENERAL		
23010101	PURCHASE / ACQUISITION OF LAND	382,700.00	310,000,000.00
23010104	PURCHASE OF MOTOR CYCLE	200,725.00	14,320,000.00
23010105	PURCHASE OF MOTOR VEHICLES	1,910,727,944.56	4,239,322,340.95
23010106	PURCHASE OF VANS	0.00	28,200,000.00
23010107	PURCHASE OF TRUCKS	29,169,500.00	211,500,000.00
23010108	PURCHASE OF BUSES	1,919,756,250.00	9,499,527,659.05
23010112	PURCHASE OF FURNITURE & FITTINGS	43,743,585.88	357,700,000.00

23010113	PURCHASE OF COMPUTERS	200,698,767.43	287,400,000.00
23010114	PURCHASE OF COMPUTERS PRINTERS	1,450,490.00	28,600,000.00
23010115	PURCHASE OF PHOTOCOPY MACHINE	0.00	11,500,000.00
23010118	PURCHASE OF SCANNERS	199,950.00	1,550,000.00
23010119	PURCHASE OF GENERATING SET	7,424,539.80	93,000,000.00
23010121	PURCHASE OF RESIDENTIAL FURNITURE	0.00	4,000,000.00
23010122	PURCHASE OF HEALTH/MEDICAL EQUIPMENT	155,449,732.90	262,500,000.00
23010123	PURCHASE OF FIRE FIGHTING EQUIPMENT	98,629,825.76	319,650,000.00
	PURCHASE OF TEACHING / LEARNING AID		
23010124	EQUIPMENT	169,950,567.00	301,800,000.00
23010125	PURCHASE OF LIBRARY BOOKS AND EQUIPMENT	AND 192,747.50	
	PURCHASE OF SPORTING / GAMING		
23010126	EQUIPMENT	0.00	4,200,000.00
23010127	PURCHASE OF AGRICULTURAL EQUIPMENT	0.00	60,650,000.00
23010128	PURCHASE OF SECURITY EQUIPMENTS	149,447,291.98	286,600,000.00
23010129	PURCHASE OF INDUSTRIAL EQUIPMENT	0.00	124,000,000.00
23010133	PURCHASSE OF SUREVEYING EQUIPMENT	1,205,000.00	7,000,000.00
23010140	PURCHASE OF UPS/INVERTERS	0.00	8,000,000.00
23010141	PURCHASE OF COMPUTERS STORAGE	0.00	15,350,000.00
23010142	PURCHASE OF NETWORKING DEVICES	29,996,167.00	83,800,000.00
23010143	PURCHASE OF CAMERAS	0.00	100,100,000.00
	PURCHASE OF ELECTRONICS/ELECTRICAL		
23010144	EQUIPMENT	64,795,359.21	324,100,000.00
23010145	PURCHASE OF PROJECTORS	0.00	12,800,000.00
23010146	PURCHASE OF OTHER EQUIPMENT	104,380,079.90	1,439,200,000.00
23010148	PURCHASE OF BOOKS	51,653,992.61	210,000,000.00
23010149	PURCHASE OF GEOLOGICAL/GEOPHYSICAL EQUIPMENT	0.00	35,100,000.00

23020100	CONSTRUCTION / PROVISION OF FIXED ASSET - GENERAL		
	CONSTRUCTION / PROVISION OF OFFICE		
23020101	BUILDINGS	37,455,974.86	776,000,000.00
	CONTRUCTION/PROVISION OF RESIDENTIAL		
23020102	BUILDINGS	0.00	3,000,000.00
	CONSTRUCTION / PROVISION OF		
23020103	RESIDENTIAL BUILDINGS	24,758,985.75	185,300,000.00
23020104	CONSTRUCTION/PROVISION OF HOUSING	0.00	10,000,000.00
	CONSTRUCTION/PROVISION OF WATER		
23020105	FACILITIES	0.00	65,216,227.50
	CONSTRUCTION/PROVISION OF		
23020106	HOSPITALS/HEALTH CENTRES	0.00	50,000,000.00
	CONSTRUCTION/PROVISION OF PUBLIC		
23020107	SCHOOLS	23,282,641.16	443,000,000.00
	CONSTRUCTION/PROVISION OF FIRE		
23020110	FIGHTING EQUIPMENT	0.00	500,000.00
23020111	CONSTRUCTION/PROVISION OF LIBRARIES	0.00	115,100,000.00
	CONSTRUCTION/ PROVISION OF SPORTING		
23020112	FACILITIES	0.00	103,000,000.00
	CONSTRUCTION/PROVISION OF		
23020113	AGRICULTURE FACILITIES	28,087,857.47	124,833,772.50
23020114	CONSTRUCTION/PROVISION OF ROADS	34,884,819,593.83	75,418,825,000.00
23020115	CONSTRUCTION/PROVISION OF RAIL-WAYS	0.00	200,000.00
	CONSTRUCTION / PROVISION OF		
23020118	INFRASTRUCTURE	4,665,483,866.03	12,290,500,000.00
	CONSTRUCTION OF BOUNDARY PILLARS		
23020122	RIGHT OF WAYS	0.00	5,000,000.00
23020124	CONSTRUCTION OF MARKETS / PARKS	0.00	5,500,000.00
23020127	CONSTRUCTION OF ICT INFRASTRUCTURES	0.00	1,646,000,000.00
	CONSTRUCTION/PROVISION OF ROAD SIGNS		
23020128	& FURNITURE	0.00	27,225,000.00

23030100	REHABILITATION / REPAIRS OF FIXED ASSET - GENERAL		
	REHABILITATION / REPAIRS OF RESIDENTIAL		
23030101	BUILDING	22,142,276.26	1,075,000,000.00
23030102	REHABILITATION / REPAIRS - ELECTRICITY	0.00	36,500,000.00
23030103	REHABILITATION/REPAIRS-HOUSING	0.00	15,000,000.00
	REHABILITATION/REPAIR OF WATER		
23030104	FACILITIES	0.00	3,800,000.00
	REAHBILITATION/REPAIR: HOSPITALS /		
23030105	HEALTH CENTRES	53,081,027.08	373,000,000.00
	REHABILITATION / REPAIRS - PUBLIC		
23030106	SCHOOLS	138,140,669.47	710,000,000.00
23030107	<b>REHABILITATION / REPAIRS - LABORATORY</b>	0.00	3,500,000.00
23030110	REHABILITATION / REPAIRS - LIBRARIES	0.00	11,050,000.00
	REHABILITATION / REPAIRS - AGRICULTURAL		
23030112	FACILITIES	0.00	6,000,000.00
23030113	REHABILITATION/REPAIRS - ROADS	347,529,497.98	2,462,000,000.00
23010116		0.00	2,000,000.00
	REHABILITATION/REPAIRS - RECREATIONAL		
23030118	FACILITIES	180,815.00	52,200,000.00
	REHABILITATION / REPAIRS OF OFFICE		
23030121	BUILDINGS	450,590,019.97	1,192,350,000.00
23030122	REHABILITAION/REPAIR OF BOUNDARIES	5,288,000.00	6,000,000.00
23030124	REHABILITATION/REPAIRS - MARKETS/PARKS	8,048,805,458.08	9,689,500,000.00
	REHABILITATION/REPAIR OF POWER		
23030125	GENERATING SET	0.00	8,500,000.00
	REHABILITATION/REPAIRS- ICT		
23030127	INFRASTRUCTURES	166,625.00 223,250,	
	REHABILITATION/REPAIRS -ROADS SIGNS &		
23030128	FURNITURE	0.00	20,000,000.00
	PRESERVATION OF ENVIRONMENT -		
23040100	GENERAL		

23040102	EROSION AND FLOOD CONTROL	0.00	30,000,000.00
	INDUSTRIAL POLLUTION, PREVENTION &		
23040104	CONTROL	0.00	2,000,000.00
	WATER POLLUTION PREVENTION AND		
23040105	CONTROL	0.00	2,000,000.00
23040106	BEAUTIFICATION AND LANDSCAPING	1,397,465.60	27,125,000.00
	PREPARATION/EXECUTION OF MASTER &		
23040107	REGIONAL PLANS	0.00	10,000,000.00
	ACQUISITION OF NON TANGIBLE ASSET-		
23050100	GENERAL		
23050102	COMPUTER SOFTWARE ACQUISITION	3,580,943.68	105,050,000.00
23050108	PRODUCTION OF FARM SEEDLINGS	0.00	14,000,000.00
23050109	SPECIAL PROJECTS AND ASSIGNMENTS	5,106,294,370.32	33,234,008,947.11
23050110	EDUCATIONAL PROGRAMMES	8,038,420.00	603,350,000.00
	COSTITUENCY PROJECTS / EMPOWERMENT		
23050111	PROGRAMME	349,530,784.72	2,035,200,000.00
23050112	COUNTERPART FUNDING	1,198,865,309.28	9,445,929,348.52
23050114	FABRICATION OF REPAIRS OF SKIP BINS	0.00	15,000,000.00
	PROCUREMENT OF WASTE MANAGEMENT		
23050115	EQUIPMENT	0.00	4,000,000.00
	MICRO CREDIT SCHEME OR (COOPERATIVE		
23050116	WEALTH CREATION LOAN SCHEME)	0.00	2,060,000,000.00
23050117	FARM DEVELOPMENT	12,306,600.00	252,500,000.00
23050118	PROCUREMENT OF AGRICULTURAL INPUTS	930,050.00	9,000,000.00
23050119	CONTINGENCIES- CAPITAL	17,197,808.00	1,719,000,000.00
	PROCUREMENT OF PUBLIC ENLIGHTMENT		
23050120	EQUIPMENT	0.00	3,000,000.00
23050121	FIRST AIDS TREATMENT FACILITIES	0.00	2,000,000.00
23050122	FIRE EXTINGUISHER FOR COMPACTORS	0.00	2,000,000.00
23050126	GOVERNANCE INSTITUTION	0.00	20,000,000.00

23050113	LAND PREPARATION/FENCING	0.00	6,000,000.00
	TOTAL	60,367,410,276.07	175,468,283,295.63

#### ANALYSIS OF THE YEAR 2021 EXPENDITURE ACCORDING TO FUNCTIONS

Function				
Code	Function	Actual 2021	Budget 2021	
	EXECUTIVE ORGAN AND LEGISLATIVE			
70111	ORGANS	30,349,771,165.50	52,252,384,738.73	
70112	FINANCIAL AND FISCAL AFFAIRS	59,162,012,353.23	98,799,046,287.12	
70131	GENERAL PERSONNEL SERVICES	3,412,688,492.80	3,819,953,208.49	
	OVERALL PLANNING AND STATISTICAL			
70132	SERVICES	244,371,192.59	1,773,164,814.59	
70133	OTHER GENERAL SERVICES	505,906,628.78	647,756,324.56	
70321	FIRE PROTECTION SERVICES	149,567,672.25	965,000,000.00	
70004				
70331	JUSTICE & LAW COURTS	2,614,053,731.37	3,737,668,797.27	
	GENERAL ECONOMIC AND COMMERCIAL			
70411	AFFAIRS	44,028,206,440.55	90,371,871,809.13	
70421	AGRICULTURE	1 105 201 222 77	9,574,049,923.14	
70421	AGRICULTURE	1,195,381,222.77	9,574,049,923.14	
70431	COAL AND SOLID MINERAL FUEL	90,251,968.87	166,636,772.83	
70435	ELECTRICITY	65,898,081.02	483,335,646.16	
70451	ROAD TRANSPORT	191,415,812.58	824,985,939.38	

70483	R&D FUEL AND ENERGY	1,792,699,552.43	4,574,886,081.52	
70511	WASTE MANAGEMENT	557,121,811.60	1,440,000,000.00	
70611	HOUSING DEVELOPMENT	119,308,967.75	674,647,777.59	
70631	WATER SUPPLY	51,237,497.50	673,000,000.00	
70731	GENERAL HOSPITAL SERVICES	8,374,328,854.52	10,115,899,841.29	
70811	RECREATIONAL AND SPORTING SERVICES	318,258,117.36	406,275,939.77	
70821	<b>CULTURAL SERVICES</b> 206,814,630.80		384,106,786.92	
70831	BROADCASTING AND PUBLISHING SERVICES	BROADCASTING AND PUBLISHING SERVICES 81,805,539.81		
70912	PRIMARY EDUCATION	341,592,319.77	3,700,837,375.65	
70961	SUBSIDIARY SERVICES TO EDUCATION	25,411,253,798.31	32,558,647,444.20	
71041	FAMILY AND CHILDREN	233,808,139.51	479,452,842.03	
	TOTAL	179,497,753,991.67	318,670,964,860.00	

## ANALYSIS OF YEAR 2021 COVID-19 EXPENDITURE AND BUDGET BALANCES

MDA	TYPE OF EXPENDITURE	PAYMENT	COVID-19 BUDGETED AMOUNT	BALANCE
PERSONNEL				
MINISTRY OF HEALTH	PERSSONEL	439,868,750.00	0.00	-439,868,750.00

OYO STATE HOSPITALS MANAGEMENT				
BOARD	PERSSONEL	2,254,292,063.23	2,500,000,000.00	245,707,936.77
TESCOM	PERSSONEL	2,305,839,186.77	2,500,000,000.00	194,160,813.23
		5,000,000,000.00	5,000,000,000.00	0.00
OVERHEAD				
MINISTRY OF EDUCATION	OVERHEAD	373,000.00	0.00	-373,000.00
MINISTRY OF FINANCE	OVERHEAD	1,890,000.00	1,144,245,000.00	1,142,355,000.00
MINISTRY OF HEALTH	OVERHEAD	555,683,572.14		-555,683,572.14
OFFICE OF THE EXECUTIVE GOVERNOR	OVERHEAD	959,156,037.66	2,000,000,000.00	1,040,843,962.34
OYO STATE PRIMARY HEALTH BOARD	OVERHEAD	251,750,300.00	0.00	-251,750,300.00
OYSIPA	OVERHEAD	0.00	555,755,000.00	555,755,000.00
SPECIAL DUTIES	OVERHEAD	589,039.55	0.00	-589,039.55
		1,769,441,949.35	3,700,000,000.00	1,930,558,050.65
CAPITAL				
MINISTRY OF EDUCATION	CAPITAL	411,041,600.00	700,000,000.00	288,958,400.00
MINISTRY OF HEALTH	CAPITAL	231,916,333.75	663,000,000.00	431,083,666.25
MINISTRY OF WORKS AND TRANSPORT	CAPITAL	12,237,000,000.00	12,237,000,000.00	0.00
OFFICE OF THE EXECUTIVE GOVERNOR	CAPITAL	3,582,548,110.50	4,200,000,000.00	617,451,889.50
OYSADA	CAPITAL	2,000,000,000.00	2,000,000,000.00	0.00
OYO STATE PRIMARY HEALTH BOARD	CAPITAL	16,945,490.00	0.00	-16,945,490.00
OYSIPA	CAPITAL	500,000,000.00	0.00	-500,000,000.00
SPECIAL DUTIES	CAPITAL	197,470.00	0.00	-197,470.00
WATER CORPORATION	CAPITAL	100,000,000.00	200,000,000.00	100,000,000.00
		19,079,649,004.25	20,000,000,000.00	920,350,995.75
TOTAL		25,849,090,953.60	28,700,000,000.00	2,850,909,046.40

	SUMMARY	Actual 2021	Budget 2021	
	PERSONNEL WITHOUT SUBVENTION			
<u>1a</u>	TO STATUTORY BODIES	40,511,211,280.89	45,109,085,653.89	
1b	PERSONNEL - SUBVENTION TO STATUTORY BODIES	17,131,735,035.23	20,557,735,190.48	
10		57,642,946,316.12		
1	TOTAL PERSONNEL COSTS		65,666,820,844.37	
2	OVERHEAD	17,799,078,865.95	30,690,860,720.00	
3	CAPITAL	60,367,410,276.07	175,468,283,295.63	
4	CRFC	43,688,318,533.53	46,845,000,000.00	
5	GRAND TOTAL	179,497,753,991.67	318,670,964,860.00	

## DISCLOSURE NOTE ON FINANCES OF SELECTED MDAs (79,71,70 & 69)

				YEAR 2019				
			PERSONNEL		OVERHEAD		TOTAL RECURRENT	
S/N	BUDGET 2019	MINISTRY, DEPARTMENT AND AGENCIES	ACTUAL 2019	BUDGET 2019	ACTUAL 2019	BUDGET 2019	ACTUAL 2019	BUDGET 2019
1	5673190037	MINISTRY OF FINANCE	4,050,433,746.71	5,673,190,036.90	16,252,882,279.40	12,834,814,814.41	20,303,316,026.11	18,508,004,851.31
2	273990196.1	OYO STATE BOARD OF INTERNAL REVENUE	62,926,990.42	273,990,196.12	143,641,113.26	275,000,000.00	206,568,103.68	548,990,196.12
3	130206889.7	OFFICE OF THE ACCOUNTANT GENERAL	115,064,942.11	130,206,889.74	44,923,426.94	65,000,000.00	159,988,369.05	195,206,889.74
4	46589920.17	MINISTRY OF BUDGET AND ECONOMIC PLANNING	43,866,418.96	46,589,920.17	11,058,318.26	63,500,000.00	54,924,737.22	110,089,920.17
	6123977043	TOTAL	4,272,292,098.20	6,123,977,042.93	16,452,505,137.86	13,238,314,814.41	20,724,797,236.06	19,362,291,857.34

		YEAR 2020									
			PERSONNEL		OVERHEAD		TOTAL RECURRENT				
	Function	MINISTRY, DEPARTMENT AND									
S/N	Code	AGENCIES	ACTUAL 2020	BUDGET 2020	ACTUAL 2020	BUDGET 2020	ACTUAL 2020	BUDGET 2020			
1	19282431756	MINISTRY OF FINANCE	18,194,530,934.88	19,282,431,756.00	6,606,716,487.10	7,220,000,000.00	24,801,247,421.98	26,502,431,756.00			
2	101426236	OYO STATE BOARD OF INTERNAL REVENUE	102,842,091.38	101,426,236.00	111,760,486.20	130,000,000.00	214,602,577.58	231,426,236.00			
3	110225413	OFFICE OF THE ACCOUNTANT GENERAL	109,379,275.04	110,225,413.00	44,998,465.86	45,000,000.00	154,377,740.90	155,225,413.00			
4	51870951	MINISTRY OF BUDGET AND ECONOMIC PLANNING	50,223,386.86	51,870,951.00	36,559,928.50	70,400,000.00	86,783,315.36	122,270,951.00			
	19545954356	TOTAL	18,456,975,688.16	19,545,954,356.00	6,800,035,367.66	7,465,400,000.00	25,257,011,055.82	27,011,354,356.00			

		YEAR 2021									
			PERSONNEL		OVERHEAD		TOTAL RECURRENT				
	Function	MINISTRY, DEPARTMENT AND									
S/N	Code	AGENCIES	ACTUAL 2021	BUDGET 2021	ACTUAL 2021	BUDGET 2021	ACTUAL 2021	BUDGET 2021			
1	19282431756	MINISTRY OF FINANCE (NOTE NO. 79)	18,774,132,869.76	22,314,312,410.72	6,518,452,497.95	12,396,436,158.00	25,292,585,367.71	34,710,748,568.72			
2	101426236	OYO STATE BOARD OF INTERNAL REVENUE (NOTE 71)	121,912,376.02	124,163,281.00	94,692,894.40	150,000,000.00	216,605,270.42	274,163,281.00			
3	110225413	OFFICE OF THE ACCOUNTANT GENERAL (NOTE 70)	125,522,057.00	121,501,553.73	49,423,683.73	60,000,000.00	174,945,740.73	181,501,553.73			
4	51870951	MINISTRY OF BUDGET AND ECONOMIC PLANNING (NOTE 69)	75,430,984.87	90,469,131.00	61,805,611.70	190,000,000.00	137,236,596.57	280,469,131.00			
	19545954356	TOTAL	19,096,998,287.65	22,650,446,376.45	6,724,374,687.78	12,796,436,158.00	25,821,372,975.43	35,446,882,534.45			